

The School District of Osceola County

2023 - 2024

Instructional Personnel Evaluation System



The School District of Osceola County Dr. Mark Shanoff, *District Superintendent* Virginia Ramie, *District Contact Person* Department of Professional Development Director of Student Success & Instructional Improvement 407-518-2940

Updated July 1, 2023

Contributors:

Osceola County Bargaining Leadership Team Professional Development and Evaluation Subcommittee

Osceola County Education Association

- Apryle Jackson, President
- Lori Swaby, Chief Negotiator
- Anne Calandrino, Uni-serv Director
- Karen Pruitt, Vice President
- Paul Klauman
- Greg Gahris

The School District of Osceola County, Florida

- John Boyd, Director of Government and Labor Relations / Chief Negotiator
- Virginia Ramie, Director of Student Success and Instructional Improvement

Table of Contents

Part I: Evaluation System Over

Table of Contents	3
Introduction	5
Part II: Evaluation System Requirements	6
System Framework	6
Training	6
Data Inclusion and Reporting	6
Evaluation Procedures	6
Use of Results	7
Notifications	7
District Self-Monitoring	7
Classroom Observation Counts	11
Domains 1 & 4 Observation Counts:	12
Domain 1 & 4 Standards-Based Planning & Professional Responsibilities (Observational Ses	sions)12
Part IV: Evaluation Criteria	13
A. Instructional Practice	13
Instructional Status Score (Standards Based Planning, Standards-Based Instruction, Condition Learning, Professional Responsibilities)	
Deliberate Practice	17
Domains 2 & 3 Standards-Based Instruction and Conditions for Learning Observations (Form Walkthrough)	al, Focused,
Formal Observations	17
Focused Observations	18
Walkthrough Observations	19
Summative Evaluation Weightings for Instructional Practice Score	19
Status Scoring for the Instructional Practice	19
Domain Weightings	20
Frequency Configuration and Score for Instructional Status Score	20
Examples of Evidence	21
Observation Scoring and Ratings	22
Description of Evaluation Process – Category 1 Teacher	24
Description of Evaluation Process – Category 2 Teacher	25

C. Performance of Students	
Performance of Students	26
Student Growth Introduction	27
Student Growth Measurement Models	29
Summative Evaluation	
Final Score Scale	
Recommended Best Practices for Evaluation	
Marzano Element Crosswalk to Florida Educator Accomplished Practices (FEAPS)	
Appendix B – Observation Instruments for Classroom Teachers	42
Appendix C – Student Performance Measures	65
Student Performance Measures	65
Osceola Teacher Evaluation Models	104
C) AP Teachers (Assessment: Course AP Exam)	107
D) IB Teachers (Assessment: Course IB Exam)	107
Teacher Selected/Created Pre-Post, Principal Approved Pre-Post Test Details	109
Selecting a Valid and Reliable Pre-Test and Post-Test to Obtain the Student Learning Growt	h Measure109
Required Criteria for Selected Assessments	109
Other Criteria	111
Calculating the Teacher Selected/Created, Principal Approved Pre-Post Test Model	111
Test Security	113
Appendix D – Summative Evaluation Forms	116
	116
Final Evaluation for Practice HS 1 Teacher Finished	116
Final Score: 2.63 - Effective	116
Overall Evaluation Comments	117
Appendix E – Glossary of Key Instructional Employees' Evaluation System Terms	118

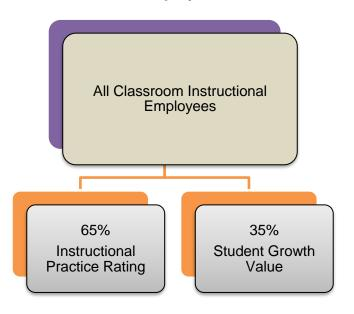
Part I: Evaluation System Overview

In Part I, the district shall describe the purpose and provide a high-level summary of the instructional personnel evaluation system.

Introduction

The School District of Osceola County's Instructional Assessment System is designed to contribute toward the achievement of goals identified in the District Plan pursuant to state statute. The system also supports district and school-level improvement plans and promotes actions that are consistent with the district's stated purpose for instructional OCEA Contract: Article XII (Appendix I).

The Marzano model was selected based on the recommendation through a collaborative effort with the Osceola County Education Association and The School District of Osceola County's as a sub-committee of the Bargaining Leadership Teams. The purpose of the redeveloped evaluation system is to increase student learning growth by improving the quality of instructional and supervisory practices. This model will provide a rigorous, transparent, and fair evaluation system that differentiates effectiveness with data based on student growth. The District affirms Marzano's expectation that all teachers can increase their expertise from year to year, producing annual gains in student growth with a powerful cumulative effect.



The School District of Osceola County, Florida Instructional Employee Evaluation Flowchart

Part II: Evaluation System Requirements

In Part II, the district shall provide assurance that its instructional personnel evaluation system meets each requirement established in section 1012.34, F.S., below by checking the respective box. School districts should be prepared to provide evidence of these assurances upon request.

System Framework

- The evaluation system framework is based on sound educational principles and contemporary research in effective educational practices.
- The observation instrument(s) to be used for classroom teachers include indicators based on each of the Florida Educator Accomplished Practices (FEAPs) adopted by the State Board of Education.
- The observation instrument(s) to be used for non-classroom instructional personnel include indicators based on each of the FEAPs, and may include specific job expectations related to student support.

Training

In the district provides training programs and has processes that ensure

- Employees subject to an evaluation system are informed of the evaluation criteria, data sources, methodologies, and procedures associated with the evaluation before the evaluation takes place; and
- Individuals with evaluation responsibilities and those who provide input toward evaluations understand the proper use of the evaluation criteria and procedures.

Data Inclusion and Reporting

- \boxtimes The district provides instructional personnel the opportunity to review their class rosters for accuracy and to correct any mistakes.
- The district school superintendent annually reports accurate class rosters for the purpose of calculating district and statewide student performance, and the evaluation results of instructional personnel.
- The district may provide opportunities for parents to provide input into performance evaluations, when the district determines such input is appropriate.

Evaluation Procedures

- The district's system ensures all instructional personnel, classroom and non-classroom, are evaluated at least once a year.
- ☑ The district's system ensures all newly hired classroom teachers are observed and evaluated at least twice in the first year of teaching in the district. Each evaluation must include indicators of student performance; instructional practice; and any other indicators of performance, if applicable.
- The district's system identifies teaching fields for which special evaluation procedures or criteria are necessary, if applicable.
- The district's evaluation procedures comply with the following statutory requirements in accordance with section 1012.34, F.S.
 - > The evaluator must be the individual responsible for supervising the employee; the evaluator may consider input from other personnel trained on the evaluation system.

- The evaluator must provide timely feedback to the employee that supports the improvement of professional skills.
- The evaluator must submit a written report to the employee no later than 10 days after the evaluation takes place.
- > The evaluator must discuss the written evaluation report with the employee.
- The employee shall have the right to initiate a written response to the evaluation and the response shall become a permanent attachment to his or her personnel file.
- The evaluator must submit a written report of the evaluation to the district school superintendent for the purpose of reviewing the employee's contract.
- The evaluator may amend an evaluation based upon assessment data from the current school year if the data becomes available within 90 days of the end of the school year.

Use of Results

- \boxtimes The district has procedures for how evaluation results will be used to inform the
 - Planning of professional development; and
 - > Development of school and district improvement plans.
- ☑ The district's system ensures instructional personnel who have been evaluated as less than effective are required to participate in specific professional development programs, pursuant to section 1012.98(10), F.S.

Notifications

- \boxtimes The district has procedures for the notification of unsatisfactory performance that comply with the requirements outlined in Section 1012.34(4), F.S.
- The district school superintendent shall annually notify the Department of Education of any instructional personnel who
 - Receive two consecutive unsatisfactory evaluation ratings; or
 - Are given written notice by the district of intent to terminate or not renew their employment, as outlined in section 1012.34(5), F.S.

District Self-Monitoring

- The district has a process for monitoring implementation of its evaluation system that enables it to determine the following:
 - Compliance with the requirements of section 1012.34, F.S., and Rule 6A-5.030, F.A.C.;
 - Evaluators' understanding of the proper use of evaluation criteria and procedures, including evaluator accuracy and inter-rater reliability;
 - > Evaluators provide necessary and timely feedback to employees being evaluated;
 - > Evaluators follow district policies and procedures in the implementation of evaluation system(s);
 - > Use of evaluation data to identify individual professional development; and,
 - > Use of evaluation data to inform school and district improvement plans.

Part III: Evaluation Procedures

In Part III, the district shall provide the following information regarding the observation and evaluation of instructional personnel. The following tables are provided for convenience and may be customized to accommodate local evaluation procedures.

1. Pursuant to section 1012.34(3)(b), F.S., all personnel must be fully informed of the criteria, data sources, methodologies, and procedures associated with the evaluation process before the evaluation takes place. In the table below, describe when and how the following instructional personnel groups are informed of the criteria, data sources, methodologies, and procedures associated with the evaluation process: classroom teachers, non-classroom teachers, newly hired classroom teachers, and teachers hired after the beginning of the school year.

Instructional Personnel Group	When Personnel are Informed	Method(s) of Informing
Classroom Teachers	Within 20 days of school or employment	Staff Development ActivitiesElectronic resources
Newly Hired Classroom Teachers	Within 20 days of employment	Staff Development ActivitiesElectronic resources
Late Hires	Within 20 days of employment	Staff Development ActivitiesElectronic resources

2. Pursuant to section 1012.34(3)(a), F.S., an observation must be conducted for each employee at least once a year, except that a classroom teacher who is newly hired by the district school board must be observed at least twice in the first year of teaching in the school district. In the table below, describe when and how many observations take place for the following instructional personnel groups: classroom teachers, newly hired classroom teachers, and teachers hired after the beginning of the school year.

Instructional Personnel Group	Number of Observations	When Observations Occur	When Observation Results are Communicated to Personnel
Classroom Teache	ers		
Category I (within first 3 years of instructional employment at SDOC)	2-8	2-4 First Semester 2-6 Third Quarter	Not to exceed 10 days after the observation visit
Category II (greater than 3 completed years of instructional employment at SDOC)	2-8	2-4 First Semester 2-6 Third Quarter	Not to exceed 10 days after the observation visit
Newly Hired Class	sroom Teachers		
Hired after the beginning of the school year (within the first semester of school)	2-8	2-4 First Semester 2-6 Third Quarter	Not to exceed 10 days after the observation visit
Hired after the beginning of the school year (after the first semester of school)	1-4	1-3 Third Quarter Up to 1 Fourth Quarter	Not to exceed 10 days after the observation visit

3. Pursuant to section 1012.34(3)(a), F.S., a performance evaluation must be conducted for each employee at least once a year, except that a classroom teacher who is newly hired by the district school board must be evaluated at least twice in the first year of teaching in the school district. In the table below, describe when and how many summative evaluations are conducted for the following instructional personnel groups: classroom teachers, non-classroom teachers, newly hired classroom teachers, and teachers hired after the beginning of the school year.

Instructional Personnel Group	Number of Evaluations	When Evaluations Occur	When Evaluation Results are Communicated to Personnel
Classroom Teachers			
Category I (within first 3 years of instructional employment at SDOC)	2	Mid-Year (December – January) and End of Year - Instructional Practice Score Finalized (April – May) - Summative Evaluation (Following Sept – Oct)	Within 10 days of the evaluation being conducted
Category II (greater than 3 completed years of instructional employment at SDOC)	1	 End of Year Instructional Practice Score Finalized (April – May) Summative Evaluation (Following Sept – Oct) 	Within 10 days of the evaluation being conducted
Newly Hired Classroo	m Teachers		
Hired after the beginning of the school year (within the first semester of school)	2	Mid-Year 45 – 90 days after employment and End of Year - Instructional Practice Score Finalized (April – May) - Summative Evaluation (Following Sept – Oct)	Within 10 days of the evaluation being conducted
Hired after the beginning of the school year (after the first semester of school)	1	 End of Year Instructional Practice Score Finalized (April – May) Summative Evaluation (Following Sept – Oct) 	Within 10 days of the evaluation being conducted

Classroom Observation Counts

The administrative staff at each school, which includes the Principal and Assistant Principal(s), will conduct observations of, and data reviews with, the teacher. Administrators will observe teachers on the following schedules.

The table below identifies the <u>maximum</u> amount of observations that can contribute towards a classroom teacher's final evaluation. The number of observations a teacher should have is dependent on the 'Category' of which they belong. The category type is defined by the instructional employees' contract type.

REQUIRED OBSERVATION	Category 1	Category 2	*Struggling
	(PP - A2)	(A3+ or PSC)	Teachers
• Formal (Announced)	2	Not Required (May be requested by the teacher)	As Determined By School Leader
 Focused (Announced or Unannounced) 	Not to exceed 4	2-4	As Determined By School Leader
• Walkthrough	Unlimited	Unlimited	Unlimited
	Feedback Only	Feedback Only	Feedback Only

If any of the 17 elements defined in Domains 2 & 3 are not observed and scored during the above maximum observations, the teacher shall request an additional Focused Observation to capture the missing instructional strategy(s) no later than the end of the third academic quarter.

- Struggling teachers are those not meeting district expectations regarding their performance (e.g., pattern of observation ratings at the "Beginning" level). Struggling teachers may:
 - be placed on an improvement plan.
 - receive a higher number of observations beyond the recommended number of observations.
- Teachers who are placed on an improvement plan may receive a higher number of observations beyond the recommended number of observations.

Domains 1 & 4 Observation Counts:

Domains Data Points	All Classroom Teachers (Category 1 & 2) Semester 1	All Classroom Teachers (Category 1 & 2) Semester 2	Struggling Teachers
• Domain 1 (Weight = 20%)	A minimum of 1 score for each element	Only if current scores are rated lower than Applying	As needed
• Domain 4 (Weight = 20%)	A minimum of 1 score for each element	Only if current scores are rated lower than Applying	As needed

Domain 1 & 4 Standards-Based Planning & Professional Responsibilities (Observational Sessions)

During observational sessions in Domains 1 and 4, all instructional employees will be scored on all elements in each of these domains twice per year (a minimum of one observation during first semester). If the employee earns a rating of Applying or Innovating during the first semester, a second rating capture shall not be required. During the observation session:

- The classroom teacher may provide evidence to support/document indicators within the selected element.
- The administrator may utilize the evidence provided by the instructional employee or additional documented evidence to support scoring of the elements that contribute towards the final summative evaluation.
- These observations are data point observations.
- The focus of Standards Based Planning is on process as well as product. Further, the degree to which lesson plan procedures are followed is a focus in the Final Evaluation metric 'Professional & Ethical Behaviors', not Domain 2.

Part IV: Evaluation Criteria

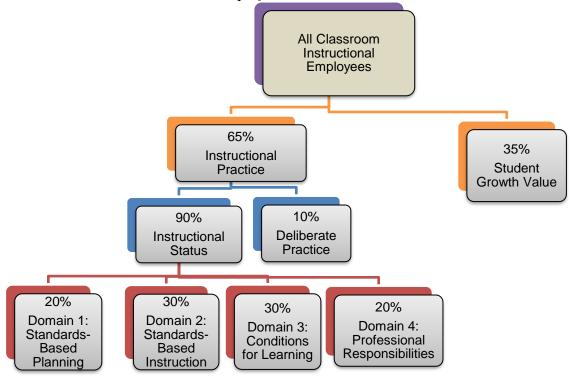
A. Instructional Practice

In this section, the district shall provide the following information regarding the instructional practice data that will be included for instructional personnel evaluations.

Pursuant to section 1012.34(3)(a)2., F.S., at least one-third of the evaluation must be based upon instructional practice. In The School District of Osceola County, instructional practice accounts for 65% of the instructional personnel performance evaluation.

The Marzano model focuses on effective instructional practices, that when used with fidelity and at the appropriate time in the unit of instruction, will positively impact student achievement. This model emphasizes that through deliberate instructional planning, leading to deliberate instruction, leads to results in deliberate student achievement. The instructional employees' Instructional Practice Score will be a combination of four focused domains and the deliberate practice.

[Instructional Status Score (.90)] + [Deliberate Practice Score (.10)] = Instructional Practice Score In this section, a description of the domains, the deliberate practice selection, and the percentage break down on how it contributes to the evaluation will be described. Additionally, the type and amount of observations that will contribute to the instructional employees' evaluation will be defined.



Instructional Status Score (Standards Based Planning, Standards-Based Instruction, Conditions

for Learning, Professional Responsibilities)

The Instructional Status Score contributes to 90% of the Instructional Practice Score. It consists of scored observations in following areas:

<u>Standards-Based Planning (Domain 1):</u> (20% of the Instructional Status Score) focuses on how instructors plan and prepare for content, technology and unique needs of the students they are instructing. This is not the 'what' (e.g. lesson plan completion) but rather the 'why' and 'how' they have chosen to plan standards-based units and lessons a specific way. It is planning deliberately for resources that support those standards and frequent use of data to close the achievement gap.

Standards-Based Instruction (Domain 2): (30% of the Instructional Status Score) focuses on the deliberate use of ten (10) primary instructional strategies that if utilized with fidelity and in alignment with the established content standards will increase the probability of student achievement.

<u>Conditions for Learning (Domain 3)</u>: (30% of the Instructional Status Score) focuses on the application of strategies that encourage a healthy and rigorous learning environment through the use of, collaborative structures, the establishment of rules and procedures, engagement practices, and feedback practices that celebrate student progress.

Professional Responsibilities (Domain 4): (20% of the Instructional Status Score) focuses on professional practices that include adherence to school and district procedures, continued professional growth, and promoting a collegial environment through collaboration.

Domain 1 Standards Based Planning

School Leaders may capture ratings for Domain 1 Observations during pre-observation meetings, observation of PLC and collaborative planning, and Deliberate Practice data chats. Administrators will capture, at a minimum one data point for each element in Domain 1 for those teachers on staff at the start of the school year. Teachers shall have the opportunity to provide additional examples of valid evidence for the principal to consider toward the rating(s) for that observation.

Guiding Principles for Lesson Plans

1. Lesson plans shall meet federal and state requirements for classroom instruction.

- o Section 1003.41 -- State Academic Standards, Florida Statutes
- o Section 1003.42 Required Instruction, Florida Statutes
- State Board of Education Rule 6A-5.065 -- The Educator Accomplished Practices.
 (2) The Educator Accomplished Practices.
 - (a) Quality of Instruction.

1. Instructional Design and Lesson Planning. Applying concepts from human development and learning theories, the effective educator consistently:

- a. Aligns instruction with state-adopted standards at the appropriate level of rigor;
- b. Sequences lessons and concepts to ensure coherence and required prior knowledge;
- c. Designs instruction for students to achieve mastery;
- d. Selects appropriate formative assessments to monitor learning;
- e. Uses diagnostic student data to plan lessons; and
- f. Develops learning experiences that require students to demonstrate a variety of applicable skills and competencies.
- Accommodations for:
 - Exceptional Student Education (ESE) students
 - Gifted students
 - Section 504 students
 - English Language Learner (ELL) students
- Differentiated instruction modifications for students in Tier 2 or Tier 3 of Multi-Tiered Systems of Support/ Problem Solving (MTSS/ PS)

NOTE: A list of appropriate instructional strategies that will be used for a group of ESE, ELL, or MTSS/PS students shall meet this requirement for lesson plans.

2. Lesson plans shall address Florida Standards.

o http://www.cpalms.org/Public/search/Standard

3. Florida Course Descriptions shall guide lesson plans.

- <u>http://www.cpalms.org/Public/search/course</u>
- 4. In general, lesson plans may include, but shall not be limited to:
 - o Learning Goals and Learning Targets
 - Methods or Procedures
 - o Resources or Materials Used
 - o Assessment or Evaluation

- 5. A unit plan may fulfill the lesson plan requirement for the defined duration of the unit if the unit plan contains sufficient information that complies with these guiding principles. However, administrators shall not require instructional employees to submit both a unit plan and a lesson plan for the same instructional content.
- 6. Certain instructional programs or grants may require that lesson plans include additional elements and/ or different timelines for submission in order to meet specific program or grant criteria.
 - The school principal shall receive written approval of the appropriate Assistant Superintendent of Curriculum and Instruction prior to implementing these requirements.
 - School principals shall share these requirements with instructional employees in advance.
- 7. In general, instructional employees shall submit lesson plans to the appropriate designated administrator on a weekly basis within one week prior to the actual classroom instruction of the content within the lesson plan.
 - Administrators shall permit instructional employees the flexibility to amend lesson plans when:
 - Data supports that students require differentiated instruction; or
 - Changes to the regular classroom schedule occur that are beyond the instructional employee's control (e.g., school-wide testing, required professional development, school activities, fire or tornado drills, etc.).

Deliberate Practice

The Deliberate Practice Score contributes 10% of the Instructional Practice Score. When an instructor specifically focuses on an instructional strategy that is directly correlated with improved student achievement with a focus on closing the achievement gap, he or she is not only improving one's own individual growth, but also the academic growth of his or her students. A Deliberate Practice goal shall be identified and agreed upon by both the administrator and teacher at the beginning of the evaluation plan. The goal will include professional goal setting and specific measurable student growth that can be documented by the close of the evaluation plan (Category 1 teachers in April, Category 2 teachers in May). The goal will be rated by the following rubric and contribute to 10% of the Instructional Practice Score.

4	Highly Effective	Exceeded Goal - Action plan accomplished and exceeded the target set
3	Effective	Goal Met - Action plan and target accomplished
2	Needs Improvement	Did Not Reach Goal - Evidence of completion of action plan, but target not reached
1	Unsatisfactory	Unsatisfactory - Little to no effort to work on action plan or meet target

Domains 2 & 3 Standards-Based Instruction and Conditions for Learning Observations (Formal, Focused, Walkthrough)

During Domain 2 & 3 Observations, the observer will focus on the dominant instructional strategies being utilized or should be utilized during the classroom visit. Formal Observations

During formal observations, the administrator conducts a pre-observation meeting with the instructor prior to the classroom observation. During this meeting they will discuss the teacher's standards-based learning goal and learning targets for the lesson to be observed. In collaboration with the teacher, the observer ensures that the plan exhibits a focus on the essential standards, including a scale or learning targets that shows a progression to the full intent of the standard; that the plan incorporates available resources aligned to the standard; and that it incorporates techniques to close the achievement gap using data. The administrator will look for (but not limited to) specific instructional strategies discussed in pre-conference to apply as data points towards the summative evaluations.

- Formal observations shall be scheduled with teachers in advance for formal observations, both a preconference and a post-conference shall be held, which may be either face-to-face or via the evaluation website.
- Formal observations may range from twenty-five (25) minutes to an entire class period.

- If the administrator does not observe evidence for the elements during this time, he or she shall permit the classroom teacher the opportunity to provide the appropriate evidence no later than the postconference.
- ➤ If the administrator arrives more than ten (10) minutes late to the scheduled time for the observation, then the observation shall be rescheduled unless the teacher requests in writing the same day that the administrator apply the data points for this observation.
- > The teacher shall invite the administrator to return if he or she would like to reattempt an instructional strategy for mastery attainment.
- Formal observations shall always count towards a teacher's evaluation.
- Teachers may benefit from additional observations.
 - > Teachers may request additional observations beyond the recommended number of observations.
 - A teacher must submit the request in writing to his or her principal within ten (10) working days of the most recent observation.
 - Teachers may receive an additional observation by a trained administrator mutually agreed upon by the teacher and the administration.
 - > An additional observation shall be part of the teacher's overall evaluation and data points shall apply.

Focused Observations

- During *focused observations*, administrators may observe, provide feedback, and/ or apply data points toward any of the 23 for which teachers provide behavioral evidence. For focused observations administrators shall focus on elements with 'no' scores and/ or with 'low' scores.
 - Focused observations shall have no more than a two-week window 'drop-in announcement' prior to the administration of the observation
 - Focused observations may range from ten (10) to thirty (30) minutes.
 - Focused observations will be data point observations and will count towards a teacher's evaluation.
 - If a teacher receives a score of Developing or lower on the same element two or more times, the teacher shall schedule a meeting with his/ her administrator.
 - Within five (5) business days after an administrator shares the results for a focused observation, teachers shall have the opportunity to provide additional examples of valid evidence for the principal to consider toward the rating(s) for that observation.

Walkthrough Observations

- During *classroom walkthroughs*, administrators may observe and provide feedback on any of the 17 elements in Domains 2 &3.
 - Classroom walkthroughs may range from three (3) to five (5) minutes in duration.
 - Classroom walkthroughs shall be conducted for all teachers.
 - Classroom walkthroughs are NOT scheduled in advance.
 - Classroom walkthroughs are NOT data point observations and do NOT contribute to Domains 2 & 3 60% of the Instructional Status Score. Scored walkthrough elements serve to inform dialogue between the administrator and teacher for coaching and feedback on instructional practice. Walkthrough data points will contribute to the Deliberate Practice Score.

Domain 4: Professional Responsibilities

The observer focuses on professional practices that include adherence to school and district procedures, continued professional growth, and promoting a collegial environment through collaboration.

Summative Evaluation Weightings for Instructional Practice Score

Status Scoring for the Instructional Practice

During the current school year, teachers will be assessed based on an overall status score. The status score reflects his/her understanding and application of the Art and Science of Teaching framework across the four domains:

- ✓ Domain 1: Standards-Based Planning
- ✓ Domain 2: Standards-Based Instruction
- ✓ Domain 3: Conditions for Learning
- ✓ Domain 4: Professional Responsibilities

Multiple measures determine the overall status score.

Domain Weightings

Categories I, II, and Struggling Teachers	Highly Effective (4)	Effective (3)	Developing/ Needs Improvement (2)	Unsatisfactory (1)
• Domain 1	20%	20%	20%	20%
• Domain 2	30%	30%	30%	30%
• Domain 3	30%	30%	30%	30%
• Domain 4	20%	20%	20%	20%

Frequency Configuration and Score for Instructional Status Score

Categories I, II, and Struggling Teachers	Highly Effective (4)	Effective (3)	Developing/ Needs Improvement	Unsatisfactory (1)
• Domain 1	The Instructional Status Score is competency based. Instructors will receive the highest rated score given at the element level. The highest rating assigned for each element is averaged at the domain level and weighted according to the table above. In Domain 4, - Professional Responsibilities, instructors will receive an average of all elements scored, then weighted according to the table			
• Domain 2				
• Domain 3				
• Domain 4	above.	·		Ŭ

Examples of Evidence

Domain 1:	Domain 2:
Standards-Based Planning	Standards-Based Instruction
 Planning conference or pre-conference Content of lesson plans Designing common student assessments Collaborative Planning Notes / Observations Artifacts NOTE: The focus of this domain is process, not the product only. 	 Formal observations Focused, announced observations Focused, unannounced observations Evidence of student work
Domain 3:	Domain 4:
Conditions for Learning	Professional Responsibilities
 Formal observations Focused, announced observations Focused, unannounced observations Evidence of student work 	 Evidence of adherence to school and district policies and procedures Evidence of continued effort to increase subject area knowledge and pedagogy through professional development Evidence of promoting teacher leadership and a school-wide culture of professional learning Current professional development inservice record Evidence of PD to practice Evidence of record keeping compliance Authentic participation in collaborative planning Mentoring of others Artifacts

During the beginning of the year initial review of the evaluation system, the teacher and the evaluator will collaborate on the evidence that will be collected in each Domain during the school year along with a timeline for collection. The administrator may complete this procedure for teachers individually or in groups.

During the pre and post conferences for Domains 1-4, only administration and the observed instructional employee shall be present.

Above all, the Marzano Observation/ Evaluation System is a qualitative, not a quantitative, model that is designed to help teachers improve their delivery of instruction and grow professionally.

In order to receive a particular rating for a specific element or domain, the teacher is <u>NOT</u> required to:

- ✓ *include* <u>*all*</u> *examples of evidence listed above;*
- ✓ include <u>all</u> examples of evidence listed on any of the Marzano protocol forms; or
- ✓ *complete all questions on Marzano pre-conference or post-conference forms.*

Instead, the focus of the evaluation of each element or domain should be on the quality of the examples of evidence the teacher does provide, not the quantity.

Observation Scoring and Ratings

The collection of data from observations, predetermined activities, and artifacts will be reviewed and assessed based upon rubrics set forth in the Marzano Art and Science of Teaching Model. Within the Marzano Focused Teacher Evaluation Model, a five-level rubric is used to rate the performance and provide feedback to teachers on their use of the twenty-three Elements of the New Art and Science of Teaching Framework. These ratings are considered formative in nature and are provided to give direction and feedback to the teacher prior to the final evaluation. The ratings are:

- Not Using (0)
- Beginning (1)
- Developing (2)
- Applying (3)
- Innovating (4)

Each source of evidence is rated based upon the rubric provided by the Osceola County School District/Marzano Evaluation Model on the scale of 0-4 as described above and added to the collection of evidence.

For scoring Domains 2 &3 Administrators will differentiate scoring using the following format.

Not Using: Strategy was called for but not exhibited.

Beginning: Uses the strategy incorrectly or with parts missing.

Developing: The instructor utilizes the strategy appropriately with content that is in alignment with the applicable grade/course standards, but less than the <u>majority of students are monitored for the desired effect of the strategy</u>.

Applying: The instructor utilizes the strategy appropriately with content that is in alignment with the applicable grade/course standards, and <u>monitors for evidence of which the desired effect of that strategy is evident by the majority of the students</u>.

Innovating: The instructor utilizes the strategy appropriately with content that is in alignment with the applicable grade/course standards and <u>based on student evidence</u>, implements adaptations where needed to achieve the desired effect in more than 90% of the students.

Step 1

Rate observable elements at each of the following levels:

- Innovating (4)
- Applying (3)
- Developing (2)
- Beginning (1)
- Not Using (0)

Step 2

For Domains 1-3, identify the highest assigned rating for each of the elements scored. Average those ratings at the domain level to determine the domain score.

Step 3

For Domain 4, average all element ratings to determine the domain score.

Step 4

For each domain, determine the percentage of the total each domain represents by multiplying the domain score by the weighted percentage below:

- Domain 1: 20%
- Domain 2: 30%
- Domain 3: 30%

Domain 4: 20%

Step 5

Add the averages of all domains to determine the Instructional Status Score. Apply the results to the rating on the Proficiency Scale (based upon the teacher's experience level).

PP – A2 Teachers	A3+ or PSC Teachers
3.5-4.0 = Highly Effective	3.5-4.0 = Highly Effective
2.5-3.49 = Effective	2.5-3.49 = Effective
1.5-2.49 = Developing	1.5-2.49 = Needs Improvement
0.0-1.49 = Unsatisfactory	0.0-1.49 = Unsatisfactory

Description of Evaluation Process – Category 1 Teacher

The chart below reflects the timeline for REQUIRED observations ONLY.

Formal Observation #1 (Formative)

 \checkmark Conducted within the first forty-five (45) days of school.

Individual Professional Growth Plan

 \checkmark Written within the first forty-five (45) days of school

Formal Observation #2 (Formative) and Review of Progress in the Collection of Artifacts

- \checkmark To be conducted by the close of the first semester
- ✓ Probationary instructional staff members must be formally observed within the first 45 days of their hire date.
- ✓ Recommended in October/ November/ December

Mid-Point Evaluation utilizing the iObservation site

- \checkmark Conducted by the end of the first semester
- ✓ Suggested window for identifying struggling teachers

Focused Observations #3-6

- ✓ Recommended in January/ February / March
- ✓ FINAL Evaluation Acknowledgement Utilizing the iObservation site
 - ✓ Instructional Practice Score Finalized (April May)
 - ✓ FINAL Summative Evaluation (Following Sept Oct)

Newly hired teachers will receive at minimum two annual evaluations within the first year of hire. These evaluations will include scores from Instructional Practice (65%), and Student Growth (35%). The School District of Osceola County will allow site based principals to determine student performance measures for newly hired instructional personnel for their first evaluation (mid-point). The resulting score of the Mid-Point Evaluation does not impact the scoring for the Final Evaluation, but rather serves as a snapshot of the teacher's current performance.

When a teacher's performance is determined to be less than effective, according to Article 12.11.1 in the Teacher's Contract (Appendix I), a conference will be held, and a professional improvement plan shall be developed jointly and/or the individual professional development plan may be altered to address the concern.

Additional observations can be conducted as stated on page 19.

Description of Evaluation Process – Category 2 Teacher

The chart below reflects the timeline for REQUIRED & Additional observations.

Individual Professional Development Plan Written \checkmark Written within the first forty-five (45) days of school Focused Observation #1 ✓ Recommended in September/ October/ November Focused Observation #2-4 (Formative) and Review of Progress in the Collection of Artifacts \checkmark To be conducted by the last week of March ✓ Recommended no later than the last week of February Additional Focused Observation can be conducted \checkmark As needed to capture scores on elements without a score or upon request of teacher. Additional Formal Observation can be conducted \checkmark As needed to capture scores on elements without a score or upon request of teacher. ✓ Collection of Artifacts \checkmark To be conducted by the close of the second semester ✓ Recommended in April/May ✓ FINAL Evaluation Acknowledgement Utilizing the iObservation site \checkmark Instructional Practice Score Finalized (April – May) \checkmark

✓ FINAL Summative Evaluation (Following Sept – Oct)

Classroom teachers will be notified of a deficiency prior to be scored (counting towards the final evaluation) as less than effective in Professional & Ethical Behaviors.

When a teacher's performance is determined to be less than effective, according to Article 12.11.1 (Appendix I) in the Teacher's Contract, a conference will be held, and a professional improvement plan shall be developed jointly and/ or the individual professional development plan may be altered to address the concern.

Additional observations can be conducted as stated on pages 18.

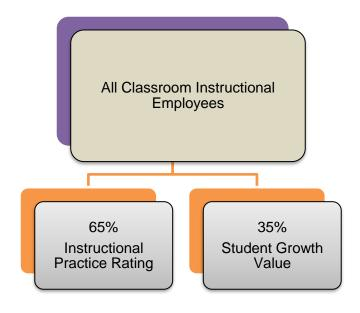
C. Performance of Students

In this section, The School District of Osceola County shall provide the following information regarding the student performance data that will be included for instructional personnel evaluations.

Pursuant to section 1012.34(3)(a)1., F.S., at least-one third of the performance evaluation must be based upon data and indicators of student performance, as determined by each school district. This portion of the evaluation must include growth or achievement data of the teacher's students over the course of at least three years. If less than three years of data are available, the years for which data are available must be used. Additionally, this proportion may be determined by instructional assignment. In the School District of Osceola County, performance of students accounts for 35% of the instructional performance evaluation.

Performance of Students

The School District of Osceola County, Florida Instructional Employee Evaluation Flowchart



Student Growth Introduction

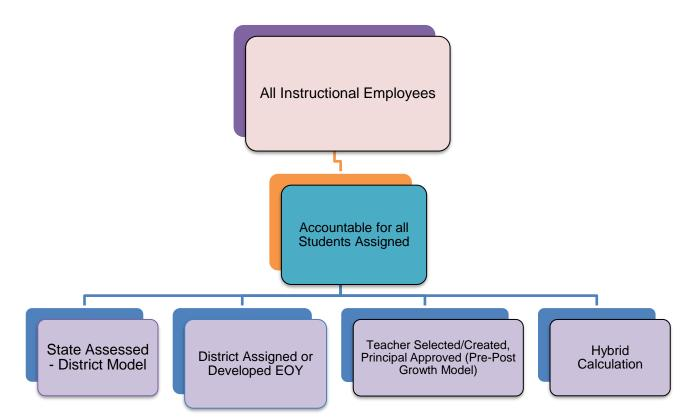
As required by Section 1012.34, Florida Statute, (Appendix I) student learning growth shall count for at least 1/3 an instructional employee's performance evaluation.

The calculations of expected growth for students accounts for the following variables:

- Prior achievement scores such as
 - o NSGRA
 - o NWEA
 - o FSA
- PM1 & PM2
- Students with Disabilities (SWD) status
- English language learner (ELL) status
- Gifted status
- Attendance

All classroom teachers as defined in Section 1012.01, Florida Statute will receive student learning growth value based on the courses the teach and results of the statewide assessments and/or comprehensive, district approved exam and/or comprehensive principal selected, teacher selected pre and post exam.

All classroom teachers as defined in Section 1012.01, Florida Statute, will be evaluated in terms of Student Growth following the flow-chart below:



The Student Growth Value contribution will be derived from all of the instructor's students and the courses of which they are taught. Courses will be assigned to one of five Student Growth Measurement Models to determine the corresponding student growth for each course. All growth scores will be weighted, and finally averaged together to calculate a final Student Growth Measure. In theory, the student growth measure could be comprised of multiple measurement models, all calculated on a 1-4 scale and weighted accordingly to the number of students per course. This growth measure will contribute to 35% the instructional employee's final evaluation.

Student Growth Measurement Models

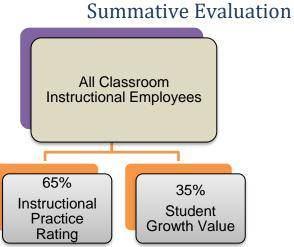
The School District of Osceola County has developed policies for selection, development, administration, and scoring of local assessments and for collection of assessment results for the purpose of calculating the Student Growth Measurement Metric.

As the Florida Department of Education provides technical assistance for statewide assessments, district administration shall revise these procedures to reflect such changes on at least an annual basis.

State Assessments for which a state growth model has not been provided by State (FAST PM3, End of Course exams for Algebra 1, Geometry, Civics, Biology, and US History)	State Assessed-District Model
District Level Assessments / DEOY	District Assessed - DEOY
Teacher selected/created, principal approved pre and post test	Pre-Post Test Growth Model
Hybrid	For those class periods/sections teaching a course that may have one or more grade levels; and where those grade levels or courses are tied to one or more SGM models.

D. Summative Rating Calculation

In this section, the district shall provide the following information regarding the calculation of summative evaluation ratings for instructional personnel.



The calculation of the Final Summative Evaluation Score is as follows.

- 1. Once all scores have been calculated following the procedures listed on pages:
 - Pg. 13 23 for the Instructional Practice Rating •
 - Pg. 26 28 for the Student Growth Value
- 2. Multiply the rating by the corresponding negotiated percentage:
 - (1-4 Rating).65 = Instructional Practice Rating
 - (1-4 Rating) .35 = Student Growth Value Rating
- 3. The Final Summative Score is the sum of the two metrics:

Instructional Practice + Student Growth Value = Final Summative Score

Final Score Scale

Rating	Highly Effective	Effective	Developing/	Unsatisfactory
			Needs	
			Improvement	
Score	3.5 - 4.0	2.0 - 3.49	1.5 – 1.99	0.0 – 1.49

Example 1:

Second Grade Teacher

STANDARDS-BASED PLANNING	0	1	2	3	4	Score		Domain	Weighted
Planning Standards-Based Lessons/Units					×	4		Score	Domain Score
Aligning Resources to Standard(s)			Х	X		3			
Planning to Close the Achievement Gap Using Data					X	4		3.66	3.66 X .20 = .73
STANDARDS-BASED INSTRUCTION	0	1	2	3	4	Score			
Identifying Critical Content from the Standards (Required evidence in every lesson)				X	X	4			
Previewing New Content				X		3			
Helping Students Process New Content				X	X	4			
Using Questions to Help Students Elaborate on Content				X		3			
Reviewing Content					X	4			
Helping Students Practice Skills, Strategies, and Processes			Х		X	4		3.6	3.6 X .30 = 1.08
Helping Students Examine Similarities and Differences			Х		X	4			
Helping Students Examine Their Reasoning					X	4			
Helping Students Revise Knowledge	L			X		3			
Helping Students Engage in Cognitively Complex Tasks				<mark>XX</mark>		3	_		
CONDITIONS FOR LEARNING	0	1	2	3	4	Score			
Using Formative Assessment to Track Progress				XX	×	4			
Providing Feedback and Celebrating Progress				X		3			
Organizing Students to Interact with Content			X	X	×	4			
Establishing and Acknowledging Adherence to Rules and Procedures			X		×	4		2 5 7	3.57 X.30 = 1.07
Using Engagement Strategies				X	X	4		3.57	3.57 X .30 = 1.07
Establishing and Maintaining Effective Relationships in a Student- Centered Classroom				×		3			
Communicating High Expectations for Each Student to Close the Achievement Gap				X		3			
	0	1	2	3	4	Score			
PROFESSIONAL RESPONSIBILITIES			2	_		Score 7			
Adhering to School and District Policies and Procedures	<u> </u>			X	×				
Maintaining Expertise in Content and Pedagogy				×	×	7		3.6	3.6 X .20 = .72
Promoting Teacher Leadership and Collaboration					×	4			
						1			
							In	structional	Status Score: 3.6

Deliberate Practice Score = 3

(Instructional Status Score *.90) + (Deliberate Practice Score *.10) = Instructional Practice Score

(3.6 * .9) + (3 * .10) = Instructional Practice Score

3.24 + .3 = 3.54

Instructional Practice Score = 3.54

Student Growth = 4

Instructional Practice (.65) + *Student Growth* (.35) = *Final Score* 3.54 (.65) + 4 (.35) = *Final Score*

2.30 + 1.40 = 3.7

Final Score = 3.70 Highly Effective

Example 2:

9th Grade ELA Teacher

STANDARDS-BASED PLANNING	0	1	2	3	4	Score	Domain Score	Weighted Domain Score
Planning Standards-Based Lessons/Units		Х	X			2	4.33	
Aligning Resources to Standard(s)		X				1	1.33	1.33 X .20 = .26
Planning to Close the Achievement Gap Using Data		×				1		
STANDARDS-BASED INSTRUCTION	0	1	2	3	4	Score		
Identifying Critical Content from the Standards (Required evidence in every lesson)			×			2		
Previewing New Content		Х		X		3		
Helping Students Process New Content Using Questions to Help Students Elaborate on Content			X			2	1.6	1.6 X .30 = .48
Reviewing Content			X			2		
Helping Students Practice Skills, Strategies, and Processes			X	L		2		
Helping Students Examine Similarities and Differences	×	<u> </u>	X			2		
Helping Students Examine Their Reasoning Helping Students Revise Knowledge	<u>~</u>	×		-		0		
Helping Students Engage in Cognitively Complex Tasks	×	<u> </u>	<u> </u>	-		0		
Helping Students Engage in Cognitively Complex Tasks	<u>^</u>							
CONDITIONS FOR LEARNING	0	1	2	3	4	Score		
Using Formative Assessment to Track Progress	X					0		
Providing Feedback and Celebrating Progress		XX				1		
Organizing Students to Interact with Content		X	X			2	1.14	
Establishing and Acknowledging Adherence to Rules and Procedures		×				1	1.14	1.14 X .30 = .34
Using Engagement Strategies		XX	X			2		
Establishing and Maintaining Effective Relationships in a Student- Centered Classroom			×			2		
Communicating High Expectations for Each Student to Close the Achievement Gap	×					0		
PROFESSIONAL RESPONSIBILITIES	0	1	2	3	4	Score		
Adhering to School and District Policies and Procedures		X	X			3	1.6	1.6 X .20 = . <mark>32</mark>
Maintaining Expertise in Content and Pedagogy		X	X			3		
Promoting Teacher Leadership and Collaboration			X			2		
							Instructional St	atus Score: 1.4

Deliberate Practice Score = 2

(Instructional Status Score *.90) + (Deliberate Practice Score *.10) = Instructional Practice Score

(1.4 * .9) + (2 * .10) = Instructional Practice Score

1.26 + .2 = 1.4

Instructional Practice Score = 1.46

Student Growth = 1

Instructional Practice (.65) + *Student Growth* (.35) = *Final Score* 1.46 (.65) + 1 (.35) = *Final Score*

.94 + .35 = 1.29

Final Score = 1.29 Unsatisfactory

Recommended Best Practices for Evaluation

Observers may:

- ✓ Communicate on a regular basis, clear expectations for successful implementation of the Marzano Observation/ Evaluation System.
- \checkmark Clarify that the teacher understands the criteria of the key elements he or she has selected.
- ✓ Set a schedule in which teachers can sign up for their pre-conference, post-conference, and formal observations. Block certain weeks throughout the school year and request that teachers make it their responsibility to schedule the pre- and post- conferences and the observation according to the district guidelines and timelines.
- ✓ Follow the pacing guide that Professional Development provides that defines approximate completion dates by quarter or semester so that teachers receive feedback throughout the school year.
- \checkmark Conduct no less than half of the required observations prior to the end of the first semester of school.
- ✓ Avoid delaying and scheduling a large number of observations into the last month of school.
- ✓ Ease any anxiety about focused observations (particularly if this is a new practice for a teacher) by announcing the day or the week observations will be taking place; and once the teacher is comfortable with having an administrator in his or her room, move to unannounced informal observations.
- ✓ Complete observations for elements for which behavioral evidence is observed.
- ✓ Reschedule an observation for another time when, non-traditional instruction (that does not lend well to a formative observation) is taking place. (i.e. testing)
- ✓ Avoid scheduling observations for teachers:
 - during times when 'auto-splitting' is occurring in a classroom;
 - only at the same time of the instructional day;
 - for teachers of students who are tested during state and district testing windows to the extent possible; and/ or
 - during times when student behavior may be affected due to a disruption in the daily schedule such as immediately after fire or tornado drills, special student activities, or other unusual circumstances that may skew observation data.
- \checkmark Provide finalized feedback no more than ten (10) working days after an observation concludes.
- ✓ Use the appropriate pre-observation, post-observation, and lesson plan forms to empower teachers to reflect upon classroom instruction.
- ✓ Plan observations to represent a fair sampling of the teacher's instructional day. Per Article V, Section 5.23, of the Contract (Appendix I):
 - Every reasonable effort will be made to place teachers in their certified teaching field.

- In some cases, the Board may assign a teacher outside the scope of his/her certification areas.
- When this is done, the teaching evaluation will note that the teacher is assigned out of field if the evaluation is done on that assignment.
- When teachers are given split assignments, evaluations shall be done only in their certified areas.

Recommended Roles								
Formal Observation	Observer	Teacher						
Pre-Conference	To support and guide the teacher in planning and preparation	To provide evidence regarding their skills in planning and aligning their lessons to district standards and curricula						
Post-Conference	To provide a climate and experience that enables the teacher and the observer to reflect upon the lesson and to determine next steps	the lesson had on student						
Written Feedback	To provide objective, actionable and timely feedback as described in the district procedures	To reflect upon and engage in dialogue with observers; and to take appropriate action						

Appendix A – Evaluation Framework Crosswalk

Marzano Element Crosswalk to Florida Educator Accomplished Practices (FEAPS)

The School District of Osceola County has aligned the FEAPs with the Marzano Evaluation System in the key areas that support the quality of instruction:

- Instructional Design and Lesson Planning
- Learning Environment
- Instructional Delivery and Facilitation
- Assessment
- Continuous Professional Development
- Professional Responsibility and Ethical Conduct

Related resources are located in Florida's Department of Education website: <u>http://www.fldoe.org/profdev/resources-TA.asp</u>.

Alignment to the Florida Educator Accomplished Practices (FEAP)					
Practice	Evaluation Indicators				
1. Instructional Design and Lesson Planning Applying concepts from human development and learning theories, the effective educator consistently:					
a. Aligns instruction with state- adopted standards at the appropriate level of rigor;	Domain 1: Planning Standards-Based Lessons and Units Aligning Resources to Standard(s) Planning to Close the Achievement Gap Using Data				
b. Sequences lessons and concepts to ensure coherence and required prior knowledge;	Domain 1: Planning Standards-Based Lessons and Units Aligning Resources to Standard(s) Planning to Close the Achievement Gap Using Data				
c. Designs instruction for students to achieve mastery;	Domain 1: Planning Standards-Based Lessons and Units Aligning Resources to Standard(s) Planning to Close the Achievement Gap Using Data				
d. Selects appropriate formative assessments to monitor learning;	Domain 1: Planning Standards-Based Lessons and Units Aligning Resources to Standard(s) Planning to Close the Achievement Gap Using Data				
e. Uses diagnostic student data to plan lessons; and,	Domain 1: Planning Standards-Based Lessons and Units Aligning Resources to Standard(s) Planning to Close the Achievement Gap Using Data				

f. Develops learning experiences that require students to demonstrate a variety of applicable skills and competencies.	Domain 1: Planning Standards-Based Lessons and Units Aligning Resources to Standard(s) Planning to Close the Achievement Gap Using Data				
2. The Learning Environment To maintain a student-centered learning environment that is safe, organized, equitable, flexible, inclusive, and collaborative, the effective educator consistently:					
a. Organizes, allocates, and manages the resources of time, space, and attention;	Domain 3: Using Formative Assessment to Track Progress Providing Feedback and Celebrating Progress Organizing Students to Interact with Content Establishing and Acknowledging Adherence to Rules and Procedures Using Engagement Strategies Establishing and Maintaining Effective Relationships in a Student- Centered Classroom				
b. Manages individual and class behaviors through a well-planned management system;	Domain 3: Using Formative Assessment to Track Progress Providing Feedback and Celebrating Progress Organizing Students to Interact with Content Establishing and Acknowledging Adherence to Rules and Procedures Using Engagement Strategies Establishing and Maintaining Effective Relationships in a Student- Centered Classroom				
c. Conveys high expectations to all students	Domain 3: Using Formative Assessment to Track Progress Providing Feedback and Celebrating Progress Organizing Students to Interact with Content Establishing and Acknowledging Adherence to Rules and Procedures Using Engagement Strategies Establishing and Maintaining Effective Relationships in a Student- Centered Classroom				
d. Respects students' cultural linguistic and family background;	Domain 3: Establishing and Maintaining Effective Relationships in a Student- Centered Classroom				
e. Models clear, acceptable oral and written communication skills;	Domain 3: Using Formative Assessment to Track Progress Providing Feedback and Celebrating Progress Establishing and Acknowledging Adherence to Rules and Procedures Establishing and Maintaining Effective Relationships in a Student- Centered Classroom Domain 4: Adhering to School and District Policies and Procedures				

f. Maintains a climate of openness, inquiry, fairness and support;	 Domain 3: Using Formative Assessment to Track Progress Providing Feedback and Celebrating Progress Establishing and Acknowledging Adherence to Rules and Procedures Establishing and Maintaining Effective Relationships in a Student-Centered Classroom Domain 4: Adhering to School and District Policies and Procedures
g. Integrates current information and communication technologies;	Domain 1: Aligning Resources to Standard(s)
h. Adapts the learning environment to accommodate the differing needs and diversity of students; and	Domain 3: Using Formative Assessment to Track Progress Providing Feedback and Celebrating Progress Organizing Students to Interact with Content Using Engagement Strategies Establishing and Maintaining Effective Relationships in a Student- Centered Classroom
i. Utilizes current and emerging assistive technologies that enable students to participate in high- quality communication interactions and achieve their educational goals.	Domain 1: Aligning Resources to Standard(s)
The effective educator	3. Instructional Delivery and Facilitation consistently utilizes a deep and comprehensive knowledge of the subject taught to:
The effective educator consistently utilizes a deep and comprehensive knowledge of the subject taught to:	Domain 2: Identifying Critical Content from the Standards Previewing New Content Helping Students Process New Content Using Questions to Help Students Elaborate on Content Reviewing Content Helping Students Practice Skills, Strategies, and Processes Helping Students Examine Similarities and Differences Helping Students Examine Their Reasoning Helping Students Revise Knowledge Helping Students Engage in Cognitively Complex Tasks
b. Deepen and enrich students' understanding through content area literacy strategies, verbalization of thought, and application of the subject matter;	Domain 2: Identifying Critical Content from the Standards Previewing New Content Helping Students Process New Content Using Questions to Help Students Elaborate on Content Reviewing Content Helping Students Practice Skills, Strategies, and Processes Helping Students Examine Similarities and Differences Helping Students Examine Their Reasoning Helping Students Revise Knowledge

	Helping Students Engage in Cognitively Complex Tasks
c. Identify gaps in students' subject matter knowledge;	Domain 1: Planning to Close the Achievement Gap Using Data Domain 3: Using Formative Assessment to Track Progress
d. Modify instruction to respond to preconceptions or misconceptions;	Domain 2: Identifying Critical Content from the Standards Previewing New Content Helping Students Process New Content Using Questions to Help Students Elaborate on Content Helping Students Examine Similarities and Differences Helping Students Examine Their Reasoning Helping Students Revise Knowledge
e. Relate and integrate the subject matter with other disciplines and life experiences;	Domain 2: Identifying Critical Content from the Standards Previewing New Content Helping Students Process New Content Using Questions to Help Students Elaborate on Content Reviewing Content Helping Students Examine Similarities and Differences Helping Students Examine Their Reasoning Helping Students Engage in Cognitively Complex Tasks
f. Employ higher-order questioning techniques;	Domain 2: Using Questions to Help Students Elaborate on Content
g. Apply varied instructional strategies and resources, including appropriate technology, to provide comprehensible instruction, and to teach for student understanding;	Domain 2: Identifying Critical Content from the Standards Previewing New Content Helping Students Process New Content Using Questions to Help Students Elaborate on Content Reviewing Content Helping Students Practice Skills, Strategies, and Processes Helping Students Examine Similarities and Differences Helping Students Examine Their Reasoning Helping Students Revise Knowledge Helping Students Engage in Cognitively Complex Tasks
h. Differentiate instruction based on an assessment of student learning needs and recognition of individual differences in students;	Domain 1: Planning Standards-Based Lessons and Units Aligning Resources to Standard(s) Planning to Close the Achievement Gap Using Data Domain 2: Identifying Critical Content from the Standards Previewing New Content Helping Students Process New Content Using Questions to Help Students Elaborate on Content Reviewing Content Helping Students Practice Skills, Strategies, and Processes

	Helping Students Examine Similarities and Differences Helping Students Examine Their Reasoning
	Helping Students Revise Knowledge Helping Students Engage in Cognitively Complex Task Domain 3:
	Using Formative Assessment to Track Progress Providing Feedback and Celebrating Progress Organizing Students to Interact with Content Establishing and Acknowledging Adherence to Rules and Procedures
	Using Engagement Strategies Establishing and Maintaining Effective Relationships in a Student- Centered Classroom
i. Support, encourage, and provide immediate and specific feedback to students to promote student achievement;	Domain 3: Using Formative Assessment to Track Progress Providing Feedback and Celebrating Progress Establishing and Maintaining Effective Relationships in a Student- Centered Classroom
j. Utilize student feedback to monitor instructional needs and to adjust instruction.	Domain 2: Identifying Critical Content from the Standards Previewing New Content Helping Students Process New Content Using Questions to Help Students Elaborate on Content Reviewing Content Helping Students Practice Skills, Strategies, and Processes Helping Students Examine Similarities and Differences Helping Students Examine Their Reasoning Helping Students Revise Knowledge Helping Students Engage in Cognitively Complex Tasks Domain 3: Using Formative Assessment to Track Progress Establishing and Ashnewledging Adherence to Pulse and Proceedward
	Establishing and Acknowledging Adherence to Rules and Procedures
	4. Assessment The effective educator consistently:
a. Analyzes and applies data from multiple assessments and measures to diagnose students' learning needs, informs instruction based on those needs, and drives the learning process;	Domain 1: Planning Standards-Based Lessons and Units Aligning Resources to Standard(s) Planning to Close the Achievement Gap Using Data
b. Designs and aligns formative and summative assessments that match learning objectives and lead to mastery;	Domain 1: Planning Standards-Based Lessons and Units Aligning Resources to Standard(s) Planning to Close the Achievement Gap Using Data Domain 3: Using Formative Assessment to Track Progress

	Domain 1:			
c. Uses a variety of assessment	Planning Standards-Based Lessons and Units Aligning Resources to Standard(s)			
tools to monitor student progress,	Planning to Close the Achievement Gap Using Data			
achievement and learning gains;	Domain 3:			
	Using Formative Assessment to Track Progress			
	Domain 1:			
d. Modifies assessments and	Planning Standards-Based Lessons and Units Aligning Resources to Standard(s)			
testing conditions to accommodate learning styles and varying levels	Planning to Close the Achievement Gap Using Data			
of knowledge;	Domain 3:			
	Using Formative Assessment to Track Progress			
	Domain 1:			
	Planning Standards-Based Lessons and Units Aligning Resources to Standard(s)			
	Planning to Close the Achievement Gap Using Data			
e. Shares the importance and outcomes of student assessment	Domain 3:			
data with the student and the student's parent/caregiver(s); and,	Using Formative Assessment to Track Progress Providing Feedback and Celebrating Progress			
student's parent/caregiver(s), and,	Domain 4:			
	Adhering to School and District Policies and Procedures			
	Promoting Teacher Leadership and Collaboration			
	Domain 1:			
f. Applies technology to organize	Planning Standards-Based Lessons and Units Aligning Resources to Standard(s)			
and integrate assessment	Planning to Close the Achievement Gap Using Data			
information.				
	5. Continuous Professional Improvement			
	The effective educator consistently:			
a. Designs purposeful professional	Domain 4:			
goals to strengthen the effectiveness of instruction based	Maintaining Expertise in Content and Pedagogy			
on students' needs;				
	Domain 1: Discrime Standards Based Lessens and Units			
b. Examines and uses data- informed research to improve	Planning Standards-Based Lessons and Units Aligning Resources to Standard(s)			
instruction and student	Planning to Close the Achievement Gap Using Data			
achievement;				
	Domain 1:			
c. Uses a variety of data,	Planning Standards-Based Lessons and Units Aligning Resources to Standard(s)			
independently, and in collaboration with colleagues, to evaluate	Planning to Close the Achievement Gap Using Data			
learning outcomes, adjust planning and continuously improve the	Domain 4:			
effectiveness of the lessons;	Adhering to School and District Policies and Procedures Maintaining Expertise in Content and Pedagogy			
	Promoting Teacher Leadership and Collaboration			

d. Collaborates with the home, school and larger communities to foster communication and to support student learning and continuous improvement;	Domain 4: Adhering to School and District Policies and Procedures Promoting Teacher Leadership and Collaboration
e. Engages in targeted professional growth opportunities and reflective practices; and,	Domain 4: Adhering to School and District Policies and Procedures Maintaining Expertise in Content and Pedagogy Promoting Teacher Leadership and Collaboration
f. Implements knowledge and skills learned in professional development in the teaching and learning process.	 Domain 2: Identifying Critical Content from the Standards Previewing New Content Helping Students Process New Content Reviewing Content Helping Students Practice Skills, Strategies, and Processes Helping Students Practice Skills, Strategies, and Processes Helping Students Examine Similarities and Differences Helping Students Examine Their Reasoning Helping Students Revise Knowledge Helping Students Engage in Cognitively Complex Tasks Domain 3: Using Formative Assessment to Track Progress Organizing Students to Interact with Content Establishing and Acknowledging Adherence to Rules and Procedures Using Engagement Strategies Establishing and Maintaining Effective Relationships in a Student-Centered Classroom Domain 4: Adhering to School and District Policies and Procedures Maintaining Expertise in Content and Pedagogy Promoting Teacher Leadership and Collaboration
	6. Professional Responsibility and Ethical Conduct
Understanding that educators are held to a high moral standard in a community, the effective educator adheres to the Code of Ethics and the Principles of Professional Conduct of the Education Profession of Florida, pursuant to Rules 6A-10.080 and 6A-10.081, F.A.C., and fulfills the expected obligations to students, the public and the education profession.	Domain 4: Adhering to School and District Policies and Procedures Maintaining Expertise in Content and Pedagogy Promoting Teacher Leadership and Collaboration

Appendix B – Observation Instruments for Classroom Teachers

Marzano Focused Teacher Evaluation Model

Planning Standards		nits			
			orous units with loarning to	araote omboddod	
•	Focus Statement: Using established content standards, the teacher plans rigorous units with learning targets embedded within a performance scale that demonstrates a progression of learning.				
		<u> </u>	aligned to grade level stat	ndord(o) using	
		ementing lesson/unit plans	aligned to grade level star	nuaru(s) using	
learning targets embedde					
Planning Evidence (Che	ck all that apply)				
□□ Plans exhibit a focus o	on the essential standards				
		knowledge from simple to c	complex		
	targets aligned to the rigor				
		ropriate for the learning targ	et		
			lational content to applicati	ion of information in	
authentic ways					
-	with teachable chunks of co				
	sons/units are integrated wi				
		include district scope and s	sequence		
	uity is addressed in the clas			a addressed in the	
classroom	ans illustrate now individual	lized Education Plans (IEPs	s)/personal learning plans ar	e addressed in the	
	ns illustrate how FL strated	ies are addressed in the cla	ssroom		
	ns integrate cultural compe		33100111		
	n Evidence (Check all tha				
		targets and use a performa			
		work demonstrate that less	sons are aligned to grade l	evel standards/targets	
at the appropriate tax					
			plex text and its academic I		
	•	demonstrate grounding in	t of applicable mathematical		
			as been addressed in the le	esson/unit	
			ividualized Education Plan		
	been addressed in the less				
			ategies have been addresse	d in the	
lesson/unit	5		5		
□□ Planned and completed student assignments/work indicate opportunities for students to insert content specific to their					
cultures					
□ Artifacts demonstrate the teacher helps others by sharing evidence of planning and implementing lesson/unit plans aligned to grade level standards (e.g. PLC notes, emails, blogs, sample units, discussion group)					
aligned to grade leve	i standards (e.g. PLC note	es, emails, blogs, sample u	inits, discussion group)		
Not Using (0)	Beginning (1)	Developing (2)	Applying (3)	Innovating (4)	
	Degining (1)			initovating (+)	

Not Using (0)	Beginning (1)	Developing (2)	Applying (3)	Innovating (4)
Makes no attempt to	Using established	Using established	Using established	Helps others by
plan rigorous units with	content standards,	content standards,	content standards,	sharing evidence of
learning targets	attempts to plan	plans rigorous units	plans rigorous units	implementing
embedded within a	rigorous units with	with learning targets	with learning targets	lesson/unit plans
performance scale that	learning targets	embedded within a	embedded within a	aligned to grade level
demonstrates a	embedded within a	performance scale that	performance scale that	standard(s) using
progression of	performance scale that	demonstrates a	demonstrates a	learning targets
learning.	demonstrates a	progression of	progression of learning	embedded in a
	progression of	learning.	and provides evidence	performance scale
	learning.		of implementing	and the impacts on
			lesson/unit plans	student learning.
			aligned to grade level	
			standard(s) using	
			learning targets	
			embedded in a	
			performance scale.	

Aligning Resources to Standard(s) Focus Statement: Teacher plan includes traditional and/or digital resources for use in standards-based units and lessons. Desired Effect: Teacher implements traditional and/or digital resources to support teaching standards-based units and lessons. Planning Evidence (Check all that apply) □□ Plans identify how to use traditional resources such as text books, manipulatives, primary source materials, etc. at the appropriate level of text complexity to implement the unit or lesson plan □□ Plans integrate a variety of text types (structures) □ □ Plans incorporate nonfiction text □ □ Plans identify Standards for Mathematical Practice to be applied □ □ Plans identify how available technology will be used Interactive whiteboards Response systems Voting technologies • One-to-one computers ٠ Social networking sites • Blogs • Wikis **Discussion boards** D When appropriate, plans identify resources within the community that will be used to enhance students' understanding of the content (i.e. cultural and ethnic resources) D When appropriate, plans identify how to use human resources, such as a co-teacher, paraprofessional, one-on-one tutor, mentor, etc. to implement the unit or lesson plan Example Implementation Evidence (Check all that apply) □□ Traditional resources are appropriately aligned to grade level standards Text books Manipulatives Primary source materials Digital resources are appropriately aligned to grade level standards Interactive whiteboards Response systems Voting technologies

- One-to-one computers
- Social networking sites
- Blogs
- Wikis
- Discussion boards

□ Planned student assignments/work incorporate the use of traditional and/or digital resources, and facilitate learning of the standards

□□ Planned student assignments/work incorporate the use of a variety of text types (including structures and nonfiction) and resources at the appropriate level of text complexity

□ Planned student assignments/work require reasoning and explaining, modeling and using tools, seeing structure and generalizing of mathematics

□ □ Planned resources include those specific to students' culture

□ Artifacts demonstrate the teacher helps others by sharing evidence of planning and implementing supporting resources aligned to grade level standards (e.g. PLC notes, emails, blogs, sample units, discussion group)

Not Using (0)	Beginning (1)	Developing (2)	Applying (3)	Innovating (4)
Teacher plan does not	Teacher plan includes	Teacher plan includes	Teacher plan includes	Helps others by
include traditional	traditional and/or	traditional and/or	traditional and/or digital	sharing evidence of
and/or digital	digital resources for	digital resources for	resources for use in	including and
resources for use in	use in standards-	use in standards-	standards-based units	implementing
standards-based units	based units and	based units and	and lessons and	traditional and/or
and lessons.	lessons that do not	lessons.	provides evidence of	digital resources to
	support the lesson.		implementing traditional	support teaching
			and/or digital resources	standards-based
			to support teaching	units and lessons.
			standards-based units	
			and lessons.	

Planning to Close t	the Achievement Ga	o Using Data		
	her uses data to identify an		of each student in order to	close the
achievement gap.	2	1		
91	provides data showing that	t each student (including E	English learners [EL], exce	ptional education
	ited, socio-economic status	. –		
Planning Evidence (Che		s, etimology makes progres		evenient gap.
	ck all that apply)			
□□ Plans include a proce	ss for helping students track	their individual progress or	learning targets	
	nodations and/or adaptation			
	nmodations and/or adaptat			ecial education
	vidualized Education Plan		5 1	
	nodations and/or adaptation		have little support for scho	oling
□ □ Plans cite the data an	d rationale used to identify a	and incorporate accommoda	ations	-
□□ Plans include potentia	al instructional adjustments t	hat could be made based of	n student evidence/data	
□□ Plans take into cons	sideration equity issues (i.e	e. family resources for assi	sting with homework and/o	or providing other
resources required for	or class)			
	sideration how to communi			a second language,
	ns, deaf and hearing impai			
	re made to lesson plans in r			
	eping system is developed		t learning	
Example Implementatio	n Evidence (Check all that	it apply)		
== Diannad student ses		mmedations and/or adapte	tions used for individual at	udanta ar aub arauna
	ignments/work reflect account			udents of sub-groups
	at the appropriate grade le		totions for individual or are	una of students
	signments/work reflect acc ucation according to the Inc			
	signments/work reflect acc			
support for schooling		ommodations and/or adap	lations for students who a	ppear to have little
	anments/work show students	s track their individual progr	ess on learning targets	
	mative measures indicate i			s and modifications
made as needed	mative measures indicate i	namodal and class progre	oo towardo rearning target	
	dent progress is regularly se	nt home		
	te the teacher helps others		w to use data to plan and	implement
	sult in closing the achieven			
			,	, <u>J</u> F/
Not Using (0)	Poginning (1)	Doveloping (2)	Applying (2)	Innovating (A)

L

Not Using (0)	Beginning (1)	Developing (2)	Applying (3)	Innovating (4)
Makes no attempt to use data to identify and plan to meet the needs of each student in order to close the achievement gap.	Attempts to use data to identify and plan to meet the needs of each student in order to close the achievement gap.	Uses data to identify and plan to meet the needs of each student in order to close the achievement gap.	Uses data to identify and plan to meet the needs of each student in order to close the achievement gap and provides evidence of data showing that each student (including English learners [EL], exceptional education students, gifted and talented, socio- economic status, ethnicity) makes progress towards closing the achievement gap.	Helps others by sharing evidence of using data showing that each student (including English learners [EL], exceptional education students, gifted and talented, socio- economic status, ethnicity) makes progress towards closing the achievement gap.

Focus Statement: Teacher uses the progression of standards-based learning targets (embedded within a performance scale) to identify accurate critical content during a lesson or part of a lesson. Desired Effect: Evidence (formative data) demonstrates students know what content is important and what is not important as it relates to the learning target(s). Example Teacher Instructional Techniques (Check all that apply) Identify a learning target aligned to the grade level standard(s) Begin and end the lesson with focus on the learning target to indicate the critical content of the lesson Provide a learning target embedded in a scale specifying critical content from the standard(s) and non-critical content Identify and carcutalely teach critical content for mothe standard(s) and non-critical content Use sortoyalling and/or dramatic instruction Water complexity aligns to the critical content Use sortoyalling and/or dramatic instruction When appropriate, use cultural examples to connect learning activities to the learning target/critical content Use Student Work (Recording and Representing) to monitor that students know what content is important Use a Group Activity to monitor that students know what content is important Use Restore Methods to monitor that students know what conten	Identifying Critical Content from the Standards (Required evid	dence in every lesson)
Desired Effect: Evidence (formative data) demonstrates students know what content is important and what is not important as it relates to the learning target(s). Example Teacher Instructional Techniques (Check all that apply)	Focus Statement: Teacher uses the progression of standards-based learnin	g targets (embedded within a performance scale)
it relates to the learning target(s). Example Teacher Instructional Techniques (Check all that apply) □ dentify a learning target aligned to the grade level standard(s) □ Begin and end the lesson with focus on the learning target to indicate the critical content of the lesson □ Provide a learning target embedded in a scale specifying critical content from the standard(s) □ Relate classroom activities to the target and/or scale throughout the lesson □ Identify differences between the critical content from the standard(s) and non-critical content □ Use a scaffolding process to identify critical content for each 'chunk' of the learning progression □ Use a scaffolding process to identify critical content for each 'chunk' of the learning target/critical content □ Use storytelling and/or dramatic instruction □ Model how to identify meaning and purpose in a text □ Ensure text complexity aligns to the critical content □ When appropriate, use cultural examples to connect learning activities to the learning target with a content is important □ Use a Group Activity to monitor that students know what content is important □ Use Student Evidence of Desired Effect (Percent of students who demonstrate achievement of the desired effect that students know what content is important □ Use Quest	to identify accurate critical content during a lesson or part of a lesson.	
Example Teacher Instructional Techniques (Check all that apply) Identify a learning target aligned to the grade level standard(s) Begin and end the lesson with focus on the learning target to indicate the critical content of the lesson Image: the provide a learning target embedded in a scale specifying critical content form the standard(s) Image: the target and/or scale throughout the lesson Image: the dearson activities to the target and/or scale throughout the lesson Image: the dearson activities to the target and/or scale throughout the lesson Image: the dearson activities to the target and/or scale throughout the lesson Image: the dearson activities to the target and/or scale throughout the lesson Image: the dearson activities to the target and/or scale throughout the lesson Image: the dearson activities to the target and/or scale throughout the lesson Image: the dearson activities to the target and/or scale throughout the lesson Image: the dearson activities to the target and/or scale throughout the learning target/critical content Image: the dearson activities to the critical content the critical content Image: the dearson activity to monitor that students know what content is important Image: the dearson activity to monitor that students know what content is important Image: the dearson activity to monitor that students know what content is important Image: the deaction activity to monitor that students kno	Desired Effect: Evidence (formative data) demonstrates students know what	t content is important and what is not important as
 Identify a learning target aligned to the grade level standard(s) Begin and end the lesson with focus on the learning target to indicate the critical content of the lesson Provide a learning target embedded in a scale specifying critical content from the standard(s) Relate classroom activities to the target and/or scale throughout the lesson Identify and accurately teach critical content from the standard(s) and non-critical content Udentify and accurately teach critical content for each 'chunk' of the learning progression Use scaffolding process to identify critical content for each 'chunk' of the learning progression Use storytelling and/or dramatic instruction Model how to identify meaning and purpose in a text Ensure text complexity aligns to the critical content When appropriate, use cultural examples to connect learning activities to the learning target/critical content Use a Group Activity to monitor that students know what content is important Use Response Methods to monitor that students know what content is important Use Response Methods to monitor that students know what content is important Use Response Methods to monitor that students know what content is important Use Response Methods to monitor that students know what content is important Use Response Methods to monitor that students know what content is important Use Response Methods to monitor that students know what content is important Use Response Methods to monitor that students know what content is important Use Response Methods to monitor that students know what content is important Use Response Methods to monitor that students know what content is important Use Response Methods to monitor that students know and content is important Example Stud	it relates to the learning target(s).	
 Begin and end the lesson with focus on the learning target to indicate the critical content of the lesson Provide a learning target embedded in a scale specifying critical content from the standard(s) Relate classroom activities to the target and/or scale throughout the lesson Identify differences between the critical content from the standard(s) and non-critical content Identify differences between the critical content for each 'chunk' of the learning progression Use verbal/visual cueing Use vorbal/visual cueing Use storytelling and/or dramatic instruction Model how to identify meaning and purpose in a text Ensure text complexity aligns to the critical content When appropriate, use cultural examples to connect learning activities to the learning target/critical content Example Teacher Techniques for Monitoring for Learning (Check all that apply) Use student Work (Recording and Representing) to monitor that students know what content is important Use Response Methods to monitor that students know what content is important Use Response Methods to monitor that students know what content is important Use Response Methods to monitor that students know what content is important Example Student Evidence of Desired Effect (Percent of students who demonstrate achievement of the desired effect that students know what content is important. Example Student response (i.e. summary, entrance/exit ticket) Create nonlinguistic representations (i.e. diagram, model, scale) Student conversation in groups focus on critical content Explain purpose and unique characteristics of key concepts/critical content Explain purpose and unique characteristics of key concepts/critical content Explain purposes and unique characteristics of key concept	Example Teacher Instructional Techniques (Check all that apply)	
Use storytelling and/or dramatic instruction Model how to identify meaning and purpose in a text Ensure text complexity aligns to the critical content When appropriate, use cultural examples to connect learning activities to the learning target/critical content Example Teacher Techniques for Monitoring for Learning (Check all that apply) Use a Group Activity to monitor that students know what content is important Use Student Work (Recording and Representing) to monitor that students know what content is important Use Response Methods to monitor that students know what content is important Use Questioning Sequences to monitor that students know what content is important Example Student Evidence of Desired Effect (Percent of students who demonstrate achievement of the desired effect that students know what content is important. Student evidence is obtained as the teacher uses a monitoring technique. Check all that apply.) Student conversation in groups focus on critical content Generate short written response (i.e. summary, entrance/exit ticket) Create nonlinguistic representations (i.e. diagram, model, scale) Student-generated notes focus on critical content Explain applicable mathematical practices in critical content <td> Begin and end the lesson with focus on the learning target to indicate the Provide a learning target embedded in a scale specifying critical content from Relate classroom activities to the target and/or scale throughout the lesson Identify differences between the critical content from the standard(s) and r Identify and accurately teach critical content Use a scaffolding process to identify critical content for each 'chunk' of the lesson </td> <td>n the standard(s) non-critical content</td>	 Begin and end the lesson with focus on the learning target to indicate the Provide a learning target embedded in a scale specifying critical content from Relate classroom activities to the target and/or scale throughout the lesson Identify differences between the critical content from the standard(s) and r Identify and accurately teach critical content Use a scaffolding process to identify critical content for each 'chunk' of the lesson 	n the standard(s) non-critical content
Ensure text complexity aligns to the critical content When appropriate, use cultural examples to connect learning activities to the learning target/critical content Example Teacher Techniques for Monitoring for Learning (Check all that apply) Use a Group Activity to monitor that students know what content is important Use Student Work (Recording and Representing) to monitor that students know what content is important Use Questioning Sequences to monitor that students know what content is important Example Student Evidence of Desired Effect (Percent of students who demonstrate achievement of the desired effect that students know what content is important Example Student conversation in groups focus on critical content Generate short written response (i.e. summary, entrance/exit ticket) Create nonlinguistic representations (i.e. diagram, model, scale) Student-generate notes focus on critical content Explain applicable mathematical practices in critical content Explain applicable mathematical practices in critical content When appropriate, responses involve explanatory content specific to their culture Example Adaptations a teacher can make after monitoring student evidence and determining how many students demonstrate the desired learning (Check all that apply)		
When appropriate, use cultural examples to connect learning activities to the learning target/critical content Example Teacher Techniques for Monitoring for Learning (Check all that apply) Use a Group Activity to monitor that students know what content is important Use Student Work (Recording and Representing) to monitor that students know what content is important Use Response Methods to monitor that students know what content is important Use Questioning Sequences to monitor that students know what content is important Example Student Evidence of Desired Effect (Percent of students who demonstrate achievement of the desired effect that students know what content is important. Student show what content is important. Student evidence is obtained as the teacher uses a monitoring technique. Check all that apply.) Student conversation in groups focus on critical content Generate short written response (i.e. summary, entrance/exit ticket) Create nonlinguistic representations (i.e. diagram, model, scale) Student-generated notes focus on critical content Explain purpose and unique characteristics of key concepts/critical content Explain applicable mathematical practices in critical content Example Adaptations a teacher can make after mon		
Example Teacher Techniques for Monitoring for Learning (Check all that apply) □ Use a Group Activity to monitor that students know what content is important □ Use Student Work (Recording and Representing) to monitor that students know what content is important □ Use Response Methods to monitor that students know what content is important □ Use Questioning Sequences to monitor that students know what content is important Example Student Evidence of Desired Effect (Percent of students who demonstrate achievement of the desired effect that students know what content is important. Student evidence is obtained as the teacher uses a monitoring technique. Check all that apply.) □ Student conversation in groups focus on critical content □ Generate short written response (i.e. summary, entrance/exit ticket) □ Create nonlinguistic representations (i.e. diagram, model, scale) □ Student-generated notes focus on critical content □ Explain purpose and unique characteristics of key concepts/critical content □ Explain applicable mathematical practices in critical content □ Explain applicable mathematical practices in critical content □ Explain purpose and unique characteristics of key concepts/critical content □ Explain applicable mathematical practices in critical content □ Men appropriate		
Use a Group Activity to monitor that students know what content is important Use Student Work (Recording and Representing) to monitor that students know what content is important Use Response Methods to monitor that students know what content is important Use Questioning Sequences to monitor that students know what content is important Example Student Evidence of Desired Effect (Percent of students who demonstrate achievement of the desired effect that students know what content is important. Student evidence is obtained as the teacher uses a monitoring technique. Check all that apply.) Student conversation in groups focus on critical content Generate short written response (i.e. summary, entrance/exit ticket) Student-generated notes focus on critical content Responses to questions focus on critical content Explain purpose and unique characteristics of key concepts/critical content When appropriate, responses involve explanatory content specific to their culture Example Adaptations a teacher can make after monitoring student evidence and determining how many students demonstrate the desired learning (Check all that apply)		
Use Student Work (Recording and Representing) to monitor that students know what content is important Use Response Methods to monitor that students know what content is important Use Questioning Sequences to monitor that students know what content is important Example Student Evidence of Desired Effect (Percent of students who demonstrate achievement of the desired effect that students know what content is important. Students who demonstrate achievement of the desired effect that students know what content is important. Student evidence is obtained as the teacher uses a monitoring technique. Check all that apply.) Student conversation in groups focus on critical content Generate short written response (i.e. summary, entrance/exit ticket) Create nonlinguistic representations (i.e. diagram, model, scale) Student-generated notes focus on critical content Explain purpose and unique characteristics of key concepts/critical content Explain applicable mathematical practices in critical content When appropriate, responses involve explanatory content specific to their culture Example Adaptations a teacher can make after monitoring student evidence and determining how many students demonstrate the desired learning (Check all that apply)	Example reacher rechniques for Monitoring for Learning (Check all that	арруу
Example Student Evidence of Desired Effect (Percent of students who demonstrate achievement of the desired effect that students know what content is important. Student evidence is obtained as the teacher uses a monitoring technique. Check all that apply.) Student conversation in groups focus on critical content Generate short written response (i.e. summary, entrance/exit ticket) Create nonlinguistic representations (i.e. diagram, model, scale) Student-generated notes focus on critical content Responses to questions focus on critical content Explain purpose and unique characteristics of key concepts/critical content Explain applicable mathematical practices in critical content specific to their culture Example Adaptations a teacher can make after monitoring student evidence and determining how many students demonstrate the desired learning (Check all that apply)	□□ Use Student Work (Recording and Representing) to monitor that students k □□ Use Response Methods to monitor that students know what content is important.	now what content is important ortant
students know what content is important. Student evidence is obtained as the teacher uses a monitoring technique. Check all that apply.) Student conversation in groups focus on critical content Generate short written response (i.e. summary, entrance/exit ticket) Greate nonlinguistic representations (i.e. diagram, model, scale) Student-generated notes focus on critical content Responses to questions focus on critical content Explain purpose and unique characteristics of key concepts/critical content Explain applicable mathematical practices in critical content When appropriate, responses involve explanatory content specific to their culture Example Adaptations a teacher can make after monitoring student evidence and determining how many students demonstrate the desired learning (Check all that apply) Reteach or use a new teacher technique Reorganize groups Student evidence and ditional resources Student evidence and evidence and evidence ev		
 Generate short written response (i.e. summary, entrance/exit ticket) Create nonlinguistic representations (i.e. diagram, model, scale) Student-generated notes focus on critical content Responses to questions focus on critical content Explain purpose and unique characteristics of key concepts/critical content Explain applicable mathematical practices in critical content When appropriate, responses involve explanatory content specific to their culture Example Adaptations a teacher can make after monitoring student evidence and determining how many students demonstrate the desired learning (Check all that apply) Reteach or use a new teacher technique Retorganize groups	students know what content is important. Student evidence is obtained as the	
demonstrate the desired learning (Check all that apply) □ Reteach or use a new teacher technique □ Reorganize groups □ Provide additional resources □ □ Provide additional resources □ □ □	 Generate short written response (i.e. summary, entrance/exit ticket) Create nonlinguistic representations (i.e. diagram, model, scale) Student-generated notes focus on critical content Responses to questions focus on critical content Explain purpose and unique characteristics of key concepts/critical content Explain applicable mathematical practices in critical content When appropriate, responses involve explanatory content specific to their cu 	
□□ Reteach or use a new teacher technique □□ Modify the task □□ Provide additional resources		ence and determining how many students
□ Reorganize groups □ Provide additional resources	demonstrate the desired learning (Check all that apply)	
	□□ Reorganize groups □□	_ ,

Not Using (0)	Beginning (1)	Developing (2)	Applying (3)	Innovating (4)
Strategy was	Uses strategy	Uses the progression of	Uses the progression of	Based on student
called for but	incorrectly or	standards-based learning	standards-based learning targets	evidence,
not exhibited.	with parts	targets embedded within a	embedded within a performance	implements
	missing.	performance scale to identify	scale to identify accurate critical	adaptations to
		accurate critical content during	content during a lesson or part of	achieve the desired
		a lesson or part of a lesson,	a lesson.	effect in more than
		but less than the majority of		90% of the student
		students are displaying the	The desired effect is displayed in	evidence at the
		desired effect in student	the majority of student evidence at	taxonomy level of
		evidence at the taxonomy level	the taxonomy level of the critical	the critical content.
		of the critical content.	content.	

Previewing New Content		
		ion ha cuide dans los it
Focus Statement: Teacher engages students in previewing activities that	require students to access pr	for knowledge as it
relates to the new content.		
Desired Effect: Evidence (formative data) demonstrates students make a	INK from what they know to w	hat is about to be
learned.		
Example Teacher Instructional Techniques (Check all that apply)		
□□ Facilitate identification of the basic relationship between prior ideas a		ne new content)
Use preview questions before instruction or a teacher-directed activity		
 Use K-W-L strategy or variation Provide advanced organizer (e.g. outline, graphic organizer) 		
□□ Frovide advanced organizer (e.g. outline, graphic organizer)		
□□ Use anticipation guide or other pre-assessment activity		
□□ Use motivational hook/launching activity (e.g. anecdote, short multimed	ia selection simulation/demonst	tration
manipulatives)		
□□ Use digital resources and/or other media to help students make linkages	to new content	
□□ Use cultural resources to facilitate students making a link from what t		
□□ Facilitate identification of previously seen mathematical patterns or struc		
Example Teacher Techniques for Monitoring for Learning (Check all	hat apply)	
□□ Use a Group Activity to monitor that students can make a link from	prior learning to the new conte	nt
□□ Use Student Work (Recording and Representing) to monitor that s	udents can make a link from p	rior learning to the new
content		
Use Response Methods to monitor that students can make a link fro		
□□ Use Questioning Sequences to monitor that students can make a li		
Example Student Evidence of Desired Effect (Percent of students who		
students can make a link from prior learning to the new content. Student	evidence is obtained as the tea	acher uses a
monitoring technique. Check all that apply.)		
$\Box\Box$ Identify basic relationship between prior content and new content $\Box\Box$		
Explain linkages with prior knowledge in individual or group work $\Box \Box$ Make		
predictions about new content		
□ Summarize the purpose for new content		
Explain how prior standards or learning targets link to the new content		
Explain linkages between mathematical patterns and structure from prev	ious grades/lessons and current	t content
Example Adaptations a teacher can make after monitoring student e	vidence and determining how	w many students
demonstrate the desired learning (Check all that apply)		-
•	Modify the task	
	Provide additional resources	
□□ Utilize peer resources		
Not Using (0) Posigning (1) Developing (2)	Applying (2)	Inneviating (4)

Not Using (0)	Beginning (1)	Developing (2)	Applying (3)	Innovating (4)
Strategy was called for but not exhibited.	Uses strategy incorrectly or with parts missing.	Engages students in previewing activities that require students to access prior knowledge as it relates to the new content, but less than the majority of students are displaying the desired effect in student evidence at the taxonomy level of the critical content.	Engages students in previewing activities that require students to access prior knowledge as it relates to the new content. The desired effect is displayed in the majority of student evidence at the taxonomy level of the critical content.	Based on student evidence, implements adaptations to achieve the desired effect in more than 90% of the student evidence at the taxonomy level of the critical content.

Helping Students Process New Content	
Focus Statement: Teacher systematically engages student groups in proc	cessing and generating conclusions about new
content.	
Desired Effect: Evidence (formative data) demonstrates students can sum	nmarize and generate conclusions about the new
content during interactions with other students.	
Example Teacher Instructional Techniques (Check all that apply)	
 Break content into appropriate chunks Employ formal group processing strategies Jigsaw Reciprocal teaching Concept attainment Use informal strategies to engage group members in active processing Predictions Associations Paraphrasing Verbal summarizing Questioning Facilitate group members in summarizing and/or generating conclusions Facilitate the conceptual understanding of critical concepts 	
□ Facilitate quantitative and qualitative reasoning of key mathematical conce	epts
□ Stop at strategic points to appropriately chunk content based on student ev	
Example Teacher Techniques for Monitoring for Learning (Check all th	hat apply)
 Use a Group Activity to monitor that students can summarize and general Use Student Work (Recording and Representing) to monitor that students about the content Use Response Methods to monitor that students can summarize and general terms and general terms and the content of the students can summarize and general terms and terms a	udents can summarize and generate conclusions
Example Student Evidence of Desired Effect (Percent of students who d	
students can summarize and generate conclusions about the content. Students who do monitoring technique. Check all that apply.)	
 Discuss and answer questions about the new content in groups Generate conclusions about the new content in group or written work Actively discuss the new content in groups Summarize or paraphrase the just learned content Record and represent new knowledge Make predictions about what they expect to learn next Summarize or draw conclusions from complex text and its academic langu Use repeated reasoning and abstract, quantitative, or qualitative reasoning Example Adaptations a teacher can make after monitoring student evidemonstrate the desired learning (Check all that apply) 	ng
	Modify task to appropriate chunk of content Provide additional resources

Not Using (0)	Beginning (1)	Developing (2)	Applying (3)	Innovating (4)
Strategy was called for but not exhibited.	Uses strategy incorrectly or with parts missing.	Systematically engages student groups in processing and generating conclusions about new content, but less than the majority of students are displaying the desired effect in student evidence at the taxonomy level of the critical content.	Systematically engages student groups in processing and generating conclusions about new content. The desired effect is displayed in the majority of student evidence at the taxonomy level of the critical content.	Based on student evidence, implements adaptations to achieve the desired effect in more than 90% of the student evidence at the taxonomy level of the critical content.

Using Questions to Help Students Elaborate on Content							
			ex questions that require students t	o critically think about			
the content.							
Desired Effect:	Desired Effect: Evidence (formative data) demonstrates students accurately elaborate on content.						
Example Teach	er Instructional T	echniques (Check all that apply)					
Example Teacher Instructional Techniques (Check all that apply) Use a sequence of increasingly complex questions as it relates to the content (text) with appropriate wait time Ask detail questions Ask category questions Ask category questions (i.e. inferences, predictions, projections, definitions, generalizations, etc.) Ask students to provide evidence (i.e. prior knowledge, textual evidence, etc.) for their elaborations Present situations or problems that involve students analyzing how one idea relates to ideas that were not explicitly taught Model the process of using evidence to support elaboration Model implementation of appropriate wait time when questioning Example Teacher Teacher for Monitoring for Learning (Check all that apply)							
Use Studen	Example Teacher Techniques for Monitoring for Learning (Check all that apply) Use a Group Activity to monitor that students accurately elaborate on content Use Student Work (Recording and Representing) to monitor that students accurately elaborate on content Use Response Methods to monitor that students accurately elaborate on content Use Questioning Sequences to monitor that students accurately elaborate on content Example Student Evidence of Desired Effect (Percent of students who demonstrate achievement of the desired effect that students accurately elaborate on content. Student evidence is obtained as the teacher uses a monitoring technique. Check all that apply.						
 Identify char. Make gener. Provide evid Identify basi Artifacts/stud Discussions Discussions Discussions Example Adapted demonstrate the 	al elaborations about lence and support for c relationships betwe lent work demonst demonstrate studie are grounded in ev and student work p tations a teacher are desired learnin uestions/scaffold que	nt-related categories ut the content or elaborations veen ideas and how one idea relates rate students can make well-suppor ents can make well-supported elab idence from text, both literary and in provide evidence of mathematical elab can make after monitoring stude g (Check all that apply)	orted elaborative inferences orative inferences ıformational	ow many students			
Not Using (0)	Beginning (1)	Developing (2)	Applying (3)	Innovating (4)			
Strategy was called for but not exhibited.	Uses strategy incorrectly or with parts missing.	Uses a sequence of increasingly complex questions that require students to critically think about the content, but less than the majority of students are displaying the desired effect in student evidence at the	Uses a sequence of increasingly complex questions that require students to critically think about the content. The desired effect is displayed in the majority of student	Based on student evidence, implements adaptations to achieve the desired effect in more than 90% of the student evidence at the taxonomy level of the critical content.			

taxonomy level of the critical

content.

The desired effect is displayed in the majority of student evidence at the taxonomy level of the critical content.

Reviewing Content	
Focus Statement: Teacher engages students in brief review of con	tent that highlights the cumulative nature of the content.
Desired Effect: Evidence (formative data) demonstrates students k	now the previously taught critical content.
Example Teacher Instructional Techniques (Check all that apply)	
□ □ Begin lesson with a brief review of previously taught content	
□□ Use a scaffolding process to systematically show the cumulative na	
□□ Use specific strategies to help students identify basic relations	hips between ideas and consciously analyze how one idea
relates to another	
Brief summary	
Problem that must be solved using previous information	
 Questions that require a review of content 	
Demonstration	
Brief practice test or exercise	
Warm-up activity	
□□ Ask students to demonstrate increased fluency and/or accuracy of	
Example Teacher Techniques for Monitoring for Learning (Chec	ck all that apply)
□□ Use a Group Activity to monitor that students know the previously	
Use Student Work (Recording and Representing) to monitor that	
□□ Use Response Methods to monitor that students know the previou	
□□ Use Questioning Sequences to monitor that students know the p	
Example Student Evidence of Desired Effect (Percent of students	
students know the previously taught critical content. Student evidence	ce is obtained as the teacher uses a monitoring technique.
Check all that apply.)	
□□ Identify basic relationships between current and prior ideas and	consciously analyze how one idea relates to another
\Box Summarize the cumulative nature of the content	
 Response to class activities demonstrates students recall previo 	us contont (o a artifacte protoste warmup activitios)
Explain previously taught concepts	us content (e.g. attracts, precests, warm-up activities)
Demonstrate increased fluency and/or accuracy of previously taug	ht processes
Example Adaptations a teacher can make after monitoring stud	
demonstrate the desired learning (Check all that apply)	ent evidence and determining new many stadents
□□ Reteach or use a new teacher technique	□ □ Modify task
□□ Reorganize groups	□□ Provide additional resources
□ Utilize peer resources	

Not Using (0)	Beginning (1)	Developing (2)	Applying (3)	Innovating (4)
Strategy was called	Uses strategy	Engages students in a	Engages students in a	Based on student
for but not exhibited.	incorrectly or with	brief review of content	brief review of content	evidence, implements
	parts missing.	that highlights the	that highlights the	adaptations to achieve
		cumulative nature of	cumulative nature of the	the desired effect in
		the content, but less	content.	more than 90% of the
		than the majority of		student evidence at the
		students are displaying	The desired effect is	taxonomy level of the
		the desired effect in	displayed in the majority	critical content.
		student evidence at the	of student evidence at	
		taxonomy level of the	the taxonomy level of the	
		critical content.	critical content.	

Helping Stu	dents Practice	Skills, Strategies, and Pro	cesses	
Focus Stateme	nt: When the cont	tent involves a skill, strategy, or pro	cess, the teacher engages students in	n practice activities
that help them d	evelop fluency an	d alternative ways of executing proc	cedures.	
Desired Effect:	Evidence (formati	ive data) demonstrates students de	velop automaticity with skills, strategi	es, or processes.
Example Teach	er Instructional	Techniques (Check all that apply)		
□ □ Model how t	o execute the skill,	strategy, or process		
	ematical practices			
		solve, use tools, and generalize		
□□ Engage st strategy, or		and distributed practice activities th	at are appropriate to their current abi	lity to execute a skill,
Guideo	I practice if studen	ts cannot perform the skill, strategy	, or process independently	
		udents can perform the skill, strategy,		
	dents to generate an orked examples" or	nd manipulate mental models for skill exemplars	s, strategies, and processes	
□ □ Provide opp	ortunity for practice	immediately prior to assessing skills	, strategies, and processes	
			by encountering a task or problem in a	a different context
		s to increase fluency and accuracy		
	ortunity for purpose			
Example react	ler rechniques to	or Monitoring for Learning (Check	an that apply)	
		or that students develop automaticity	S 1	
processes	·		at students develop automaticity with	skills, strategies, or
			city with skills, strategies, or processes maticity with skills, strategies, or proce	sses
			who demonstrate achievement of the	
	· ·		udent evidence is obtained as the tea	cher uses a
monitoring tech	nique. Check all th	at apply.)		
		ategy, or process with increased con		
		ategy, or process with increased con	•	
		n responses, formative data) show fl		
		eveals understanding of the strategy	1	
		based on their purpose and unique wledge and/or increasing accuracy the		
		em-solving strategy increased fluer		
			nt evidence and determining how i	nany students
		ig (Check all that apply)	in evidence and determining new i	nany students
Reteach or	use a new teacher	technique	□ □ Modify task	
□□ Reorganize		1	□ Provide additional resources	
□□ Utilize peer				
Not Using (0)	Beginning (1)	Developing (2)	Applying (3)	Innovating (4)

Not Using (0)	Beginning (1)	Developing (2)	Applying (3)	Innovating (4)
Strategy was	Uses strategy	When the content involves a	When the content involves a skill,	Based on student
called for but	incorrectly or	skill, strategy, or process, the	strategy, or process, the teacher	evidence,
not exhibited.	with parts	teacher engages students in	engages students in practice	implements
	missing.	practice activities that help them	activities that help them develop	adaptations to
		develop fluency and alternative	fluency and alternative ways of	achieve the desired
		ways of executing procedures,	executing procedures.	effect in more than
		but less than the majority of		90% of the student
		students are displaying the	The desired effect is displayed in	evidence at the
		desired effect in student	the majority of student evidence	taxonomy level of
		evidence at the taxonomy level	at the taxonomy level of the	the critical content.
		of the critical content.	critical content.	

Hel	ping	Students	Examine	Similarities	and Differences
-----	------	----------	---------	--------------	-----------------

Focus Statement: When presenting content, the teacher helps students deepen their knowledge of the critical content by examining similarities and differences.

Desired Effect: Evidence (formative data) demonstrates student knowledge of critical content is deepened by examining similarities and differences.

Example Teacher Instructional Techniques (Check all that apply)

□ □ Use comparison activities to examine similarities and differences

□□ Use classifying activities to examine similarities and differences □□

Use analogy activities to examine similarities and differences

□□ Use metaphor activities to examine similarities and differences

□□ Use culturally relevant activities to help students examine similarities and differences

□□ Use activities to identify basic relationships between ideas that deepen knowledge to examine similarities and differences

Use activities to generate and manipulate mental images that deepen knowledge to examine similarities and differences

□ Ask students to summarize what they have learned from the activity

□ Ask students to linguistically and nonlinguistically represent similarities and differences

□□ Ask students to explain how the activity has added to their understanding

□□ Ask students to make conclusions after the examination of similarities and differences

□□ Ask students to look for and make use of mathematical structure to recognize similarities and differences

□ Facilitate the use of digital and traditional resources to find credible and relevant information to support examination of similarities and differences

Example Teacher Techniques for Monitoring for Learning (Check all that apply)

□□ Use a Group Activity to monitor that student knowledge of content is deepened by examining similarities and differences

□ Use Student Work (Recording and Representing) to monitor that student knowledge of content is deepened by examining similarities and differences

□ Use Response Methods to monitor that student knowledge of content is deepened by examining similarities and differences

□ Use Questioning Sequences to monitor that student knowledge of content is deepened by examining similarities and differences

Example Student Evidence of Desired Effect (Percent of students who demonstrate achievement of the desired effect that student knowledge of content is deepened by examining similarities and differences. Student evidence is obtained as the teacher uses a monitoring technique. Check all that apply.)

Comparison and classification artifacts indicate deeper understanding of content

- □□ Analogy and/or metaphor artifacts indicate deeper understanding of content
- □ Response to questions indicate examining similarities and differences has deepened understanding of content
- □ □ Make conclusions after examining evidence about similarities and differences
- □□ Present evidence to support their explanation of similarities and differences

□□ Artifacts/student work examining similarities and differences involve culturally relevant content, when appropriate

□□ Artifacts/student work indicate students have used digital and traditional resources to support examination of similarities and differences

Example Adaptations a teacher can make after monitoring student evidence and determining how many students demonstrate the desired learning (Check all that apply)

□□ Reteach or use a new teacher technique

Modify task
 Provide additional resources

□□ Reorganize groups

Utilize peer resources

Not Using (0)	Beginning (1)	Developing (2)	Applying (3)	Innovating (4)
Strategy was	Uses strategy	When presenting content, the	When presenting content, the	Based on student
called for but	incorrectly or	teacher helps students deepen	teacher helps students deepen	evidence, implements
not exhibited.	with parts	their knowledge of critical	their knowledge of critical	adaptations to achieve
	missing.	content by examining	content by examining	the desired effect in
		similarities and differences, but	similarities and differences.	more than 90% of the
		less than the majority of		student evidence at
		students are displaying the	The desired effect is displayed	the taxonomy level of
		desired effect in student	in the majority of student	the critical content.
		evidence at the taxonomy level	evidence at the taxonomy level	
		of the critical content.	of the critical content.	

Helping Students Examine Their Reasoning Focus Statement: Teacher helps students produce and defend a claim (assertion of truth or factual statement) by examining their						
				by examining their		
-		nted information, processes, and proce				
		e data) demonstrates students identify	and articulate errors in logic or reason	ning and/or provide		
clear support for	a claim (assertion o	of truth or factual statement).				
		Cechniques (Check all that apply)				
		nd supporting a claim				
	• •	nents and critiquing the mathematical				
		of their errors in procedural knowledge				
		ence (i.e. textual evidence) to support	t their claim and examine the evider	nce for errors in logic		
or reasoning						
□□ Use specific strategies (e.g. faulty logic, attacks, weak reference, misinformation) to help students examine and analyze information for errors in content or their own reasoning.						
information for errors in content or their own reasoning						
		v insights resulting from analysis of mu	Itinle texts/resources			
		analyze the strength of support pres		ir own reasoning		
	nent of a clear clair			in own reasoning		
	ce for the claim pr					
	•	ving exceptions to the claim				
		efficient ways to execute processes or	procedures			
		the appropriate level of text comple		ormation to support		
	logic or reasoning		,			
		us perspectives by identifying the reas	oning behind multiple perspectives			
		of a response (e.g. group talk, peer rev				
		r Monitoring for Learning (Check				
	• •	nitor that students identify and articu	late errors in logic or reasoning and	or provide clear		
support for						
		ng and Representing) to monitor tha	t students identify and articulate erro	ors in logic or		
		r support for a claim		.,		
		to monitor that students identify and	d articulate errors in logic or reasoni	ng and/or provide		
	ort for a claim	anirod Effect (Dereent of students u	the domenstrate application and of the	desired affect to		
	Julate enois in logi	Example Student Evidence of Desired Effect (Percent of students who demonstrate achievement of the desired effect to identify and articulate errors in logic or reasoning and/or provide clear support for a claim. Student evidence is obtained as the				
teacher uses a monitoring technique. Check all that apply.)						
		ue. Check all that apply.)		e is obtained as the		
□□ Analyze erro	ors or informal fallad	ue. Check all that apply.) ies (i.e. in individual thinking, text, pro	cessing, procedures)	e is obtained as the		
□□ Analyze erro	ors or informal fallac	ue. Check all that apply.) sies (i.e. in individual thinking, text, pro an argument presented to support a cl	cessing, procedures) aim			
□□ Analyze erro □□ Explain the o □□ Articulate su	ors or informal fallad overall structure of a upport for a claim ar	ue. Check all that apply.) sies (i.e. in individual thinking, text, pro an argument presented to support a cl nd/or errors in reasoning within group i	cessing, procedures) aim			
Analyze error Explain the error Articulate su Explanations	ors or informal fallad overall structure of a upport for a claim ar s involve cultural co	ue. Check all that apply.) cies (i.e. in individual thinking, text, pro an argument presented to support a cl id/or errors in reasoning within group i intent	cessing, procedures) aim			
Analyze error Explain the error Articulate su Explanations Summarize	ors or informal fallad overall structure of a upport for a claim ar s involve cultural co new insights resulti	ue. Check all that apply.) sies (i.e. in individual thinking, text, pro an argument presented to support a cl id/or errors in reasoning within group i ntent ng from analysis	cessing, procedures) aim nteractions			
Analyze error Explain the o Articulate su Explanations Summarize Artifacts/stud	ors or informal fallace overall structure of a upport for a claim ar s involve cultural co new insights resultin dent work indicate s	ue. Check all that apply.) cies (i.e. in individual thinking, text, pro an argument presented to support a cl id/or errors in reasoning within group i intent	cessing, procedures) aim nteractions g or make and support a claim			
Analyze error Explain the o Articulate su Explanations Summarize Artifacts/stud	ors or informal fallace overall structure of a upport for a claim an s involve cultural co new insights resultii dent work indicate s udent work indicate	ue. Check all that apply.) sies (i.e. in individual thinking, text, pro an argument presented to support a cl id/or errors in reasoning within group i ntent ng from analysis students can identify errors in reasonin	cessing, procedures) aim nteractions g or make and support a claim			
Analyze error Explain the error Articulate su Explanations Explanations Artifacts/stue Artifacts/stue perspectives Artifacts/stue	ors or informal fallace overall structure of a upport for a claim ar s involve cultural co new insights resulti dent work indicate s udent work indicate s dent work indicate s	ue. Check all that apply.) sies (i.e. in individual thinking, text, pro an argument presented to support a cl id/or errors in reasoning within group i intent ng from analysis students can identify errors in reasonin students take various perspectives by students have used textual evidence to	cessing, procedures) aim nteractions g or make and support a claim identifying the reasoning behind mult support their claim			
Analyze error Explain the e Articulate su Explanations Explanations Summarize Artifacts/stue perspectives Artifacts/stue Mathematica	ors or informal fallace overall structure of a upport for a claim ar s involve cultural co new insights resulti dent work indicate s udent work indicate s dent work indicate s al arguments and ci	ue. Check all that apply.) sies (i.e. in individual thinking, text, pro an argument presented to support a cl id/or errors in reasoning within group i intent ng from analysis students can identify errors in reasonin students take various perspectives by students have used textual evidence to ritiques of reasoning are viable and va	cessing, procedures) aim nteractions g or make and support a claim identifying the reasoning behind mult support their claim lid	tiple		
 Analyze error Explain the original error Articulate su Explanations Summarize Artifacts/stur Artifacts/stur Artifacts/stur Artifacts/stur Artifacts/stur Artifacts/stur Artifacts/stur Artifacts/stur 	ors or informal fallace overall structure of a upport for a claim an s involve cultural co new insights resulti dent work indicate s udent work indicate s al arguments and cu udent work indicate	ue. Check all that apply.) sies (i.e. in individual thinking, text, pro an argument presented to support a cl ad/or errors in reasoning within group i intent ng from analysis students can identify errors in reasonin students take various perspectives by students have used textual evidence to ritiques of reasoning are viable and va e identification of common logical er	cessing, procedures) aim nteractions g or make and support a claim identifying the reasoning behind mult support their claim lid	tiple		
 Analyze error Explain the original systems Articulate su Explanations Summarize Artifacts/stur Artifacts/stur Artifacts/stur Artifacts/stur Artifacts/stur Artifacts/stur Artifacts/stur Artifacts/stur Artifacts/stur 	ors or informal fallace overall structure of a upport for a claim an s involve cultural co new insights resulti dent work indicate s udent work indicate s al arguments and cr udent work indicate e ideas are related	ue. Check all that apply.) sies (i.e. in individual thinking, text, pro an argument presented to support a cl ad/or errors in reasoning within group i intent ng from analysis students can identify errors in reasonin students take various perspectives by students have used textual evidence to ritiques of reasoning are viable and va e identification of common logical er	cessing, procedures) aim nteractions g or make and support a claim identifying the reasoning behind mult support their claim id rors, how to support claims, use of r	tiple esources, and/or		
 Analyze error Explain the error Articulate su Explanations Summarize Artifacts/stur 	brs or informal fallad overall structure of a upport for a claim ar s involve cultural co new insights resulti dent work indicate s udent work indicate s al arguments and cr udent work indicate e ideas are related tations a teacher	ue. Check all that apply.) sies (i.e. in individual thinking, text, pro an argument presented to support a cl ad/or errors in reasoning within group i intent ng from analysis students can identify errors in reasonin students take various perspectives by students have used textual evidence to ritiques of reasoning are viable and va e identification of common logical er can make after monitoring studen	cessing, procedures) aim nteractions g or make and support a claim identifying the reasoning behind mult support their claim id rors, how to support claims, use of r	tiple esources, and/or		
 Analyze error Explain the error Articulate su Explanations Summarize Artifacts/stur Perspectives Artifacts/stur Mathematica Artifacts/stur Mathematica Example Adapted 	brs or informal fallad overall structure of a upport for a claim ar s involve cultural co new insights resulti dent work indicate s udent work indicate s al arguments and co tudent work indicate e ideas are related tations a teacher ne desired learnin	ue. Check all that apply.) dies (i.e. in individual thinking, text, pro- an argument presented to support a cl ad/or errors in reasoning within group i intent ng from analysis students can identify errors in reasonin students take various perspectives by students have used textual evidence to ritiques of reasoning are viable and va e identification of common logical er can make after monitoring studen g (Check all that apply)	cessing, procedures) aim nteractions g or make and support a claim identifying the reasoning behind mult support their claim lid rors, how to support claims, use of r t evidence and determining how r	tiple esources, and/or		
 Analyze error Explain the error Articulate su Explanations Summarize Artifacts/stur Reorganize 	brs or informal fallad overall structure of a upport for a claim ar s involve cultural co new insights resulti dent work indicate s udent work indicate s al arguments and ci tudent work indicate e ideas are related tations a teacher ne desired learnin groups	ue. Check all that apply.) sies (i.e. in individual thinking, text, pro- an argument presented to support a cl ad/or errors in reasoning within group i intent ng from analysis students can identify errors in reasonin students take various perspectives by students have used textual evidence to ritiques of reasoning are viable and va e identification of common logical er Can make after monitoring students g (Check all that apply)	cessing, procedures) aim nteractions g or make and support a claim identifying the reasoning behind mult support their claim lid rors, how to support claims, use of r t evidence and determining how r Modify task	tiple esources, and/or		
 Analyze error Explain the error Articulate su Explanations Summarize Artifacts/stur Perspectives Artifacts/stur <	brs or informal fallad overall structure of a upport for a claim ar s involve cultural co new insights resulti dent work indicate s udent work indicate s al arguments and ci tudent work indicate e ideas are related tations a teacher ne desired learnin groups	ue. Check all that apply.) sies (i.e. in individual thinking, text, pro- an argument presented to support a cl ad/or errors in reasoning within group i intent ng from analysis students can identify errors in reasonin students take various perspectives by students have used textual evidence to ritiques of reasoning are viable and va e identification of common logical er Can make after monitoring students g (Check all that apply)	cessing, procedures) aim nteractions g or make and support a claim identifying the reasoning behind mult support their claim lid rors, how to support claims, use of r t evidence and determining how r	tiple esources, and/or		
 Analyze error Explain the error Articulate su Explanations Summarize Artifacts/stur Reorganize 	brs or informal fallad overall structure of a upport for a claim ar s involve cultural co new insights resulti dent work indicate s udent work indicate s al arguments and ci tudent work indicate e ideas are related tations a teacher ne desired learnin groups	ue. Check all that apply.) sies (i.e. in individual thinking, text, pro- an argument presented to support a cl ad/or errors in reasoning within group i intent ng from analysis students can identify errors in reasonin students take various perspectives by students have used textual evidence to ritiques of reasoning are viable and va e identification of common logical er Can make after monitoring students g (Check all that apply)	cessing, procedures) aim nteractions g or make and support a claim identifying the reasoning behind mult support their claim lid rors, how to support claims, use of r t evidence and determining how r Modify task	tiple esources, and/or		
 Analyze error Explain the o Articulate su Explanations Summarize Artifacts/stur Artifacts/stur Artifacts/stur Artifacts/stur Artifacts/stur Artifacts/stur Artifacts/stur Artifacts/stur Artifacts/stur Mathematica Artifacts/stur Artifacts/stur Mathematica Artifacts/stur Mathematica Artifacts/stur Mathematica Artifacts/stur Mathematica Artifacts/stur Artifacts/stur Mathematica Mathe	brs or informal fallad overall structure of a sipport for a claim ar s involve cultural co new insights resulti dent work indicate s udent work indicate s al arguments and cr tudent work indicate e ideas are related tations a teacher ne desired learnin groups resources	ue. Check all that apply.) dies (i.e. in individual thinking, text, pro- an argument presented to support a cl ad/or errors in reasoning within group i intent ng from analysis students can identify errors in reasonin students take various perspectives by students have used textual evidence to ritiques of reasoning are viable and va e identification of common logical er can make after monitoring studen g (Check all that apply) Developing (2) Helps students produce and	cessing, procedures) aim interactions g or make and support a claim identifying the reasoning behind mult o support their claim lid rors, how to support claims, use of r t evidence and determining how r Modify task Provide additional resources Applying (3) Helps students produce and	tiple esources, and/or many students		
 Analyze error Explain the one of the explanations Explanations Summarize Artifacts/sture Artifacts/sture	brs or informal fallad overall structure of a sipport for a claim ar s involve cultural co new insights resulti dent work indicate s udent work indicate s al arguments and cr tudent work indicate e ideas are related tations a teacher ne desired learnin groups resources Beginning (1) Uses strategy incorrectly or	ue. Check all that apply.) dies (i.e. in individual thinking, text, pro- an argument presented to support a cl ad/or errors in reasoning within group i intent ng from analysis students can identify errors in reasonin students take various perspectives by students have used textual evidence to ritiques of reasoning are viable and va e identification of common logical er Can make after monitoring studen g (Check all that apply) Developing (2) Helps students produce and defend a claim (assertion of truth	cessing, procedures) aim interactions g or make and support a claim identifying the reasoning behind mult o support their claim lid rors, how to support claims, use of r t evidence and determining how r Modify task Provide additional resources Applying (3) Helps students produce and defend a claim (assertion of truth	tiple esources, and/or many students Innovating (4) Based on student evidence,		
Analyze error Explain the original systems Articulate su Explanations Summarize Artifacts/studies Mathematics Artifacts/studies But Artifacts/studies Artifacts/studies Artifacts/studies Artifacts/studies But Artifacts Artifacts/studies But Artifacts Artifacts/studies But Artifacts But Artifacts But Artifacts Artifacts But Artifacts But Artifacts But Artifacts But Artifacts But Artifacts Bu	brs or informal fallad overall structure of a sipport for a claim ar is involve cultural co- new insights resulti dent work indicate s udent work indicate s al arguments and cr udent work indicate e ideas are related tations a teacher ne desired learnin groups resources Beginning (1) Uses strategy incorrectly or with parts	ue. Check all that apply.) dies (i.e. in individual thinking, text, pro- an argument presented to support a cl ad/or errors in reasoning within group i intent ng from analysis students can identify errors in reasonin students take various perspectives by students have used textual evidence to ritiques of reasoning are viable and va e identification of common logical er can make after monitoring studen g (Check all that apply) Developing (2) Helps students produce and defend a claim (assertion of truth or factual statement) by examining	cessing, procedures) aim interactions g or make and support a claim identifying the reasoning behind mult o support their claim lid rors, how to support claims, use of r t evidence and determining how r Modify task Provide additional resources Applying (3) Helps students produce and defend a claim (assertion of truth or factual statement) by	tiple esources, and/or many students Innovating (4) Based on student evidence, implements		
 Analyze error Explain the one of the error Articulate sure Explanations Summarize Artifacts/sture Artifacts/	brs or informal fallad overall structure of a sipport for a claim ar s involve cultural co new insights resulti dent work indicate s udent work indicate s al arguments and cr tudent work indicate e ideas are related tations a teacher ne desired learnin groups resources Beginning (1) Uses strategy incorrectly or	ue. Check all that apply.) dies (i.e. in individual thinking, text, pro- an argument presented to support a cl ad/or errors in reasoning within group i intent ng from analysis students can identify errors in reasonin students take various perspectives by students have used textual evidence to itiques of reasoning are viable and va e identification of common logical er Can make after monitoring studen g (Check all that apply) Developing (2) Helps students produce and defend a claim (assertion of truth or factual statement) by examining their own reasoning or the logic of	cessing, procedures) aim interactions g or make and support a claim identifying the reasoning behind mult support their claim id rors, how to support claims, use of r t evidence and determining how r Modify task Provide additional resources Applying (3) Helps students produce and defend a claim (assertion of truth or factual statement) by examining their own reasoning or	tiple esources, and/or many students Innovating (4) Based on student evidence, implements adaptations to		
 Analyze error Explain the one of the error Articulate sure Explanations Summarize Artifacts/sture Artifacts/	brs or informal fallad overall structure of a sipport for a claim ar is involve cultural co- new insights resulti dent work indicate s udent work indicate s al arguments and cr udent work indicate e ideas are related tations a teacher ne desired learnin groups resources Beginning (1) Uses strategy incorrectly or with parts	ue. Check all that apply.) des (i.e. in individual thinking, text, pro- an argument presented to support a cl ad/or errors in reasoning within group i intent ing from analysis students can identify errors in reasonin students take various perspectives by students have used textual evidence to itiques of reasoning are viable and va e identification of common logical er Can make after monitoring studen g (Check all that apply) Developing (2) Helps students produce and defend a claim (assertion of truth or factual statement) by examining their own reasoning or the logic of presented information, processes,	cessing, procedures) aim interactions g or make and support a claim identifying the reasoning behind mult o support their claim id rors, how to support claims, use of r t evidence and determining how r Modify task Provide additional resources Applying (3) Helps students produce and defend a claim (assertion of truth or factual statement) by examining their own reasoning or the logic of presented information,	tiple esources, and/or many students Innovating (4) Based on student evidence, implements adaptations to achieve the desired		
 Analyze error Explain the one of the error Articulate sure Explanations Summarize Artifacts/sture Artifacts/	brs or informal fallad overall structure of a sipport for a claim ar is involve cultural co- new insights resulti dent work indicate s udent work indicate s al arguments and cr udent work indicate e ideas are related tations a teacher ne desired learnin groups resources Beginning (1) Uses strategy incorrectly or with parts	ue. Check all that apply.) des (i.e. in individual thinking, text, pro- an argument presented to support a cl ad/or errors in reasoning within group i intent ing from analysis students can identify errors in reasonin students take various perspectives by students have used textual evidence to itiques of reasoning are viable and va e identification of common logical er can make after monitoring studen g (Check all that apply) Developing (2) Helps students produce and defend a claim (assertion of truth or factual statement) by examining their own reasoning or the logic of presented information, processes, and procedures, but less than the	cessing, procedures) aim interactions g or make and support a claim identifying the reasoning behind mult support their claim id rors, how to support claims, use of r t evidence and determining how r Modify task Provide additional resources Applying (3) Helps students produce and defend a claim (assertion of truth or factual statement) by examining their own reasoning or	tiple esources, and/or many students Innovating (4) Based on student evidence, implements adaptations to achieve the desired effect in more than		
 Analyze error Explain the one of the error Articulate sure Explanations Summarize Artifacts/sture Artifacts/	brs or informal fallad overall structure of a sipport for a claim ar is involve cultural co- new insights resulti dent work indicate s udent work indicate s al arguments and cr udent work indicate e ideas are related tations a teacher ne desired learnin groups resources Beginning (1) Uses strategy incorrectly or with parts	ue. Check all that apply.) des (i.e. in individual thinking, text, pro- an argument presented to support a cl ad/or errors in reasoning within group i intent ing from analysis students can identify errors in reasonin students take various perspectives by students have used textual evidence to itiques of reasoning are viable and va e identification of common logical er Can make after monitoring studen g (Check all that apply) Developing (2) Helps students produce and defend a claim (assertion of truth or factual statement) by examining their own reasoning or the logic of presented information, processes,	cessing, procedures) aim interactions g or make and support a claim identifying the reasoning behind mult o support their claim id rors, how to support claims, use of r t evidence and determining how r Modify task Provide additional resources Applying (3) Helps students produce and defend a claim (assertion of truth or factual statement) by examining their own reasoning or the logic of presented information, processes, and procedures.	tiple esources, and/or many students Innovating (4) Based on student evidence, implements adaptations to achieve the desired		
 Analyze error Explain the one of the error Articulate sure Explanations Summarize Artifacts/sture Artifacts/	brs or informal fallad overall structure of a sipport for a claim ar is involve cultural co- new insights resulti dent work indicate s udent work indicate s al arguments and cr udent work indicate e ideas are related tations a teacher ne desired learnin groups resources Beginning (1) Uses strategy incorrectly or with parts	ue. Check all that apply.) ties (i.e. in individual thinking, text, pro- an argument presented to support a cl ad/or errors in reasoning within group i intent ing from analysis students can identify errors in reasonin students take various perspectives by students have used textual evidence to itiques of reasoning are viable and va e identification of common logical er can make after monitoring studen g (Check all that apply) Developing (2) Helps students produce and defend a claim (assertion of truth or factual statement) by examining their own reasoning or the logic of presented information, processes, and procedures, but less than the majority of students are displaying	cessing, procedures) aim interactions g or make and support a claim identifying the reasoning behind mult o support their claim id rors, how to support claims, use of r t evidence and determining how r Modify task Provide additional resources Applying (3) Helps students produce and defend a claim (assertion of truth or factual statement) by examining their own reasoning or the logic of presented information,	tiple esources, and/or many students Innovating (4) Based on student evidence, implements adaptations to achieve the desired effect in more than 90% of the student		
 Analyze error Explain the one of the explanations Explanations Summarize Artifacts/sture Artifacts/sture	brs or informal fallad overall structure of a sipport for a claim ar is involve cultural co- new insights resulti dent work indicate s udent work indicate s al arguments and cr udent work indicate e ideas are related tations a teacher ne desired learnin groups resources Beginning (1) Uses strategy incorrectly or with parts	ue. Check all that apply.) sies (i.e. in individual thinking, text, pro- an argument presented to support a cl ad/or errors in reasoning within group i intent ing from analysis students can identify errors in reasonin students take various perspectives by students have used textual evidence to ritiques of reasoning are viable and va e identification of common logical er can make after monitoring studen g (Check all that apply) Developing (2) Helps students produce and defend a claim (assertion of truth or factual statement) by examining their own reasoning or the logic of presented information, processes, and procedures, but less than the majority of students are displaying the desired effect in student	cessing, procedures) aim interactions g or make and support a claim identifying the reasoning behind mult o support their claim id rors, how to support claims, use of r t evidence and determining how r Modify task Provide additional resources Applying (3) Helps students produce and defend a claim (assertion of truth or factual statement) by examining their own reasoning or the logic of presented information, processes, and procedures. The desired effect is displayed in	tiple esources, and/or many students Innovating (4) Based on student evidence, implements adaptations to achieve the desired effect in more than 90% of the student evidence at the		

Helping Student	Helping Students Revise Knowledge						
Focus Statement: T	Focus Statement: Teacher helps students revise previous knowledge by correcting errors and misconceptions as well as						
adding new information.							
Desired Effect: Evidence (formative data) demonstrates students make additions, deletions, clarifications, or revisions to							
previous knowledge that deepen their understanding.							
Example Teacher In	structional Techniques	s (Check all that apply)					
□□ Ask students to state or record how hard they tried □□ Ask students to state or record what they might have done to enhance their learning							
\Box Utilize reflection activities to cultivate a growth mindset							
		examination of how deeper und	derstanding changed percep	tions of previous			
content							
-		how their understanding has cha	anged				
	identify alternative ways	•	nottorna agon in the content				
		and make generalizations about ries in their notes or digital reso	-	activities such as			
		similarities and differences					
□ □ Guide students in							
Example Teacher Te	echniques for Monitori	ng for Learning (Check all tha	t apply)				
	•••						
		ents deepen understanding by re		vising their			
knowledge	ork (Recording and Repre	esenting) to monitor that students	s deepen understanding by re	vising their			
0	lethods to monitor that st	udents deepen understanding by	v revisina their knowledae				
		nat students deepen understandi		e			
-	Example Student Evidence of Desired Effect (Percent of students who demonstrate achievement of the desired effect that						
students deepen understanding by revising their knowledge. Student evidence is obtained as the teacher uses a monitoring							
technique. Check all that apply.)							
	are clear about and what	t they are confused about					
	could have done to enha	-					
	ctions display a growth mi						
		reports, essay, notes, position pa					
		to information previously recorde	ed about content				
	errors or misconceptions a strate alternative ways to						
	,	and generalizations about patte	rns seen in the content				
□ Reflections show	clarification in thinking or	processing					
	Example Adaptations a teacher can make after monitoring student evidence and determining how many students						
demonstrate the desired learning (Check all that apply)							
D / /							
□ Reteach or use a new teacher technique □ Modify task							
	□□ Utilize peer resources □□ Provide additional resources						
Not Using (0)	Beginning (1)	Developing (2)	Applying (3)	Innovating (4)			
Strategy was called	Uses strategy	Engages students in	Engages students in	Based on student			
for but not	incorrectly or with	revision of previous	revision of previous	evidence,			
exhibited.	parts missing.	knowledge by correcting	knowledge by correcting	implements			
		errors and misconceptions	errors and	adaptations to			

as well as adding new

displaying the desired

critical content.

information, but less than

the majority of students are

effect in student evidence

at the taxonomy level of the

misconceptions as well

The desired effect is

displayed in the majority

of student evidence at the taxonomy level of the critical content.

as adding new

information.

achieve the desired

effect in more than

90% of the student

taxonomy level of the

evidence at the

critical content.

Helping Students Engage in Cognitively Complex Tasks Focus Statement: Teacher coaches and supports students in complex tasks that require experimenting with the use of their knowledge by generating and testing a proposition, a theory, and/or a hypothesis. Desired Effect: Evidence (formative data) demonstrates students prove or disprove the proposition, theory, or hypothesis. Example Teacher Instructional Techniques (Check all that apply) □□ Based on the prior content and learning, model, coach, and support the process of generating and testing A proposition A proposed theory A hypothesis □ Provide prompt(s) for students to experiment with their own thinking □ □ Observe, coach, and support productive student struggle □ Ask students to design how they will examine and analyze the strength of support for testing their proposition, theory, or hypothesis □ □ Coach students to persevere with the complex task D Engage students with an explicit decision-making, problem-solving, experimental inquiry, or investigation task that requires them to Generate conclusions Identify common logical errors Present and support propositions, theories, or hypotheses Navigate digital and traditional resources Example Teacher Techniques for Monitoring for Learning (Check all that apply) □ Use a Group Activity to monitor that students prove or disprove the proposition, theory or hypothesis □ Use Student Work (Recording and Representing) to monitor that students prove or disprove the proposition, theory, or hypothesis □ Use Questioning Sequences to monitor that students prove or disprove the proposition, theory, or hypothesis Example Student Evidence of Desired Effect (Percent of students who demonstrate achievement of the desired effect that students prove or disprove the proposition, theory, or hypothesis. Student evidence is obtained as the teacher uses a monitoring technique. Check all that apply.) □ Explain the proposition, theory, or hypothesis they are testing □ Present evidence to explain whether their proposition, theory, or hypothesis was confirmed or disconfirmed and support their explanation □ □ Justify the process used to support the proposition, theory, or hypothesis □ □ Precisely explain perseverance with the task with reasoning and conclusions □□ Artifacts/student work indicate that while engaged in generating and testing a proposition, proposed theory, or hypothesis, students can Generate conclusions Identify common logical errors • Present and support the proposition, theory, or hypothesis Navigate digital and traditional resources Identify how multiple ideas are related Example Adaptations a teacher can make after monitoring student evidence and determining how many students demonstrate the desired learning (Check all that apply)

Modify task
 Provide additional resources

□□ Reorganize groups □□ Utilize peer resources

Not Using (0)	Beginning (1)	Developing (2)	Applying (3)	Innovating (4)
Strategy was called for but not exhibited.	Uses strategy incorrectly or with parts missing.	Coaches and supports students in complex tasks that require experimenting with the use of their knowledge by generating and testing a proposition, a theory and/or a hypothesis, but less than the majority of students are displaying the desired effect in student evidence at the taxonomy level of the critical content.	Coaches and supports students in complex tasks that require experimenting with the use of their knowledge by generating and testing a proposition, a theory, and/or a hypothesis. The desired effect is displayed in the majority of student evidence at the taxonomy level of the critical content.	Based on student evidence, implements adaptations to achieve the desired effect in more than 90% of the student evidence at the taxonomy level of the critical content.

Using Formative Assessment to Track Progress

Focus Statement: Teacher uses formative assessment to facilitate tracking of student progress on one or more learning targets.

Desired Effect: Evidence (formative data) demonstrates students identify their current level of performance as it relates to standards-based learning targets embedded in the performance scale.

Example Teacher Instructional Techniques (Check all that apply)

□□ Help students track their individual progress toward the learning target (i.e. charts, graphs, data notebooks, etc.)

□ Ask students to explain their progress toward the learning target

□□ Ask students to provide evidence of their progress toward the learning target

□□ Facilitate individual conferences regarding use of data to track progress

Use formative measures to chart individual and/or class progress towards learning targets using a performance scale

□□ Use formative assessment that reflects awareness of cultural differences represented in the classroom

Example Student Evidence of Desired Effect (Percent of students that demonstrate achievement of the desired effect that students identify their current level of performance. Student evidence is obtained during group activities and/or student work. Check all that apply.)

□□ Systematically update their status on the learning targets using a chart, graph, or data notebook

Describe their status relative to learning targets using the scale (e.g. exit ticket, summary, etc.)

Individual conferences document that students provide artifacts and data regarding their progress toward learning targets

Demonstrate autonomy in providing evidence of progress on learning targets

□ Responses to formative assessment may involve cultural content

Example Adaptations a teacher can make after monitoring student evidence and determining how many students demonstrate the desired effect (Check all that apply)

□ □ Utilize peer resources

□ □ Modify task

□ □ Provide additional resources

Not Using (0)	Beginning (1)	Developing (2)	Applying (3)	Innovating (4)
Strategy was called for but not exhibited.	Uses strategy incorrectly or with parts missing.	Uses formative assessment to facilitate tracking of student progress on one or more learning targets, but less than the majority of students are displaying the desired effect.	Uses formative assessment to facilitate tracking of student progress on one or more learning targets. The desired effect is displayed in the majority of students.	Based on student evidence, implements adaptations to achieve the desired effect by more than 90% of the students.

Providing Feedback and Celebrating Progress
Focus Statement: Teacher provides feedback to students regarding their formative and summative progress as it relates to
learning targets and/or unit goals.
Desired Effect: Evidence (formative data) demonstrates students continue learning and making progress towards learning
targets as a result of receiving feedback.
Example Teacher Instructional Techniques (Check all that apply)
 Provide specific feedback to students regarding formative and/or summative data as it relates to learning targets Celebrate individual student progress when formative/summative data indicate gains in achieving learning targets Celebrate as groups make progress toward learning targets Implement a systematic, ongoing process to provide feedback Use a variety of ways to celebrate progress toward learning targets (not general praise) Show of hands Certificate of success Parent notification Round of applause
Academic praise
Digital media
□□ Ensure celebrations involve culturally relevant components
□□ Ask students to explain how they use feedback
□□ Ask students how celebrations encourage them to continue learning
Example Student Evidence of Desired Effect (Percent of students that demonstrate achievement of the desired effect that students continue learning and make progress towards learning targets. Student evidence is obtained during group activities and/or student work. Check all that apply.)
Show signs of pride regarding their accomplishments in the class (e.g. body language, work production, quality of work, etc.)
□□ Show signs of pride regarding development of mathematical practices
□□ Initiate celebration of individual success, group success, and that of the whole class
□□ Use feedback to revise or update work to help meet their learning target
□□ Surveys indicate students want to continue making progress □□ Actions and responses indicate the teacher is equitable in providing feedback and/or celebrating progress
Example Adaptations a teacher can make after monitoring student evidence and determining how many students
demonstrate the desired effect (Check all that apply)
Itilize new methods to celebrate success

□ Utilize new methods to celebrate success □ Provide additional opportunities to give feedback

Not Using (0)	Beginning (1)	Developing (2)	Applying (3)	Innovating (4)
Strategy was called for but not exhibited.	Uses strategy incorrectly or with parts missing.	Provides feedback to students regarding their formative and summative progress as it relates to learning targets and/or unit goals, but less than the majority of students are displaying the desired effect.	Provides feedback to students regarding their formative and summative progress as it relates to learning targets and/or unit goals. The desired effect is displayed in the majority of students.	Based on student evidence, implements adaptations to achieve the desired effect by more than 90% of the students.

Organizing Students to Interact with Content
Focus Statement: Teacher organizes students into appropriate groups to facilitate the learning of content.
Desired Effect: Evidence (formative data) demonstrates students process content (i.e. new, going deeper, cognitively
complex) as a result of group organization.
Example Teacher Instructional Techniques (Check all that apply)
 Establish routines for student grouping and interaction for the expressed purpose of processing content Provide guidance regarding group interactions and critiquing the reasoning of others Provide guidance on one or more cognitive skills appropriate for the lesson Utilize assignments or tasks at the appropriate taxonomy level of content Provide guidance on one or more conative skills Becoming aware of the power of interpretations Avoiding negative thinking Taking various perspectives Interacting responsibly Handling controversy and conflict resolution Organize students into ad hoc groups during individual lessons (i.e. use techniques to ensure equity)
□□ Use various group processes and activities to reflect the taxonomy level of the learning targets
Example Student Evidence of Desired Effect (Percent of students that demonstrate achievement of the desired effect that students process content as a result of group organization. Student evidence is obtained during group activities and/or student work. Check all that apply.)
 Work within groups with an organized purpose Exhibit awareness of the power of interpretations Avoid negative thinking Take various perspectives Interact responsibly and respectfully critique the reasoning of others Appear to know how to handle controversy and conflict resolution Actively ask and answer questions about the content (i.e. assignments or tasks) Add their perspectives to discussions Generate clarifying questions about the content Explain individual student and/or group thinking about the content Take responsibility for the learning of peers
demonstrate the desired effect (Check all that apply)

□□ Reorganize groups □□ Utilize peer resources □ □ Modify task □ □ Provide additional resources

Not Using (0)	Beginning (1)	Developing (2)	Applying (3)	Innovating (4)
Strategy was called for but not exhibited.	Uses strategy incorrectly or with parts missing.	Organizes students into appropriate groups to facilitate the processing of content, but less than the majority of students are displaying the desired effect.	Organizes students into appropriate groups to facilitate the processing of content. The desired effect is displayed in the majority of students.	Based on student evidence, implements adaptations to achieve the desired effect by more than 90% of the students.

Establishing and Acknowledging Adherence to Rules and Procedures
Focus Statement: Teacher establishes classroom rules and procedures that facilitate students working cooperatively and
acknowledge students who adhere to rules and procedures.
Desired Effect: Evidence (formative data) demonstrates students know and follow classroom rules and procedures (to
facilitate learning) as a result of teacher acknowledgment.
Example Teacher Instructional Techniques (Check all that apply)
 Involve students in designing classroom routines and procedures to develop a culturally responsive classroom Actively teach student self-regulation strategies Use classroom meetings to review and process rules and procedures to ensure equity
□ Remind students of rules and procedures
□□ Ask students to restate or explain rules and procedures
□□ Provide cues or signals when a rule or procedure should be used
□□ Physically occupy all quadrants of the room
□□ Scan the entire room, making eye contact with each student
□ Recognize potential sources of disruption and deal with them immediately □ Proactively address inflammatory situations
□ Consistently exhibit "withitness" behaviors
□ Recognize and/or acknowledge students or groups who follow rules and procedures
□ Organize physical layout of the classroom to facilitate work in groups and easy access to materials
Example Student Evidence of Desired Effect (Percent of students that demonstrate achievement of the desired effect that students know and follow classroom rules and procedures. Student evidence is obtained during group activities and/or student work. Check all that apply.)
□□ Follow clear routines during class
□ Explain classroom rules and procedures
□ Describe the classroom as an orderly and safe environment
□ Recognize cues and signals by the teacher
□ Self-regulate behavior while working individually
□□ Self-regulate behavior while working in groups □□ Recognize that the teacher is aware of their behavior
\Box Interact responsibly with teacher and other students
\Box Explain how the individuality of each student is honored in the classroom
□ Describe the teacher as fair and responsive to individual students
□□ Describe the teacher as "aware of what is going on" or "has eyes on the back of his/her head"
□ Respond appropriately to teacher direction and/or guidance regarding rules and procedures
□ Move purposefully about the classroom and efficiently access materials
Example Adaptations a teacher can make after monitoring student evidence and determining how many students demonstrate the desired effect (Check all that apply)
□
□ □ Seek additional student input
□ Reorganize physical layout of the classroom

Not Using (0)	Beginning (1)	Developing (2)	Applying (3)	Innovating (4)
Strategy was called for but not exhibited.	Uses strategy incorrectly or with parts missing.	Establishes classroom rules and procedures that facilitate students working cooperatively and acknowledge students who adhere to rules and procedures, but less than the majority of students are displaying the desired effect.	Establishes classroom rules and procedures that facilitate students working cooperatively and acknowledge students who adhere to rules and procedures. The desired effect is displayed in the majority of students.	Based on student evidence, implements adaptations to achieve the desired effect by more than 90% of the students.

Using Engagement Strategies				
Focus Statement: Teacher uses engagement strategies to engage or re-engage students with the content.				
Desired Effect: Evidence (formative data) demonstrates students engage or re-engage as a result of teacher action.				
Example Teacher Instructional Techniques (Check all that apply)				
 Take action or use specific strategies to re-engage students Use academic games Manage response rates Use physical movement Maintain a lively pace Use crisp transitions from one activity to another Demonstrate intensity and enthusiasm for the content Use friendly controversy Provide opportunities for students to talk about themselves as it relates to the content (i.e. incorporate cultural connections) Present unusual or intriguing information about the content 				
Example Student Evidence of Desired Effect (Percent of students that demonstrate achievement of the desired effect that students engage or re-engage as a result of teacher action. Student evidence is obtained during group activities and/or student work. Check all that apply.)				
 Behaviors show awareness that the teacher is noticing students' level of engagement Behaviors show the engagement strategy increases engagement Student-centered tasks and processes produce high levels of engagement Talk with groups or in response to questions is focused on critical content Engage in the critical content with enthusiasm Self-regulate engagement and engagement of peers Actions show students are motivated by the teacher Multiple students or the entire class respond to questions posed by the teacher Artifacts/student work indicate students are engaged in the critical content 				
□□ Vary engagement technique □□ Utilize peer resources □□ Reorganize groups □□ Vary resources □□ Modify task □□ Vary resources				

Not Using (0)	Beginning (1)	Developing (2)	Applying (3)	Innovating (4)
Strategy was called for but not exhibited.	Uses strategy incorrectly or with parts missing.	Uses engagement strategies to engage or re-engage students with the content, but less than the majority of students are displaying the desired effect.	Uses engagement strategies to engage or re- engage students with the content. The desired effect is displayed in the majority of students.	Based on student evidence, implements adaptations to achieve the desired effect in more than 90% of the students.

Establishing and Maintaining Effective Relationships in a Student--Centered Classroom

Focus Statement: Teacher behaviors foster a sense of classroom community by acknowledgement and respect for the diversity of each student.

Desired Effect: Evidence (student action) shows students feel valued and part of the classroom community.

Example Teacher Instructional Techniques (Check all that apply)

□□ Encourage students to share their thinking and perspectives

□ Seek student input regarding classroom activities and culture

Relate content-specific knowledge to personal aspects of students' lives

Discuss with students about topics in which they are interested

Discuss equity and individual needs of students

□□ Use student input and feedback to maintain an academic focus on rigor

□ □ Build student interests into lessons (i.e. incorporate cultural connections)

□□ Use students' personal interests to highlight or reinforce conative skills (e.g. cultivating a growth mindset)

Compliment students regarding academic and personal accomplishments

□□ Engage in conversations with students about events in their lives outside of school

□□ When appropriate, use humor and/or playful dialogue with students

□□ Use nonverbal signals (e.g. smile, nod, "high five", pat on shoulder, thumbs up, fist bump, silent applause, eye contact, etc.)

□ □ Remain calm in response to inflammatory situations

□□ Interact with each student in the same calm and controlled fashion

□ Remain objective and in control by not demonstrating personal offense at student misconduct

Celebrate students' individual diversity, uniqueness, and cultural traditions

Example Student Evidence of Desired Effect (Percent of students that demonstrate achievement of the desired effect that their actions show they feel valued and part of the classroom community. Student evidence is obtained during group activities and/or student work. Check all that apply.)

□□ Change behavior when the teacher demonstrates understanding of their interests and diverse backgrounds

Demonstrate verbal and nonverbal behaviors that indicate they feel accepted by their teacher

□ □ Respond positively to verbal interactions with the teacher

□ □ Respond positively to nonverbal interactions with the teacher

□ □ Readily share their perspectives and thinking with the teacher

Describe their teacher as respectful and responsive to the diverse needs of each student

□ □ Actions show students trust the teacher to advocate for them

 $\hfill\square$ Contribute to a positive classroom community through interactions with peers

Example Adaptations a teacher can make after monitoring student evidence and determining how many students demonstrate the desired effect (Check all that apply)

□□ Seek additional input from students

□ □ Seek additional resources for self and students

□ □ Utilize peer resources

Not Using (0)	Beginning (1)	Developing (2)	Applying (3)	Innovating (4)
Strategy was called for but not exhibited.	Uses strategy incorrectly or with parts missing.	Teacher behaviors foster a sense of classroom community by acknowledgement and respect for the diversity of each student, but less than the majority of students are displaying the desired effect.	Teacher behaviors foster a sense of classroom community by acknowledgement and respect for the diversity of each student. The desired effect is displayed in the majority of students.	Based on student evidence, implements adaptations to achieve the desired effect by more than 90% of the students.

Communicating High Expectations for Each Student to Close the Achievement Gap
Focus Statement: Teacher exhibits behaviors that demonstrate high expectations for each student to achieve academic
success.
Desired Effect: Evidence (student surveys, interviews, work) shows the teacher expects each student to perform at their
highest level of academic success.
Example Teacher Instructional Techniques (Check all that apply)
□□ Use methods to ensure each student is held responsible for participation in classroom activities
□□ Chart questioning patterns to ensure each student is asked questions with the same frequency
□ Track grouping patterns to ensure each student has the opportunity to work and interact with other students
□ Does not allow negative or sarcastic comments about any student
□ Identify students for whom expectations are different and the various ways in which these students have been treated differently
□ Provide students with strategies to avoid negative thinking about one's thoughts and actions
□ Ask questions of each student at the same rate and frequency
□ Ask complex questions of each student that require conclusions at the same rate and frequency
□ Rephrase questions for each student when they provide an incorrect answer
□ Probe each student to provide evidence of their conclusions
□ Ask each student to examine the sources of their evidence
□□ Allow students who become frustrated during questioning to collect their thoughts and have an opportunity to answer at a
later point in the lesson
□ Probe each student to further explain their answers when they are incorrect □ Require perseverance and productive struggle in solving problems and overcoming obstacles
Example Student Evidence of Desired Effect (Percent of students that demonstrate achievement of the desired effect that
their teacher expects each student to perform at their highest level of academic success. Student evidence is obtained during
group activities and/or student work. Check all that apply.)
group douvidos dita/or stadont work. Onosk dir trat apply.)
□ □ Treat each other with respect
□ Actions show students avoid negative thinking about personal thoughts and actions
□ Respond to difficult questions
□□ Take risks by offering incorrect or alternative answers
□ Participate in classroom activities and discussions
□□ Artifacts/student work show the teacher won't "let you off the hook" or "won't give up on you"
□□ Artifacts/student work show the teacher holds each student to the same level of expectancy as others for drawing
conclusions and providing sources of evidence
□ Model teacher behaviors that show care and respect for each classmate
□ Demonstrates perseverance and productive struggle in solving problems and overcoming obstacles Example Adaptations a teacher can make after monitoring student evidence and determining how many students
demonstrate the desired effect (Check all that apply)
demonstrate the desired eneod (Oneok an that apply)
□ Modify questioning techniques and patterns
□ Reorganize seating patterns and groups
□ Reflect on student interactions and change teacher behaviors

Not Using (0)	Beginning (1)	Developing (2)	Applying (3)	Innovating (4)
Strategy was called for but not exhibited.	Uses strategy incorrectly or with parts missing.	Exhibits behaviors that demonstrate high expectations for each student to achieve academic success, but less than the majority of students are displaying the desired effect.	Exhibits behaviors that demonstrate high expectations for each student to achieve academic success. The desired effect is displayed in the majority of students.	Based on student evidence, implements adaptations to achieve the desired effect by more than 90% of the students.

Adhering to School/District Policies and Procedures

Focus Statement: Teacher adheres to school and district policies and procedures.

Desired Effect: Teacher adheres to school and district rules and procedures.

Example Teacher Evidence (Check all that apply)

- □ □ Performs assigned duties
- □□ Fulfills responsibilities in a timely manner
- □ Follows policies, regulations, and procedures (e.g. bullying, HR plans, sexual harassment, etc.)
- □□ Maintains accurate records (e.g. student progress, attendance, parent conferences, etc.)
- D Understands legal issues related to colleagues, students, and families (e.g. cultural, special needs, equal rights, etc.)
- $\Box \Box$ Maintains confidentiality of colleagues, students, and families
- □ □ Advocates for equality for each student
- Demonstrates personal integrity and ethics
- □□ Uses social media appropriately

Not Using (0)	Beginning (1)	Developing (2)	Applying (3)	Innovating (4)
Makes no attempt to adhere to school and district policies and procedures.	Inconsistently adheres to school and district policies and procedures.	Adheres to school and district policies and procedures.	Adheres to school and district policies and procedures and articulates how they adhere to school and district policies and procedures.	Helps others by sharing evidence of how to support school and district policies and procedures.

Maintaining Expertise in Content and Pedagogy

Focus Statement: Teacher continually deepens knowledge in content (subject area) and classroom instructional strategies (pedagogy).

Desired Effect: Teacher provides evidence of developing expertise in content area and classroom instructional strategies.

Example Teacher Evidence (Check all that apply)

- □ □ Participates in professional development opportunities
- Demonstrates content expertise and knowledge in the classroom
- □ □ Seeks mentorship from subject area experts
- □ □ Seeks mentorship from highly effective teachers
- □□ Actively seeks help and input from appropriate school personnel to address issues that impact instruction
- Demonstrates a growth mindset and/or seeks feedback
- □□ Implements a deliberate practice or professional growth plan
- □□ Seeks innovative ways to improve student achievement
- □ Gathers and keeps evidence of the effects of specific classroom strategies and behaviors on specific categories of students (i.e., different socio-economic groups, different ethnic groups)
- □□ Uses a reflection process for analysis of specific strengths and weaknesses of individual lessons and units
- □□ Uses a reflection process for analysis of specific instructional strengths and weaknesses
- Explains the differential effects of specific classroom strategies on closing the achievement gap
- □ Seeks opportunities to develop deeper understanding of cultural responsiveness
- □ Uses formative and summative data to make instructional planning decisions
- Teacher observational data is correlated to student achievement data
- □□ Identifies specific areas of strengths and weaknesses within instructional strategies or conditions for learning
- E Keeps track of identified focus areas for improvement within instructional strategies or conditions for learning

Not Using (0)	Beginning (1)	Developing (2)	Applying (3)	Innovating (4)
Makes no attempt to deepen knowledge in content area and classroom instructional strategies.	Attempts to deepen knowledge in content area and classroom instructional strategies.	Continually deepens knowledge in content (subject area) and classroom instructional strategies (pedagogy).	Continually deepens knowledge in content and classroom instructional strategies and provides evidence of developing expertise in content area and classroom instructional strategies.	Helps others by sharing evidence of how to develop expertise in content area and classroom instructional strategies.

Promoting Teacher Leadership and Collaboration Focus Statement: Teacher promotes teacher leadership and a culture of collaboration. Desired Effect: Teacher provides evidence of teacher leadership and promoting a school-wide culture of professional learning. Example Teacher Evidence (Check all that apply) Contributes and shares expertise and new ideas with colleagues to enhance student learning in formal and informal ways □□ Serves as an appropriate role model (i.e. mentor, coach, presenter, researcher) regarding specific classroom strategies and behaviors Documents specific situations of mentoring other teachers Up Works cooperatively with appropriate school personnel to address issues that impact student learning □□ Accesses available expertise and resources to support students' learning needs □□ Promotes positive conversations and interactions with teachers and colleagues □ Fosters collaborative partnerships with parents to enhance student success in a manner that demonstrates integrity, confidentiality, respect, flexibility, fairness, and trust □□ Encourages parent involvement in classroom and school activities Demonstrates awareness and sensitivity to social, cultural, and diverse needs of families □□ Uses multiple means and modalities to communicate with families □□ Seeks a role and participates in Professional Learning Community meetings

 $\hfill\square$ Serves as a student advocate in the classroom, school, and community

□□ Participates in school and community activities as appropriate to support students and families

Serves on school and district-level committees

□□ Works to achieve school and district improvement goals

Not Using (0)	Beginning (1)	Developing (2)	Applying (3)	Innovating (4)
Makes no attempt to promote teacher leadership and a culture of collaboration.	Attempts to promote teacher leadership and a culture of collaboration.	Promotes teacher leadership and a culture of collaboration.	Promotes teacher leadership and a culture of collaboration and provides evidence of promoting leadership as a teacher and promoting a school-wide culture of professional learning.	Helps others by sharing evidence of how to promote teacher leadership and a culture of collaboration.

Appendix C – Student Performance Measures

Student Performance Measures

Student Performance Measure:

The table below displays a list of courses, associated assessment, and student growth calculation method, respectfully. Additionally, teachers and principals shall refer to the SDOC created Course & Assessment List which is housed on the SDOC website and can be easily accessed through the following link: <u>Professional Development / Employee Evaluation Systems (osceolaschools.net)</u>

Course				
Number	Course Name	Level	Associated Exam	Evaluation
100000			Pre/Post Test -	
100060	M/J INTRO ART HIST	Middle	Teacher/Principal Selected	Pre / Post
100300	AP ART HIST	High	AP ART HIST Exam	District
101005		N 41 1 11	Pre/Post Test -	
101005	M/J EXPLORING 2D ART	Middle	Teacher/Principal Selected	Pre / Post
101010	M/J 2-D STUDIO ART 1	Middle	Pre/Post Test - Teacher/Principal Selected	Pre / Post
			Pre/Post Test -	
101020	M/J 2-D STUDIO ART 2	Middle	Teacher/Principal Selected	Pre / Post
			Pre/Post Test -	
101026	M/J 2D STUDIO ART 3	Middle	Teacher/Principal Selected	Pre / Post
			Pre/Post Test -	
101040	M/J 3-D STUDIO ART 1	Middle	Teacher/Principal Selected	Pre / Post
			Pre/Post Test -	
101100	M/J Visual Art 1	Middle	Teacher/Principal Selected	Pre / Post
101110		N 41 1 11	Pre/Post Test -	
101110	M/J Visual Art 2	Middle	Teacher/Principal Selected	Pre / Post
101120			Pre/Post Test -	
101120	M/J Visual Art 3	Middle	Teacher/Principal Selected	Pre / Post
101200		High	Pre/Post Test -	Pre / Post
101300	2-D STUDIO ART 1	High	Teacher/Principal Selected	Pre / Post
101310	2-D STUDIO ART 2	High	Pre/Post Test - Teacher/Principal Selected	Pre / Post
101310	2-D STUDIO ANT 2	High		FIE / FOSL
101320	2-D STUDIO ART 3 HON	High	Pre/Post Test - Teacher/Principal Selected	Pre / Post
101520	2 D STODIO AIXI STION	i iigii	Pre/Post Test -	110 / 1030
101330	3-D STUDIO ART 1	High	Teacher/Principal Selected	Pre / Post
101000	0001001074411		Pre/Post Test -	11071000
101340	3-D STUDIO ART 2	High	Teacher/Principal Selected	Pre / Post
		0	Pre/Post Test -	
101440	FIN CFT STUD ART 1	High	Teacher/Principal Selected	Pre / Post
			Pre/Post Test -	
102040	M/J CREATIVE PHOTO 1	Middle	Teacher/Principal Selected	Pre / Post
			Pre/Post Test -	
102300	CERAM/POT 1	High	Teacher/Principal Selected	Pre / Post
			Pre/Post Test -	
102310	CERAM/POT 2	High	Teacher/Principal Selected	Pre / Post
			Pre/Post Test -	
102320	CERAM/POT 3 HON	High	Teacher/Principal Selected	Pre / Post
			Pre/Post Test -	
103000	M/J DIG ART & DES 1	Middle	Teacher/Principal Selected	Pre / Post
	/		Pre/Post Test -	_ /_
103020	M/J DIG ART DESIGN 3	Middle	Teacher/Principal Selected	Pre / Post
104300	AP ART/DRAW PORT	High	AP ART/DRAW PORT Exam	District
1010-5			Pre/Post Test -	
104340	DRAW 1	High	Teacher/Principal Selected	Pre / Post

Course Number	Course Name	Level	Associated Exam	Evaluation
			Pre/Post Test -	
104350	DRAW 2	High	Teacher/Principal Selected	Pre / Post
			Pre/Post Test -	
104360	DRAW 3 HON	High	Teacher/Principal Selected	Pre / Post
104390	PAINT 3 HON	High	Pre/Post Test - Teacher/Principal Selected	Pre / Post
104410	FIG DRAW	High	Pre/Post Test - Teacher/Principal Selected	Pre / Post
107440	VISUAL TECH 1	High	Pre/Post Test - Teacher/Principal Selected	Pre / Post
107450	VISUAL TECH 2	High	Pre/Post Test - Teacher/Principal Selected	Pre / Post
107460	VISUAL TECH 3 HON	High	Pre/Post Test - Teacher/Principal Selected	Pre / Post
108310	CREATIVE PHOTO 1	High	Pre/Post Test - Teacher/Principal Selected	Pre / Post
108320	CREATIVE PHOTO 2	High	Pre/Post Test - Teacher/Principal Selected	Pre / Post
108330	CREATIVE PHOTO 3 HON	High	Pre/Post Test - Teacher/Principal Selected	Pre / Post
108370	DIGITAL ART IMG 1	High	Pre/Post Test - Teacher/Principal Selected	Pre / Post
		0	Pre/Post Test -	·
109320	PORT DEV: 2D DES HON	High	Teacher/Principal Selected	Pre / Post
109350	AP STUDIO/2-D	High	AP STUDIO/2-D Exam	District
109360	AP STUDIO/3-D	High	AP STUDIO/3-D Exam	District
110300	PRINTMG 1	High	Pre/Post Test - Teacher/Principal Selected	Pre / Post
111310	SCULPT 1	High	Pre/Post Test - Teacher/Principal Selected	Pre / Post
111320	SCULPT 2	High	Pre/Post Test - Teacher/Principal Selected	Pre / Post
114815	IB VISUAL ARTS 1	High	Pre/Post Test - Teacher/Principal Selected	Pre / Post
114835	IB VISUAL ARTS 3	High	IB Visual Arts HL Exam	District
200000	M/J COMP SCI DISC	Middle	SSA	District
200010	M/J Computer Science Discoveries 1	Middle	Pre/Post Test - Teacher/Principal Selected	Pre / Post
200320	AP CPTR SCI A	High	AP CPTR SCI A Exam	District
200335	AP COMPUTER SCI PRIN	High	AP COMPUTER SCI PRIN EXAM	District

Course Number	Course Name	Level	Associated Exam	Evaluation
200800	IB COMPTR STUDIES 1	High	Pre/Post Test - Teacher/Principal Selected	Pre / Post
300000	M/J DANCE 1	Middle	Pre/Post Test - Teacher/Principal Selected	Pre / Post
300010	M/J DANCE 2	Middle	Pre/Post Test - Teacher/Principal Selected	Pre / Post
300020	M/J DANCE 3	Middle	Pre/Post Test - Teacher/Principal Selected	Pre / Post
300100	M/J Introduction to Dance Techniques	middle	Pre/Post Test - Teacher/Principal Selected	Pre / Post
300305	INTRO TO DANCE	High	Pre/Post Test - Teacher/Principal Selected	Pre / Post
300310	DANCE TECNQS 1	High	Pre/Post Test - Teacher/Principal Selected	Pre / Post
300320	DANCE TECHNQS 2	High	Pre/Post Test - Teacher/Principal Selected	Pre / Post
300330	DANCE TECHNQS 3 HON	High	Pre/Post Test - Teacher/Principal Selected	Pre / Post
300334	DANCE TECHNQS 4 HON	High	Pre/Post Test - Teacher/Principal Selected	Pre / Post
300380	DANCE CHOR PERF 1	High	Pre/Post Test - Teacher/Principal Selected	Pre / Post
300400	DANCE REPERT 1	High	Pre/Post Test - Teacher/Principal Selected	Pre / Post
300410	DANCE REPERT 2	High	Pre/Post Test - Teacher/Principal Selected	Pre / Post
300420	DANCE REPERT 3 HON	High	Pre/Post Test - Teacher/Principal Selected	Pre / Post
300430	DANCE REPERT 4 HON	High	Pre/Post Test - Teacher/Principal Selected	Pre / Post
300655	IB DANCE 1	High	Pre/Post Test - Teacher/Principal Selected	Pre / Post
300670	IB DANCE 3	High	IB Dance HL Exam	District
400000	M/J THEATRE 1	Middle	Pre/Post Test - Teacher/Principal Selected	Pre / Post
400010	M/J THEATRE 2	Middle	Pre/Post Test - Teacher/Principal Selected	Pre / Post
400020	M/J THEATRE 3	Middle	Pre/Post Test - Teacher/Principal Selected	Pre / Post
400030	M/J THEATRE 4	Middle	Pre/Post Test - Teacher/Principal Selected	Pre / Post

Course Number	Course Name	Level	Associated Exam	Evaluation
400035	M/J Basic Theatre	Middle	Pre/Post Test - Teacher/Principal Selected	Pre / Post
400040	M/J Acting 1	Middle	Pre/Post Test - Teacher/Principal Selected	Pre / Post
400045	M/J Acting 2	Middle	Pre/Post Test - Teacher/Principal Selected	Pre / Post
400100	M/J INTRO TECH THEA	Middle	Pre/Post Test - Teacher/Principal Selected	Pre / Post
400110	M/J TECH THEA DE&PR	Middle	Pre/Post Test - Teacher/Principal Selected	Pre / Post
400200	M/J MUSICAL THEAT 1	Middle	Pre/Post Test - Teacher/Principal Selected	Pre / Post
400205	M/J MUSICAL THEAT 2	Middle	Pre/Post Test - Teacher/Principal Selected	Pre / Post
400310	THEATRE 1	High	Pre/Post Test - Teacher/Principal Selected	Pre / Post
400320	THEATRE 2	High	Pre/Post Test - Teacher/Principal Selected	Pre / Post
400330	THEATRE 3 HON	High	Pre/Post Test - Teacher/Principal Selected	Pre / Post
400340	THEATRE 4 HON	High	Pre/Post Test - Teacher/Principal Selected	Pre / Post
400350	THEA HIST LIT 1	High	Pre/Post Test - Teacher/Principal Selected	Pre / Post
400370	ACTING 1	High	Pre/Post Test - Teacher/Principal Selected	Pre / Post
400380	ACTING 2	High	Pre/Post Test - Teacher/Principal Selected	Pre / Post
400390	ACTING 3	High	Pre/Post Test - Teacher/Principal Selected	Pre / Post
400400	ACTING 4 HON	High	Pre/Post Test - Teacher/Principal Selected	Pre / Post
400407	TECH THE D/P SCEN PR	High	Pre/Post Test - Teacher/Principal Selected	Pre / Post
400409	TECH THE D/P CMH	High	Pre/Post Test - Teacher/Principal Selected	Pre / Post
400410	TECH THEA DES&PROD 1	High	Pre/Post Test - Teacher/Principal Selected	Pre / Post
400420	TECH THEA DES&PROD 2	High	Pre/Post Test - Teacher/Principal Selected	Pre / Post
400430	TECH THEA DES&PROD 3	High	Pre/Post Test - Teacher/Principal Selected	Pre / Post

Course Number	Course Name	Level	Associated Exam	Evaluation
	TECH THEA		Pre/Post Test -	
400440	DES&PROD4H	High	Teacher/Principal Selected	Pre / Post
400500	THEA DIR & ST MAN 1	High	Pre/Post Test - Teacher/Principal Selected	Pre / Post
400510	THEA DIR & ST MAN 2H	High	Pre/Post Test - Teacher/Principal Selected	Pre / Post
400660	THEA CIN & FILM PROD	High	Pre/Post Test - Teacher/Principal Selected	Pre / Post
400700	MUSIC THEATRE 1	High	Pre/Post Test - Teacher/Principal Selected	Pre / Post
400710	MUSIC THEATRE 2	High	Pre/Post Test - Teacher/Principal Selected	Pre / Post
400720	MUSIC THEATRE 3	High	Pre/Post Test - Teacher/Principal Selected	Pre / Post
400830	IB THEATRE 3	High	IB Theatre HL Exam	District
500000	M/J PERS CAR SCH 1	Middle	Pre/Post Test - Teacher/Principal Selected	Pre / Post
500002	M/J PERS CAR SCH C/P	Middle	Pre/Post Test - Teacher/Principal Selected	Pre / Post
500300	EXEC INTERN 1	High	None Required	N/A
500310	EXEC INTERN 2	High	None Required	N/A
500320	EXEC INTERN 3	High	None Required	N/A
500330	EXEC INTERN 4	High	None Required	N/A
500500	PERS,CAR,SCH DEV 1	High	Pre/Post Test - Teacher/Principal Selected	Pre / Post
500510	PERS,CAR,SCH DEV 2	High	Pre/Post Test - Teacher/Principal Selected	Pre / Post
500520	PERS,CAR,SCH DEV 3	High	Pre/Post Test - Teacher/Principal Selected	Pre / Post
500530	PERS,CAR,SCH DEV 4	High	Pre/Post Test - Teacher/Principal Selected	Pre / Post
700030	M/J IB MYP INT FLNG1	Middle	Pre/Post Test - Teacher/Principal Selected	Pre / Post
701320	FRENCH 1	High	Pre/Post Test - Teacher/Principal Selected	Pre / Post
701330	FRENCH 2	High	Pre/Post Test - Teacher/Principal Selected	Pre / Post
701340	FRENCH 3 HON	High	Pre/Post Test - Teacher/Principal Selected	Pre / Post
701800	FL PRE-IB FRENCH 1	High	Pre/Post Test - Teacher/Principal Selected	Pre / Post

Course Number	Course Name	Level	Associated Exam	Evaluation
			Pre/Post Test -	
701810	FL PRE-IB FRENCH 2	High	Teacher/Principal Selected	Pre / Post
704000			Pre/Post Test -	
701830	IB FRENCH 4-B	High	Teacher/Principal Selected	Pre / Post
701840	IB FRENCH 5-B IB FRENCH 6	High	IB French SL Exam IB French HL Exam	District District
701803	ID FRENCH U	High		District
701870	IB MYP FRENCH 1	Middle	Pre/Post Test - Teacher/Principal Selected	Pre / Post
701880	IB MYP FRENCH 2	Middle	Pre/Post Test - Teacher/Principal Selected	Pre / Post
			Pre/Post Test -	
705320	ITALIAN 1	High	Teacher/Principal Selected	Pre / Post
705330	ITALIAN 2	High	Pre/Post Test - Teacher/Principal Selected	Pre / Post
			Pre/Post Test -	
705340	ITALIAN 3 HON	High	Teacher/Principal Selected	Pre / Post
708000	M/J SPANISH BEG	Middle	Pre/Post Test - Teacher/Principal Selected	Pre / Post
708010	M/J SPANISH INTERM	Middle	Pre/Post Test - Teacher/Principal Selected	Pre / Post
708100	M/J Exploratory Spanish	Middle	Pre/Post Test - Teacher/Principal Selected	Pre / Post
708340	SPANISH 1	High	Pre/Post Test - Teacher/Principal Selected	Pre / Post
708350	SPANISH 2	High	Pre/Post Test - Teacher/Principal Selected	Pre / Post
708360	SPANISH 3 HON	High	Pre/Post Test - Teacher/Principal Selected	Pre / Post
708370	SPANISH 4 HON	High	Pre/Post Test - Teacher/Principal Selected	Pre / Post
708400	AP SPANISH	High	AP SPANISH Exam	District
708410	AP SPANISH LIT	High	AP SPANISH LIT Exam	District
			Pre/Post Test -	
708800	FL PRE-IB SPANISH 1	High	Teacher/Principal Selected	Pre / Post
7000/0			Pre/Post Test -	D (F)
708810	FL PRE-IB SPANISH 2	High	Teacher/Principal Selected	Pre / Post
708825	IB SPANISH 3	High	Pre/Post Test - Teacher/Principal Selected	Pre / Post
708830	IB SPANISH 4-B	High	Pre/Post Test - Teacher/Principal Selected	Pre / Post
708840	IB SPANISH 5-B	High	IB Spanish SL Exam	District
708865	IB SPANISH 6	High	IB Spanish HL Exam	District

Course				F orshood in a
Number	Course Name	Level	Associated Exam	Evaluation
708870	IB MYP SPANISH 1	Middle	Pre/Post Test - Teacher/Principal Selected	Pre / Post
			Pre/Post Test -	
708880	IB MYP SPANISH 2	Middle	Teacher/Principal Selected	Pre / Post
708890	IB MYP SPANISH 3	Middle	Pre/Post Test - Teacher/Principal Selected	Pre / Post
717300	AMER SIGN LANG 1	High	Pre/Post Test - Teacher/Principal Selected	Pre / Post
717310	AMER SIGN LANG 2	High	Pre/Post Test - Teacher/Principal Selected	Pre / Post
717312	AMER SIGN LANG 3 HON	High	Pre/Post Test - Teacher/Principal Selected	Pre / Post
800000	M/J HEALTH 1	Middle	Pre/Post Test - Teacher/Principal Selected	Pre / Post
800010	M/J HEALTH GR 7Y	Middle	Pre/Post Test - Teacher/Principal Selected	Pre / Post
800020	M/J HEALTH GR 8Y	Middle	Pre/Post Test - Teacher/Principal Selected	Pre / Post
800040	M/J HEALTH GR 7S	Middle	Pre/Post Test - Teacher/Principal Selected	Pre / Post
800320	FIRST AID SAFETY	High	Pre/Post Test - Teacher/Principal Selected	Pre / Post
900800	IB THEORY/KNWLG 1	High	Pre/Post Test - Teacher/Principal Selected	Pre / Post
900810	IB THEORY/KNWLG 2	High	Pre/Post Test - Teacher/Principal Selected	Pre / Post
1000010	M/J INTENSIVE READING 1	Middle	FAST ELA	District
1000012	M/J INTENS READ 2	Middle	FAST ELA	District
1000014	M/J INTENS READ 3	Middle	FAST ELA	District
1000410	INTENS READ	High	FAST ELA	District
1000410	INTENS READ	High	SAT/ACT	District
1000412	Intensive Reading 1	High	FAST ELA	District
1000412	Intensive Reading 1	High	SAT/ACT	District
1000414	Intensive Reading 2	High	FAST ELA	District
1000414	Intensive Reading 2	High	SAT/ACT	District
1000416	Intensive Reading 3	High	FAST ELA	District
1000416	Intensive Reading 3	High	SAT/ACT	District
1000418	Intensive Reading 4	High	FAST ELA	District
1000418	Intensive Reading 4	High	SAT/ACT	District
1001010	M/J LANG ARTS 1	Middle	FAST ELA	District
1001020	M/J LANG ARTS 1, ADV	Middle	FAST ELA	District

Course Number	Course Name	Level	Associated Exam	Evaluation
1001030	M/J IB LANG ARTS 1	Middle	FAST ELA	District
1001040	M/J LANG ARTS 2	Middle	FAST ELA	District
1001050	M/J LANG ARTS 2, ADV	Middle	FAST ELA	District
1001060	M/J IB LANG ARTS 2	Middle	FAST ELA	District
1001070	M/J LANG ARTS 3	Middle	FAST ELA	District
1001080	M/J LANG ARTS 3, ADV	Middle	FAST ELA	District
1001090	M/J IB LANG ARTS 3	Middle	FAST ELA	District
1001310	ENG 1	High	FAST ELA	District
1001320	ENG HON 1	High	FAST ELA	District
1001340	ENG 2	High	FAST ELA	District
1001350	ENG HON 2	High	FAST ELA	District
1001370	ENG 3	High	SAT/ACT	District
1001380	ENG HON 3	High	SAT/ACT	District
1001400	ENG 4	High	SAT/ACT	District
1001405	ENG 4: FL COLL PREP	High	SAT/ACT	District
1001410	ENG HON 4	High	SAT/ACT	District
1001415	PRE-AP ENGLISH 1	High	FAST ELA	District
1001416	PRE-AP ENGLISH 2	High	FAST ELA	District
1001420	AP ENG COMPO	High	AP ENG COMPO Exam	District
1001430	AP ENG LIT COMPO	High	AP ENG LIT COMPO Exam	District
1001800	FL PRE-IB ENG 1	High	FAST ELA	District
1001810	FL PRE-IB ENG 2	High	FAST ELA	District
1001820	IB ENGLISH 3	High	Pre/Post Test - Teacher/Principal Selected	Pre / Post
1001830	IB ENGLISH 4	High	IB English HL Exam	District
1002000	M/J LANG ARTS 1 ESOL	Middle	FAST ELA	District
1002010	M/J LANG ARTS 2 ESOL	Middle	FAST ELA	District
1002020	M/J LANG ARTS 3 ESOL	Middle	FAST ELA	District
1002180	M/J ENGLISH LANG DEV	Middle	FAST ELA	District
1002380	ENGLISH LANG DEV	High	FAST ELA	District
1005350	LIT & THE ARTS 1 HON	High	Pre/Post Test - Teacher/Principal Selected	Pre / Post
1005360	LIT & THE ARTS 2 HON	High	Pre/Post Test - Teacher/Principal Selected	Pre / Post
1005365	LIT IN MEDIA HON	High	Pre/Post Test - Teacher/Principal Selected	Pre / Post
1006000	M/J JOURN 1	Middle	Pre/Post Test - Teacher/Principal Selected	Pre / Post
1006300	JOURN 1	High	Pre/Post Test - Teacher/Principal Selected	Pre / Post
1006310	JOURN 2	High	Pre/Post Test - Teacher/Principal Selected	Pre / Post

Course Number	Course Name	Level	Associated Exam	Evaluation
1006320	JOURN 3	High	Pre/Post Test - Teacher/Principal Selected	Pre / Post
1006330	JOURN 4	High	Pre/Post Test - Teacher/Principal Selected	Pre / Post
1006331	JOURN 5 HON	High	Pre/Post Test - Teacher/Principal Selected	Pre / Post
1006332	JOURN 6 HON	High	Pre/Post Test - Teacher/Principal Selected	Pre / Post
1006375	SOCIAL MEDIA 1	High	Pre/Post Test - Teacher/Principal Selected	Pre / Post
1007000	M/J SPEECH-DEBATE 1	Middle	Pre/Post Test - Teacher/Principal Selected	Pre / Post
1007300	SPEECH 1	High	Pre/Post Test - Teacher/Principal Selected	Pre / Post
1007300	SPEECH 1	High	FAST ELA	District
1007310	SPEECH 2	High	FAST ELA	District
1007310	SPEECH 2	High	Pre/Post Test - Teacher/Principal Selected	Pre / Post
1007330	DEBATE 1	High	Pre/Post Test - Teacher/Principal Selected	Pre / Post
1007340	DEBATE 2	High	Pre/Post Test - Teacher/Principal Selected	Pre / Post
1007350	DEBATE 3 HON	High	Pre/Post Test - Teacher/Principal Selected	Pre / Post
1007360	DEBATE 4 HON	High	Pre/Post Test - Teacher/Principal Selected	Pre / Post
1009000	M/J CREATIVE WRIT 1	Middle	Pre/Post Test - Teacher/Principal Selected	Pre / Post
1009010	M/J CREATIVE WRIT 2	Middle	Pre/Post Test - Teacher/Principal Selected	Pre / Post
1009020	M/J CREATIVE WRIT 3	Middle	Pre/Post Test - Teacher/Principal Selected	Pre / Post
1009320	CREATIVE WRIT 1	High	Pre/Post Test - Teacher/Principal Selected	Pre / Post
1009330	CREATIVE WRIT 2	High	Pre/Post Test - Teacher/Principal Selected	Pre / Post
1009331	CREATIVE WRIT 3 HON	High	Pre/Post Test - Teacher/Principal Selected	Pre / Post
1009332	CREATIVE WRIT 4 HON	High	Pre/Post Test - Teacher/Principal Selected	Pre / Post
1009350	PLAY WRIT	High	Pre/Post Test - Teacher/Principal Selected	Pre / Post

Course Number	Course Name	Level	Associated Exam	Evaluation
1020810	AMER LIT HON	High	Pre/Post Test - Teacher/Principal Selected	Pre / Post
1020860	GREAT BOOKS HON	High	Pre/Post Test - Teacher/Principal Selected	Pre / Post
1043000	ADVANCED PLACEMENT DRAWING	High	AP Drawing Exam	District
1100000	M/J LIB SKLS/IL (MC)	Middle	Pre/Post Test - Teacher/Principal Selected	Pre / Post
1113300	SCULPT 3 HON	High	Pre/Post Test - Teacher/Principal Selected	Pre / Post
1200310	ALG 1	Middle/High	EOC - Algebra 1	District
1200315	ALG 1 CR	High	School District Model	District
1200320	ALG 1 HON	Middle/High	EOC - Algebra 1	District
1200330	ALG 2	High	Pre/Post Test - Teacher/Principal Selected	Pre / Post
1200340	ALG 2 HON	High	Pre/Post Test - Teacher/Principal Selected	Pre / Post
1200370	ALG 1-A	High	Pre/Post Test - Teacher/Principal Selected	Pre / Post
1200380	ALG 1-B	High	EOC - Algebra 1	District
1200384	Mathematics for Data and Financial Literacy	High	Pre/Post Test - Teacher/Principal Selected	Pre / Post
1200388	Mathematics for Data and Financial Literacy Honors	High	Pre/Post Test - Teacher/Principal Selected	Pre / Post
1200390	IB MYP ALG 1	Middle	EOC - Algebra 1	District
1200400	INTENS MATH	High	Pre/Post Test - Teacher/Principal Selected	Pre / Post
1200700	Math Coll. Readiness	High	Pre/Post Test - Teacher/Principal Selected	Pre / Post
1200710	Mathematics for College Algebra	High	Pre/Post Test - Teacher/Principal Selected	Pre / Post
1201325	IB MATH: ANLYS/APPR1	High	Pre/Post Test - Teacher/Principal Selected	Pre / Post
1201330	IB MATH: ANLYS/APPR2	High	IB MATH: ANLYS/APPR2 SL Exam	District
1201335	IB MATH: ANLYS/APPR3	High	IB Math: ANLYS/APPR2 HL Exam	District
1202300	CALCULUS HON	High	Pre/Post Test - Teacher/Principal Selected	Pre / Post
1202310	AP CALCULUS AB	High	AP CALCULUS AB Exam	District
1202320	AP CALCULUS BC	High	AP CALCULUS BC Exam	District

Course Number	Course Name	Level	Associated Exam	Evaluation
			Pre/Post Test -	
1202340	PRE-CALCULUS HON	High	Teacher/Principal Selected	Pre / Post
1204000	M/J INTENS MATH	Middle	FAST Math	District
1205010	M/J Grade 6 Mathematics	Middle	FAST Math	District
1205020	M/J Grade 6 Mathematics Advanced	Middle	FAST Math	District
1205040	M/J Grade 7 Mathematics	Middle	FAST Math	District
1205050	M/J Grade 7 Mathematics Advanced	Middle	FAST Math	District
1205070	M/J Grade 8 Pre-Algebra	Middle	FAST Math	District
1205090	M/J IB MATH 1	Middle	FAST Math	District
1205100	M/J IB PRE-ALGEBRA	Middle	FAST Math	District
1206310	GEO	Middle/High	EOC - Geometry	District
1206320	GEO HON	Middle/High	EOC - Geometry	District
1206810	IB MYP GEOM	Middle	EOC - Geometry	District
1207300	LIB ARTS MATH 1	High	Pre/Post Test - Teacher/Principal Selected	Pre / Post
1207350	Mathematics for College Liberal Arts	High	Pre/Post Test - Teacher/Principal Selected	Pre / Post
1209300	IB MATH: APPS/INT 1	High	Pre/Post Test - Teacher/Principal Selected	Pre / Post
1209305	IB MATH: APPS/INT 2	High	IB Math: APPPS/INT 2 SL Exam	District
1210300	PROB, STAT W/APPLS H	High	Pre/Post Test - Teacher/Principal Selected	Pre / Post
1210305	Mathematics for College Statistics	High	Pre/Post Test - Teacher/Principal Selected	Pre / Post
1210320	AP STAT	High	AP STAT Exam	District
1298310	ADV TOPICS IN MATH	High	Pre/Post Test - Teacher/Principal Selected	Pre / Post
1300000	M/J MUS THEORY 1	Middle	Pre/Post Test - Teacher/Principal Selected	Pre / Post
1300010	M/J MUS THEORY 2	Middle	Pre/Post Test - Teacher/Principal Selected	Pre / Post
1300030	M/J UNDERSTAND MUSIC	Middle	Pre/Post Test - Teacher/Principal Selected	Pre / Post
1300080	M/J EXPL MUS PERF	Middle	Pre/Post Test - Teacher/Principal Selected	Pre / Post
1300300	MUS THEORY 1	High	Pre/Post Test - Teacher/Principal Selected	Pre / Post

Course Number	Course Name	Level	Associated Exam	Evaluation
			Pre/Post Test -	
1300310	MUS THEORY 2 HON	High	Teacher/Principal Selected	Pre / Post
1300330	AP MUS THEORY	High	AP MUS THEORY Exam	District
1300340	MUSIC WORLD	High	Pre/Post Test - Teacher/Principal Selected	Pre / Post
1300816	IB Music 1	High	Pre/Post Test - Teacher/Principal Selected	Pre / Post
1300818	IB Music 2	High	IB Music SL	District
1301030	M/J KEYBD 1	Middle	Pre/Post Test - Teacher/Principal Selected	Pre / Post
1301040	M/J KEYBD 2	Middle	Pre/Post Test - Teacher/Principal Selected	Pre / Post
1301080	M/J EXPL MUS PERF	Middle	Pre/Post Test - Teacher/Principal Selected	Pre / Post
1301090	M/J EXPL MUSIC 1	Middle	Pre/Post Test - Teacher/Principal Selected	Pre / Post
1301320	GUITAR 1	High	Pre/Post Test - Teacher/Principal Selected	Pre / Post
1301330	GUITAR 2	High	Pre/Post Test - Teacher/Principal Selected	Pre / Post
1301360	KEYBD 1	High	Pre/Post Test - Teacher/Principal Selected	Pre / Post
1301370	KEYBD 2	High	Pre/Post Test - Teacher/Principal Selected	Pre / Post
1301380	KEYBD 3	High	Pre/Post Test - Teacher/Principal Selected	Pre / Post
1301390	KEYBD 4 HONORS	High	Pre/Post Test - Teacher/Principal Selected	Pre / Post
1302000	M/J BAND 1	Middle	Pre/Post Test - Teacher/Principal Selected	Pre / Post
1302010	M/J BAND 2	Middle	Pre/Post Test - Teacher/Principal Selected	Pre / Post
1302020	M/J BAND 3	Middle	Pre/Post Test - Teacher/Principal Selected	Pre / Post
1302030	M/J BAND 4	Middle	Pre/Post Test - Teacher/Principal Selected	Pre / Post
1302040	M/J ORCH 1	Middle	Pre/Post Test - Teacher/Principal Selected	Pre / Post
1302050	M/J ORCH 2	Middle	Pre/Post Test - Teacher/Principal Selected	Pre / Post
1302060	M/J ORCH 3	Middle	Pre/Post Test - Teacher/Principal Selected	Pre / Post

Course Number	Course Name	Level	Associated Exam	Evaluation
1302080	M/J INSTRU TECNQS 1	Middle	Pre/Post Test - Teacher/Principal Selected	Pre / Post
1302090	M/J INSTRU TECNQS 2	Middle	Pre/Post Test - Teacher/Principal Selected	Pre / Post
1302100	M/J INSTRU TECNQS 3	Middle	Pre/Post Test - Teacher/Principal Selected	Pre / Post
1302110	M/J INSTRU ENS 1	Middle	Pre/Post Test - Teacher/Principal Selected	Pre / Post
1302120	M/J INSTRU ENS 2	Middle	Pre/Post Test - Teacher/Principal Selected	Pre / Post
1302130	M/J INSTRU ENS 3	Middle	Pre/Post Test - Teacher/Principal Selected	Pre / Post
1302300	BAND 1	High	Pre/Post Test - Teacher/Principal Selected	Pre / Post
1302310	BAND 2	High	Pre/Post Test - Teacher/Principal Selected	Pre / Post
1302320	BAND 3	High	Pre/Post Test - Teacher/Principal Selected	Pre / Post
1302330	BAND 4	High	Pre/Post Test - Teacher/Principal Selected	Pre / Post
1302340	BAND 5 HON	High	Pre/Post Test - Teacher/Principal Selected	Pre / Post
1302350	BAND 6 HON	High	Pre/Post Test - Teacher/Principal Selected	Pre / Post
1302360	ORCH 1	High	Pre/Post Test - Teacher/Principal Selected	Pre / Post
1302370	ORCH 2	High	Pre/Post Test - Teacher/Principal Selected	Pre / Post
1302380	ORCH 3	High	Pre/Post Test - Teacher/Principal Selected	Pre / Post
1302390	ORCH 4	High	Pre/Post Test - Teacher/Principal Selected	Pre / Post
1302400	ORCH 5 HON	High	Pre/Post Test - Teacher/Principal Selected	Pre / Post
1302410	ORCH 6 HON	High	Pre/Post Test - Teacher/Principal Selected	Pre / Post
1302420	INSTRU TECNQS 1	High	Pre/Post Test - Teacher/Principal Selected	Pre / Post
1302430	INSTRU TECNQS 2	High	Pre/Post Test - Teacher/Principal Selected	Pre / Post
1302450	INSTRU TECNQS 4 HON	High	Pre/Post Test - Teacher/Principal Selected	Pre / Post

Course Number	Course Name	Level	Associated Exam	Evaluation
1302460	INSTRU ENS 1	High	Pre/Post Test - Teacher/Principal Selected	Pre / Post
1302470	INSTRU ENS 2	High	Pre/Post Test - Teacher/Principal Selected	Pre / Post
1302480	INSTRU ENS 3	High	Pre/Post Test - Teacher/Principal Selected	Pre / Post
1302490	INSTRU ENS 4 HON	High	Pre/Post Test - Teacher/Principal Selected	Pre / Post
1302500	JAZZ ENS 1	High	Pre/Post Test - Teacher/Principal Selected	Pre / Post
1302510	JAZZ ENS 2	High	Pre/Post Test - Teacher/Principal Selected	Pre / Post
1302520	JAZZ ENS 3	High	Pre/Post Test - Teacher/Principal Selected	Pre / Post
1302530	JAZZ ENS 4 HON	High	Pre/Post Test - Teacher/Principal Selected	Pre / Post
1303000	M/J CHORUS 1	Middle	Pre/Post Test - Teacher/Principal Selected	Pre / Post
1303010	M/J CHORUS 2	Middle	Pre/Post Test - Teacher/Principal Selected	Pre / Post
1303020	M/J CHORUS 3	Middle	Pre/Post Test - Teacher/Principal Selected	Pre / Post
1303030	M/J CHORUS 4	Middle	Pre/Post Test - Teacher/Principal Selected	Pre / Post
1303070	M/J VOCAL TECNQS 1	Middle	Pre/Post Test - Teacher/Principal Selected	Pre / Post
1303150	M/J MUSIC TECH	Middle	Pre/Post Test - Teacher/Principal Selected	Pre / Post
1303300	CHORUS 1	High	Pre/Post Test - Teacher/Principal Selected	Pre / Post
1303310	CHORUS 2	High	Pre/Post Test - Teacher/Principal Selected	Pre / Post
1303320	CHORUS 3	High	Pre/Post Test - Teacher/Principal Selected	Pre / Post
1303330	CHORUS 4	High	Pre/Post Test - Teacher/Principal Selected	Pre / Post
1303340	CHORUS 5 HON	High	Pre/Post Test - Teacher/Principal Selected	Pre / Post
1303350	CHORUS 6 HON	High	Pre/Post Test - Teacher/Principal Selected	Pre / Post
1303360	CHORUS REG-SPEC 1	High	Pre/Post Test - Teacher/Principal Selected	Pre / Post

Course Number	Course Name	Level	Associated Exam	Evaluation
1303370	CHORUS REG-SPEC 2	High	Pre/Post Test - Teacher/Principal Selected	Pre / Post
1303380	CHORUS REG-SPEC 3	High	Pre/Post Test - Teacher/Principal Selected	Pre / Post
1303400	VOCAL TECNQS 1	High	Pre/Post Test - Teacher/Principal Selected	Pre / Post
1303410	VOCAL TECNQS 2	High	Pre/Post Test - Teacher/Principal Selected	Pre / Post
1303420	VOCAL TECNQS 3	High	Pre/Post Test - Teacher/Principal Selected	Pre / Post
1303430	VOCAL TECNQS 4 HON	High	Pre/Post Test - Teacher/Principal Selected	Pre / Post
1303440	VOCAL ENS 1	High	Pre/Post Test - Teacher/Principal Selected	Pre / Post
1303450	VOCAL ENS 2	High	Pre/Post Test - Teacher/Principal Selected	Pre / Post
1303460	VOCAL ENS 3	High	Pre/Post Test - Teacher/Principal Selected	Pre / Post
1303470	VOCAL ENS 4 HON	High	Pre/Post Test - Teacher/Principal Selected	Pre / Post
1304300	MUS TECH & SO ENG 1	High	Pre/Post Test - Teacher/Principal Selected	Pre / Post
1304310	MUS TECH & SO ENG 2	High	Pre/Post Test - Teacher/Principal Selected	Pre / Post
1305300	EURHY 1	High	Pre/Post Test - Teacher/Principal Selected	Pre / Post
1305310	EURHY 2	High	Pre/Post Test - Teacher/Principal Selected	Pre / Post
1305320	EURHY 3	High	Pre/Post Test - Teacher/Principal Selected	Pre / Post
1305330	EURHY 4	High	Pre/Post Test - Teacher/Principal Selected	Pre / Post
1305420	MUSIC ENS 3	High	Pre/Post Test - Teacher/Principal Selected	Pre / Post
1305430	MUSIC ENS 4 HON	High	Pre/Post Test - Teacher/Principal Selected	Pre / Post
1400000	M/J PEER COUN 1	Middle	Pre/Post Test - Teacher/Principal Selected	Pre / Post
1400010	M/J PEER COUN 2	Middle	Pre/Post Test - Teacher/Principal Selected	Pre / Post
1400300	PEER COUN 1	High	Pre/Post Test - Teacher/Principal Selected	Pre / Post

Course Number	Course Name	Level	Associated Exam	Evaluation
1400310	PEER COUN 2	High	Pre/Post Test - Teacher/Principal Selected	Pre / Post
1400320	PEER COUN 3	High	Pre/Post Test - Teacher/Principal Selected	Pre / Post
1400330	PEER COUN 4	High	Pre/Post Test - Teacher/Principal Selected	Pre / Post
1400340	PEER/PARTNERS LRNG	High	Pre/Post Test - Teacher/Principal Selected	Pre / Post
1501300	PERS FIT	High	Pre/Post Test - Teacher/Principal Selected	Pre / Post
1501310	FIT LIFST DESIGN	High	Pre/Post Test - Teacher/Principal Selected	Pre / Post
1501320	FIT ISSUES FOR ADOL	High	Pre/Post Test - Teacher/Principal Selected	Pre / Post
1501340	WEIGHT TRAIN 1	High	Pre/Post Test - Teacher/Principal Selected	Pre / Post
1501350	WEIGHT TRAIN 2	High	Pre/Post Test - Teacher/Principal Selected	Pre / Post
1501360	WEIGHT TRAIN 3	High	Pre/Post Test - Teacher/Principal Selected	Pre / Post
1501380	PERS FIT TRAINER	High	Pre/Post Test - Teacher/Principal Selected	Pre / Post
1501390	COMPRE FIT	High	Pre/Post Test - Teacher/Principal Selected	Pre / Post
1501410	POWER WEIGHT TRAIN 1	High	Pre/Post Test - Teacher/Principal Selected	Pre / Post
1502410	INDIV/DUAL SPRTS 1	High	Pre/Post Test - Teacher/Principal Selected	Pre / Post
1502420	INDIV/DUAL SPRTS 2	High	Pre/Post Test - Teacher/Principal Selected	Pre / Post
1502430	INDIV/DUAL SPRTS 3	High	Pre/Post Test - Teacher/Principal Selected	Pre / Post
1502470	REC	High	Pre/Post Test - Teacher/Principal Selected	Pre / Post
1502480	OUTDOOR ED	High	Pre/Post Test - Teacher/Principal Selected	Pre / Post
1502490	CARE/PREV OF ATH INJ	High	Pre/Post Test - Teacher/Principal Selected	Pre / Post
1503300	TRACK & FIELD	High	Pre/Post Test - Teacher/Principal Selected	Pre / Post
1503310	BASKETBALL	High	Pre/Post Test - Teacher/Principal Selected	Pre / Post

Course Number	Course Name	Level	Associated Exam	Evaluation
1503315	Basketball 2	High	Pre/Post Test - Teacher/Principal Selected	Pre / Post
1503320	SOCCER	High	Pre/Post Test - Teacher/Principal Selected	Pre / Post
1503350	TEAM SPRTS 1	High	Pre/Post Test - Teacher/Principal Selected	Pre / Post
1503360	TEAM SPRTS 2	High	Pre/Post Test - Teacher/Principal Selected	Pre / Post
1503400	AEROBICS 1	High	Pre/Post Test - Teacher/Principal Selected	Pre / Post
1503410	AEROBICS 2	High	Pre/Post Test - Teacher/Principal Selected	Pre / Post
1503420	AEROBICS 3	High	Pre/Post Test - Teacher/Principal Selected	Pre / Post
1504500	TENNIS 1	High	Pre/Post Test - Teacher/Principal Selected	Pre / Post
1505500	VOLLEYBALL 1	High	Pre/Post Test - Teacher/Principal Selected	Pre / Post
1505510	VOLLEYBALL 2	High	Pre/Post Test - Teacher/Principal Selected	Pre / Post
1505520	VOLLEYBALL 3	High	Pre/Post Test - Teacher/Principal Selected	Pre / Post
1505550	WRESTLING 1	High	Pre/Post Test - Teacher/Principal Selected	Pre / Post
1505560	WRESTLING 2	High	Pre/Post Test - Teacher/Principal Selected	Pre / Post
1508000	M/J FITNESS GRADE 6	Middle	Pre/Post Test - Teacher/Principal Selected	Pre / Post
1508020	M/J TEAM SPORTS GRD7	Middle	Pre/Post Test - Teacher/Principal Selected	Pre / Post
1508040	M/J EXTRME SPRTS GD8	Middle	Pre/Post Test - Teacher/Principal Selected	Pre / Post
1508050	M/J IND/DUAL SPT GD8	Middle	Pre/Post Test - Teacher/Principal Selected	Pre / Post
1508060	M/J COMPRE GRDE 6/7	Middle	Pre/Post Test - Teacher/Principal Selected	Pre / Post
1508070	M/J COMPRE GDE 7/8	Middle	Pre/Post Test - Teacher/Principal Selected	Pre / Post
1700000	M/J RESEARCH 1	Middle	FAST ELA	District
1700010	M/J RESEARCH 2	Middle	FAST ELA	District
1700020	M/J RESEARCH 3	Middle	FAST ELA	District

Course Number	Course Name	Level	Associated Exam	Evaluation
			Pre/Post Test -	
1700100	M/J CRIT THINK	Middle	Teacher/Principal Selected	Pre / Post
1700110	M/J AVID 6TH	Middle	Pre/Post Test - Teacher/Principal Selected	Pre / Post
1700120	M/J AVID 7TH	Middle	Pre/Post Test - Teacher/Principal Selected	Pre / Post
1700130	M/J AVID 8TH	Middle	Pre/Post Test - Teacher/Principal Selected	Pre / Post
1700135	M/J AVID 8TH & C/P	Middle	Pre/Post Test - Teacher/Principal Selected	Pre / Post
1700300	RESEARCH 1	High	School District Model	District
1700310	RESEARCH 2	High	School District Model	District
1700320	RESEARCH 3	High	School District Model	District
1700360	FL PRE-IB INQ SKILLS	High	Pre/Post Test - Teacher/Principal Selected	Pre / Post
1700370	CRIT THINK ST SKLS	High	Pre/Post Test - Teacher/Principal Selected	Pre / Post
1700380	CAR RESA&DECI MAK	High	Pre/Post Test - Teacher/Principal Selected	Pre / Post
1700390	AVID 1	High	Pre/Post Test - Teacher/Principal Selected	Pre / Post
1700400	AVID 2	High	Pre/Post Test - Teacher/Principal Selected	Pre / Post
1700410	AVID 3	High	Pre/Post Test - Teacher/Principal Selected	Pre / Post
1700420	AVID 4	High	Pre/Post Test - Teacher/Principal Selected	Pre / Post
1700500	AP CAPSTONE SEMINAR	High	AP CAPSTONE SEMINAR Exam	District
1700510	AP CAPSTONE RESEARCH	High	AP CAPSTONE RESEARCH Exam	District
1800300	AF AERO SCI 1	High	Pre/Post Test - Teacher/Principal Selected	Pre / Post
1800310	AF AERO SCI 2	High	Pre/Post Test - Teacher/Principal Selected	Pre / Post
1800320	AF AERO SCI 3	High	Pre/Post Test - Teacher/Principal Selected	Pre / Post
1800330	AF AEROSCI 4 LEADDEV	High	Pre/Post Test - Teacher/Principal Selected	Pre / Post
1800400	LEAD ED 1	High	Pre/Post Test - Teacher/Principal Selected	Pre / Post

Course Number	Course Name	Level	Associated Exam	Evaluation
1800410	LEAD ED 2	High	Pre/Post Test - Teacher/Principal Selected	Pre / Post
1801300	AR LEAD ED/TRAIN 1	High	Pre/Post Test - Teacher/Principal Selected	Pre / Post
1801310	AR LEAD ED/TRAIN 2	High	Pre/Post Test - Teacher/Principal Selected	Pre / Post
1801320	AR LEAD ED/TRAIN 3	High	Pre/Post Test - Teacher/Principal Selected	Pre / Post
1801330	AR LEAD ED/TRAIN 4	High	Pre/Post Test - Teacher/Principal Selected	Pre / Post
1802300	NAVAL SCI 1	High	Pre/Post Test - Teacher/Principal Selected	Pre / Post
1802310	NAVAL SCI 2	High	Pre/Post Test - Teacher/Principal Selected	Pre / Post
1802320	NAVAL SCI 3	High	Pre/Post Test - Teacher/Principal Selected	Pre / Post
1802330	NAVAL SCI 4	High	Pre/Post Test - Teacher/Principal Selected	Pre / Post
1803300	MC LEAD ED 1	High	Pre/Post Test - Teacher/Principal Selected	Pre / Post
1803310	MC LEAD ED 2	High	Pre/Post Test - Teacher/Principal Selected	Pre / Post
1803320	MC LEAD ED 3	High	Pre/Post Test - Teacher/Principal Selected	Pre / Post
1803330	MC LEAD ED 4	High	Pre/Post Test - Teacher/Principal Selected	Pre / Post
1900300	DRIVER ED CLASS	High	Pre/Post Test - Teacher/Principal Selected	Pre / Post
1900310	DRIVER ED CLASS/LAB	High	Pre/Post Test - Teacher/Principal Selected	Pre / Post
2000010	M/J LIF SCI	Middle	SSA	District
2000020	M/J LIFE SCI ADV	Middle	SSA	District
2000025	M/J STEM LIFE SCI	middle	Pre/Post Test - Teacher/Principal Selected	Pre / Post
2000025	M/J IB MYP LIFE SCI	Middle	SSA	District
2000310	BIO 1	Middle/High	EOC - Biology	District
2000320	BIO 1 HON	Middle/High	EOC - Biology	District
2000340	AP BIO	High	AP BIO Exam	District
2000350	ANAT PHYSIO	High	Pre/Post Test - Teacher/Principal Selected	Pre / Post
2000360	ANAT PHYSIO HON	High	Pre/Post Test - Teacher/Principal Selected	Pre / Post

Course Number	Course Name	Level	Associated Exam	Evaluation
			Pre/Post Test -	
2000440	GENETICS HON	High	Teacher/Principal Selected	Pre / Post
2000800	FL PRE-IB BIO 1	High	EOC - Biology	District
			Pre/Post Test -	
2000805	IB Biology 1	High	Teacher/Principal Selected	Pre / Post
2000810	IB BIO 2	High	IB Bio SL Exam	District
2000820	IB BIO 3	High	IB Bio HL Exam	District
2000850	IB MYP BIOLOGY	Middle	EOC - Biology	District
2001010	M/J ERTH/SPA SCI	Middle	Pre/Post Test - Teacher/Principal Selected	Pre / Post
			Pre/Post Test -	
2001020	M/J ERTH/SPA SCI ADV	Middle	Teacher/Principal Selected	Pre / Post
2001030	M/J IB MYP ERT/SP SC	Middle	Pre/Post Test - Teacher/Principal Selected	Pre / Post
			Pre/Post Test -	
2001310	ERTH/SPA SCI	High	Teacher/Principal Selected	Pre / Post
2001320	ERTH/SPA SCI HON	High	Pre/Post Test - Teacher/Principal Selected	Pre / Post
2001340	ENV SCI	High	Pre/Post Test - Teacher/Principal Selected	Pre / Post
2001341	ENV SCI HON	High	Pre/Post Test - Teacher/Principal Selected	Pre / Post
2001350	ASTRONOMY	High	Pre/Post Test - Teacher/Principal Selected	Pre / Post
2001375	IB ENV SYS & SOC 2	High	IB Env. Syst SL Exam	District
2001380	AP ENV SCI	High	AP ENV SCI Exam	District
2002040	M/J COMPRE SCI 1	Middle	Pre/Post Test - Teacher/Principal Selected	Pre / Post
2002050	M/J COMPRE SCI 1 ADV	Middle	Pre/Post Test - Teacher/Principal Selected	Pre / Post
2002060	M/J IB MYP COMP SCI1	Middle	Pre/Post Test - Teacher/Principal Selected	Pre / Post
2002070		N 41-1-11	Pre/Post Test -	
2002070	M/J COMPRE SCI 2	Middle	Teacher/Principal Selected	Pre / Post
2002080	M/J COMPRE SCI 2 ADV	Middle	Pre/Post Test - Teacher/Principal Selected	Pre / Post
2002100	M/J COMPRE SCI 3	Middle	SSA	District
2002110	M/J COMPRE SCI 3 ADV	Middle	SSA	District
2002340	EXP SCI 1 HON	High	Pre/Post Test - Teacher/Principal Selected	Pre / Post
2002480	FORC SCI 1	High	Pre/Post Test - Teacher/Principal Selected	Pre / Post

Course Number	Course Name	Level	Associated Exam	Evaluation
			Pre/Post Test -	
2002500	MARINE SCI 1	High	Teacher/Principal Selected	Pre / Post
2002510	MARINE SCI 1 HON	High	Pre/Post Test - Teacher/Principal Selected	Pre / Post
2003010	M/J PHY SCI	Middle	Pre/Post Test - Teacher/Principal Selected	Pre / Post
2003020	M/J PHY SCI ADV	Middle	Pre/Post Test - Teacher/Principal Selected	Pre / Post
2003310	PHY SCI	High	Pre/Post Test - Teacher/Principal Selected	Pre / Post
2003320	PHY SCI HON	Middle/High	SSA	District
			Pre/Post Test -	
2003340 2003350	CHEM 1 CHEM 1 HON	High	Teacher/Principal Selected Pre/Post Test - Teacher/Principal Selected	Pre / Post
2003350	CHEM 2 HON	High High	Pre/Post Test - Teacher/Principal Selected	Pre / Post Pre / Post
2003370	AP CHEM	High	AP CHEM Exam	District
2003380	PHYS 1	High	Pre/Post Test - Teacher/Principal Selected	Pre / Post
2003390	PHYS 1 HON	High	Pre/Post Test - Teacher/Principal Selected	Pre / Post
2003421	AP Physics 1	High	AP Physics 1 Exam	District
2003422	AP Physics 2	High	AP Physics 2 Exam	District
2003430	AP PHYSICS C: ME	High	AP PHYSICS C: ME Exam	District
2003800	FL PRE-IB CHEM 1	High	Pre/Post Test - Teacher/Principal Selected	Pre / Post
2003805	IB Chemistry 1	High	Pre/Post Test - Teacher/Principal Selected	Pre / Post
2003810	IB CHEM 2	High	IB Chem SL Exam	District
2003820	IB CHEM 3	High	IB Chem HL Exam	District
2003836	FL PRE-IB PHYSICS 1	High	Pre/Post Test - Teacher/Principal Selected	Pre / Post
			Pre/Post Test -	
2003840	IB PHYSICS 1	High	Teacher/Principal Selected	Pre / Post
2003845	IB PHYSICS 2	High	IB Physics SL Exam	District
2003850	IB PHYSICS 3	High	IB Physics HL Exam	District
2020910	ASTR S/G HON	High	Pre/Post Test - Teacher/Principal Selected	Pre / Post
2100010	M/J US HIST	Middle	Pre/Post Test - Teacher/Principal Selected	Pre / Post

Course Number	Course Name	Level	Associated Exam	Evaluation
			Pre/Post Test -	
2100015	M/J US HIST&CAR PLAN	Middle	Teacher/Principal Selected	Pre / Post
2100020	M/J US HIST ADV	Middle	Pre/Post Test - Teacher/Principal Selected	Pre / Post
2100025	M/J US HIS ADV & C/P	Middle	Pre/Post Test - Teacher/Principal Selected	Pre / Post
2100310	US HIST	High	EOC - US History	District
2100320	US HIST HON	High	EOC - US History	District
2100330	AP U.S. HIST	High	AP U.S. HIST Exam	District
2100360	LATIN AMER HIST	High	Pre/Post Test - Teacher/Principal Selected	Pre / Post
2100800	IB HISTORY OF AMER	High	Pre/Post Test - Teacher/Principal Selected	Pre / Post
2102310	ECONOMICS	High	Pre/Post Test - Teacher/Principal Selected	Pre / Post
2102320	ECON HON	High	Pre/Post Test - Teacher/Principal Selected	Pre / Post
2102335	ECON FIN LIT	High	Pre/Post Test - Teacher/Principal Selected	Pre / Post
2102345	ECON FIN LIT HON	High	Pre/Post Test - Teacher/Principal Selected	Pre / Post
2102360	AP MICROECON	High	AP MICROECON Exam	District
2102370	AP MACROECON	High	AP MACROECON Exam	District
2102372	PERSONAL FIN LIT	High	Pre/Post Test - Teacher/Principal Selected	Pre / Post
2102430	IB BUS MGMT 1	High	Pre/Post Test - Teacher/Principal Selected	Pre / Post
2102810	IB ECONOMICS 1	High	Pre/Post Test - Teacher/Principal Selected	Pre / Post
2102820	IB ECONOMICS 2	High	IB Economics SL Exam	District
2102830	IB ECONOMICS 3	High	IB Economics HL Exam	District
2103010	M/J WORLD GEOG	Middle	Pre/Post Test - Teacher/Principal Selected	Pre / Post
2103020	M/J WORLD GEOG ADV	Middle	Pre/Post Test - Teacher/Principal Selected	Pre / Post
2103400	AP HUMAN GEOG	High	AP HUMAN GEOG Exam	District
2104000	M/J SS	Middle	Pre/Post Test - Teacher/Principal Selected	Pre / Post
2104010	M/J ENG CIT SERVLRN1	Middle	Pre/Post Test - Teacher/Principal Selected	Pre / Post
2104020	M/J ENG CIT SERVLRN2	Middle	Pre/Post Test - Teacher/Principal Selected	Pre / Post

Course Number	Course Name	Level	Associated Exam	Evaluation
2104060	M/J INTRO PERSFINLIT	Middle	Pre/Post Test - Teacher/Principal Selected	Pre / Post
2105860	IB PHILOSOPHY 1	High	Pre/Post Test - Teacher/Principal Selected	Pre / Post
2105870	IB PHILOSOPHY 2	High	IB Philosophy SL Exam	District
2105875	IB Philosophy 3	High	IB Philosophy HL Exam	District
2106010	M/J CIVICS	Middle	EOC-Civics	District
2106016	M/J CIVICS & CAR PL	Middle	EOC-Civics	District
2106020	M/J CIVICS ADV	Middle	EOC - Civics	District
2106026	M/J CIVICS ADV&CAR P	Middle	EOC-Civics	District
2106310	US GOVT	High	Pre/Post Test - Teacher/Principal Selected	Pre / Post
2106320	US GOVT HON	High	Pre/Post Test - Teacher/Principal Selected	Pre / Post
2106420	AP US GOVT/POL	High	AP US GOVT/POL Exam	District
2106430	AP COMP GOVT/POL	High	AP COMP GOVT/POL Exam	District
2106850	IB GLOBAL POLITICS 1	High	Pre/Post Test - Teacher/Principal Selected	Pre / Post
2106855	IB GLOBAL POLITICS 2	High	IB Global Politics SL Exam	District
2106860	IB GLOBAL POLITICS 3	High	IB Global Politics Exam	District
2107300	PSYCH 1	High	Pre/Post Test - Teacher/Principal Selected	Pre / Post
2107310	PSYCH 2	High	Pre/Post Test - Teacher/Principal Selected	Pre / Post
2107350	AP PSYCH	High	AP PSYCH Exam	District
2107800	IB PSYCHOLOGY 1	High	Pre/Post Test - Teacher/Principal Selected	Pre / Post
2108300	SOCIOLOGY	High	Pre/Post Test - Teacher/Principal Selected	Pre / Post
2109010	M/J WORLD HIST	Middle	Pre/Post Test - Teacher/Principal Selected	Pre / Post
2109020	M/J WORLD HIST ADV	Middle	Pre/Post Test - Teacher/Principal Selected	Pre / Post
2109310	WORLD HIST	High	Pre/Post Test - Teacher/Principal Selected	Pre / Post
2109320	WORLD HIST HON	High	Pre/Post Test - Teacher/Principal Selected	Pre / Post
2109380	AP EURO HIST	High	AP European History Exam	District
2109420	AP WORLD HIST	High	AP WORLD HIST Exam	District
2109805	IB CONTEMP HISTORY 2	High	IB History HL Exam	District

Course Number	Course Name	Level	Associated Exam	Evaluation
2109830	IB MYP WRLD HIST	Middle	Pre/Post Test - Teacher/Principal Selected	Pre / Post
2400300	LEAD SKLS DEV	High	Pre/Post Test - Teacher/Principal Selected	Pre / Post
2400310	LEAD TECNQS	High	Pre/Post Test - Teacher/Principal Selected	Pre / Post
2400320	LEADER STRATEGIES	High	Pre/Post Test - Teacher/Principal Selected	Pre / Post
3004800	DANCE KINE/SOMAT 1	High	Pre/Post Test - Teacher/Principal Selected	Pre / Post
3026010	НОРЕ	High	Pre/Post Test - Teacher/Principal Selected	Pre / Post
4006600	THEA CIN & FILM PROD	High	Pre/Post Test - Teacher/Principal Selected	Pre / Post
5001010	ART - GRADE K	Elementary	Pre/Post Test - Teacher/Principal Selected	Pre / Post
5001020	ART - GRADE 1	Elementary	Pre/Post Test - Teacher/Principal Selected	Pre / Post
5001030	ART - GRADE 2	Elementary	Pre/Post Test - Teacher/Principal Selected	Pre / Post
5001040	ART - INTERM 1	Elementary	Pre/Post Test - Teacher/Principal Selected	Pre / Post
5001050	ART - INTERM 2	Elementary	Pre/Post Test - Teacher/Principal Selected	Pre / Post
5001060	ART - INTERM 3	Elementary	Pre/Post Test - Teacher/Principal Selected	Pre / Post
5002010	INTRO TO COMP SCI 1	Elementary	Pre/Post Test - Teacher/Principal Selected	Pre / Post
5002020	INTRO TO COMP SCI 2	Elementary	Pre/Post Test - Teacher/Principal Selected	Pre / Post
5003010	DANCE - GRADE K	Elementary	Pre/Post Test - Teacher/Principal Selected	Pre / Post
5003020	DANCE - GRADE 1	Elementary	Pre/Post Test - Teacher/Principal Selected	Pre / Post
5003030	DANCE - GRADE 2	Elementary	Pre/Post Test - Teacher/Principal Selected	Pre / Post
5003040	DANCE - INTERM 1	Elementary	Pre/Post Test - Teacher/Principal Selected	Pre / Post
5003050	DANCE - INTERM 2	Elementary	Pre/Post Test - Teacher/Principal Selected	Pre / Post
5003060	DANCE - INTERM 3	Elementary	Pre/Post Test - Teacher/Principal Selected	Pre / Post

Course Number	Course Name	Level	Associated Exam	Evaluation
	THEATRE GRADE		Pre/Post Test -	
5004200	KINDERGARTEN	Elementary	Teacher/Principal Selected	Pre / Post
			Pre/Post Test -	
5004210	THEATRE GRADE 1	Elementary	Teacher/Principal Selected	Pre / Post
5004220	THEATRE GRADE 2	Elementary	Pre/Post Test - Teacher/Principal Selected	Pre / Post
5004230	THEATRE INTERMEDIATE	Elementary	Pre/Post Test - Teacher/Principal Selected	Pre / Post
5004240	THEATRE INTERMEDIATE	Elementary	Pre/Post Test - Teacher/Principal Selected	Pre / Post
5004250	THEATRE INTERMEDIATE 3	Elementary	Pre/Post Test - Teacher/Principal Selected	Pre / Post
5005200	PERS,CAR,SCH DEV 3	High	Pre/Post Test - Teacher/Principal Selected	Pre / Post
5010041	LANG ARTS GRADE K	Elementary	FAST ELA	District
5010042	LANG ARTS GRADE 1	Elementary	FAST ELA	District
5010043	LANG ARTS GRADE 2	Elementary	FAST ELA	District
5010044	LANG ARTS GRADE 3	Elementary	FAST ELA	District
5010045	LANG ARTS GRADE 4	Elementary	FAST ELA	District
5010046	LANG ARTS GRADE 5	Elementary	FAST ELA	District
5011000	LIB SKLS/INFO LIT K	Elementary	None Required	N/A
5011010	LIB SKLS/INFO LIT 1	Elementary	None Required	N/A
5011020	LIB SKLS/INFO LIT 2	Elementary	None Required	N/A
5011030	LIB SKLS/INFO LIT 3	Elementary	None Required	N/A
5011040	LIB SKLS/INFO LIT 4	Elementary	None Required	N/A
5011050	LIB SKLS/INFO LIT 5	Elementary	None Required	N/A
5012020	MATH GRADE K	Elementary	FAST Math	District
5012030	MATH GRADE ONE	Elementary	FAST Math	District
5012040	MATH GRADE TWO	Elementary	FAST Math	District
5012050	MATH GRADE THREE	Elementary	FAST Math	District
5012060	MATH GRADE FOUR	Elementary	FAST Math	District
5012070	MATH GRADE FIVE	Elementary	FAST Math	District
5013060	MUSIC - GRADE K	Elementary	Pre/Post Test - Teacher/Principal Selected	Pre / Post
5013070	MUSIC - GRADE 1	Elementary	Pre/Post Test - Teacher/Principal Selected	Pre / Post
5013080	MUSIC - GRADE 2	Elementary	Pre/Post Test - Teacher/Principal Selected	Pre / Post
5013090	MUSIC-INTERM 1	Elementary	Pre/Post Test - Teacher/Principal Selected	Pre / Post
5013100	MUSIC-INTERM 2	Elementary	Pre/Post Test - Teacher/Principal Selected	Pre / Post

Course Number	Course Name	Level	Associated Exam	Evaluation
			Pre/Post Test -	
5013110	MUSIC-INTERM 3	Elementary	Teacher/Principal Selected	Pre / Post
5015020	PHYSICAL EDUCATION K	Elementary	Post Test ONLY - Teacher/Principal Selected	Pre / Post
5015030	PHYSICAL EDUCATION 1	Elementary	Post Test ONLY - Teacher/Principal Selected	Pre / Post
5015040	PHYSICAL EDUCATION 2	Elementary	Post Test ONLY - Teacher/Principal Selected	Pre / Post
5015050	PHYSICAL EDUCATION 3	Elementary	Post Test ONLY - Teacher/Principal Selected	Pre / Post
5015060	PHYSICAL EDUCATION 4	Elementary	Post Test ONLY - Teacher/Principal Selected	Pre / Post
5015070	PHYSICAL EDUCATION 5	Elementary	District EOY	Pre / Post
5020010	SCIENCE GRADE K	Elementary	None Required	N/A
5020020	SCIENCE GRADE ONE	Elementary	None Required	N/A
5020030	SCIENCE GRADE TWO	Elementary	None Required	N/A
5020040	SCIENCE GRADE THREE	Elementary	None Required	N/A
5020050	SCIENCE GRADE FOUR	Elementary	None Required	N/A
5020060	SCIENCE GRADE FIVE	Elementary	None Required	N/A
5020080	STEM Lab Grade 1	Elementary	Pre/Post Test - Teacher/Principal Selected	Pre / Post
5020090	STEM Lab Grade 2	Elementary	Pre/Post Test - Teacher/Principal Selected	Pre / Post
5020100	STEM Lab Grade 3	Elementary	Pre/Post Test - Teacher/Principal Selected	Pre / Post
5020110	STEM Lab Grade 4	Elementary	Pre/Post Test - Teacher/Principal Selected	Pre / Post
5020120	STEM Lab Grade 5	Elementary	Pre/Post Test - Teacher/Principal Selected	Pre / Post
5021020	SOC STUDIES K	Elementary	None Required	N/A
5021030	SOC STUDIES 1	Elementary	None Required	N/A
5021040	SOC STUDIES 2	Elementary	None Required	N/A
5021050	SOC STUDIES 3	Elementary	None Required	N/A
5021060	SOC STUDIES 4	Elementary	None Required	N/A
5021070	SOC STUDIES 5	Elementary	None Required	N/A
5100580	VPK-SCH YEAR PROG	Elementary	None Required	N/A
5200000	Ungraded PreKindergarten	Elementary	None Required	N/A
7013800	AP FRENCH LANG & CU	High	AP French Lang & Culture Exam	District
7173140	AMER SIGN LANG 4 HON	High	Pre/Post Test - Teacher/Principal Selected	Pre / Post

Course				
Number	Course Name	Level	Associated Exam	Evaluation
			Pre/Post Test -	
7650130	PK DISABS: 3-5	Elementary	Teacher/Principal Selected	Pre / Post
			Pre/Post Test -	
7710011	ACCESS LANG ART - K	Elementary	Teacher/Principal Selected	Pre / Post
		_	Pre/Post Test -	- /
7710012	ACCESS LANG ART - 1	Elementary	Teacher/Principal Selected	Pre / Post
7710010		Flowsonton	Pre/Post Test -	Dra / Dast
7710013	ACCESS LANG ART - 2	Elementary	Teacher/Principal Selected Pre/Post Test -	Pre / Post
7710014	ACCESS LANG ART - 3	Elementary	Teacher/Principal Selected	Pre / Post
7710015	ACCESS LANG ART - 4	Elementary	FSAA ELA	District
7710016	ACCESS LANG ART - 5	Elementary	FSAA ELA	District
			Pre/Post Test -	
7712015	ACCESS MATH GRADE K	Elementary	Teacher/Principal Selected	Pre / Post
			Pre/Post Test -	
7712020	ACCESS MATH GRADE 1	Elementary	Teacher/Principal Selected	Pre / Post
			Pre/Post Test -	
7712030	ACCESS MATH GRADE 2	Elementary	Teacher/Principal Selected	Pre / Post
			Pre/Post Test -	
7712040	ACCESS MATH GRADE 3	Elementary	Teacher/Principal Selected	Pre / Post
7712050	ACCESS MATH GRADE 4	Elementary	FSAA Math	District
7712060	ACCESS MATH GRADE 5	Elementary	FSAA Math	District
7720015	ACCESS SCI GRADE K	Elementary	None Required	N/A
7720020	ACCESS SCI GRADE 1	Elementary	None Required	N/A
7720030	ACCESS SCI GRADE 2	Elementary	None Required	N/A
7720040	ACCESS SCI GRADE 3	Elementary	None Required	N/A
7720050	ACCESS SCI GRADE 4	Elementary	None Required	N/A
7720060	ACCESS SCI GRADE 5	Elementary	None Required	<u>N/A</u>
7721011	ACCESS SOC ST - K ACCESS SOC ST - 1	Elementary	None Required	N/A
7721012	ACCESS SOC ST - 1 ACCESS SOC ST - 2	Elementary Elementary	None Required None Required	N/A N/A
7721013	ACCESS SOC ST - 2 ACCESS SOC ST - 3	Elementary	None Required	N/A N/A
7721014	ACCESS SOC ST - 3	Elementary	None Required	N/A N/A
7721015	ACCESS SOC ST - 4	Elementary	None Required	N/A N/A
7721010	U SKLS SOC&EMOT:PK-5	Elementary	None Required	N/A N/A
7763010	U SKLS: PK-5	Elementary	None Required	N/A N/A
7763030	SPEECH THRPY: PK-5	Elementary	None Required	N/A N/A
7763040	LANG THRPY: PK-5	Elementary	None Required	N/A N/A
7763050	OCCU THRPY: PK-5	Elementary	None Required	N/A
7763090	EXP SKLS:PK-5	Elementary	None Required	N/A
7763100	U SKLS IND FUNC:PK-5	Elementary	None Required	N/A
7800010	THRP INSTR SPT: 6-8	Middle	None Required	N/A

Course Number	Course Name	Level	Associated Exam	Evaluation
7801010		Middle		
7810010	V/P ARTS: 6-8	Middle	None Required FSAA ELA	N/A District
7810011	ACCESS M/J LA 1	Middle	FSAA ELA FSAA ELA	
	ACCESS M/J LA 2			District
7810013	ACCESS M/J LA 3	Middle	FSAA ELA	District
7812015	Access M/J Grade 6 Mathematics	Middle	FSAA Math	District
7812020	Access M/J Grade 7 Mathematics	Middle	FSAA Math	District
7812030	Access M/J Grade 8 Pre - Algebra	Middle	FSAA Math	District
7815010	PE: 6-8	Middle	None Required	N/A
7820015	ACCESS M/J COMPSCI 1	Middle	None Required	N/A
7820016	ACCESS M/J COMPSCI 2	Middle	None Required	N/A
7820017	ACCESS M/J COMPSCI 3	Middle	FSAA Science	District
7821021	ACCESS M/J CIVICS	Middle	FSAA Civics EOC	District
7821022	ACCESS M/J WRLD HIST	Middle	None Required	N/A
7821023	ACCESS M/J CIV & CP	Middle	FSAA Civics EOC	District
7821025	ACCESS M/J US HIST	Middle	None Required	N/A
7821026	ACCESS M/J USHI & CP	Middle	None Required	N/A
7821030	CAR ED PLAN	High	None Required	N/A
			Pre/Post Test -	
7855040	ADV ACAD: 6-8 GIFTED	Middle	Teacher/Principal Selected	Pre / Post
7863000	U SKLS: SOC&EMO 6 -8	Middle	None Required	N/A
7863010	U SKLS: 6-8	Middle	None Required	N/A
7863040	U SKLS: CURR&LRN 6-8	Middle	None Required	N/A
7863090	LRNG STR: 6-8	Middle	Pre/Post Test - Teacher/Principal Selected	Pre / Post
7866030	SPEECH THRPY: 6-8	Middle	None Required	N/A
7866040	LANG THRPY: 6-8	Middle	None Required	N/A
7866050	OCCU THRPY: 6-8	Middle	None Required	N/A
7900010	THRP INSTR SPT	Middle/High	Pre/Post Test - Teacher/Principal Selected	Pre / Post
7910120	Access English 1	High	FSAA ELA	District
7910125	Access English 2	High	FSAA ELA	District
7910130	Access English 3	High	Pre/Post Test - Teacher/Principal Selected	Pre / Post
			Pre/Post Test -	
7910135	Access English 4	High	Teacher/Principal Selected	Pre / Post
7912065	Access Geometry	High	FSAA Geometry EOC	District
7912070	ACCESS LIB ARTS MATH	High	Pre/Post Test - Teacher/Principal Selected	Pre / Post

Course Number	Course Name	Level	Associated Exam	Evaluation
			Pre/Post Test -	
7912080	ACCESS ALGEBRA 1A	High	Teacher/Principal Selected	Pre / Post
7912090	ACCESS ALGEBRA 1B	High	FSAA Algebra EOC	District
7915015	ACCESS HOPE 9-12	High	None Required	N/A
7920011	ACCESS CHEMISTRY 1	High	None Required	N/A
7920015	ACCESS BIOLOGY 1	High	FSAA Biology EOC	District
7920020	ACCESS E/S SCI	High	None Required	N/A
7920022	ACCESS PHYSICAL SCI	High	Pre/Post Test - Teacher/Principal Selected	Pre / Post
7920025	ACCESS INTEG SCI 1	High	None Required	N/A
7921015	ACCESS US GOVT	High	None Required	N/A
7921022	ACCESS ECON F IN LIT	High	None Required	N/A
7921025	ACCESS US HIST	High	FSAA US History EOC	District
7921027	Access World History	High	None Required	N/A
7921330	CAR ED: 9-12	High	Pre/Post Test - Teacher/Principal Selected	Pre / Post
7963010	PREP AD LIV	High	None Required	N/A
7963040	SKLS STU DF HARDHEAR	High	None Required	N/A
7963050	SKLS STUS VISUAL IMP	High	None Required	N/A
7963070	U Skls: Soc & Emo 9-12	High	Pre/Post Test - Teacher/Principal Selected	Pre / Post
7963080	LRNG STRATEGIES	High	Pre/Post Test - Teacher/Principal Selected	Pre / Post
7963090	SKLS STUS GIFTED	High	Pre/Post Test - Teacher/Principal Selected	Pre / Post
7963130	U SKLS	High	None Required	N/A
7963140	SELF-DETERMINATION	High	None Required	N/A
7963150	U SKLS: COMMUNI 9-12	High	None Required	N/A
7963160	U SKLS: IND FUN 9-12	High	None Required	N/A
7965010	MTH STUS GIFTED	High	None Required	N/A
7965040	STUDIES STUS GIFTED	High	Pre/Post Test - Teacher/Principal Selected	Pre / Post
7966040	LANG THERAPY	High	None Required	N/A
7967010	ACCESS VIS/PERF ARTS	High	None Required	N/A
7967015	ACCESS DRAWING 1	High	None Required	N/A
7967025	ACCESS 2D STUDIO	High	None Required	N/A
7980040	PREP FOR ENTREP/EMP	High	None Required	N/A
7980110	CAR PREP: 9-12	High	Pre/Post Test - Teacher/Principal Selected	Pre / Post
7980120	CAR EXPERIENCES: 9-12	High	Pre/Post Test - Teacher/Principal Selected	Pre / Post
8000400	OR TO CAREER CLUST	High	None Required	N/A

Course Number	Course Name	Level	Associated Exam	Evaluation
8004210	INTRO TO EQUESTRIAN	High	Pre/Post Test - Teacher/Principal Selected	Pre / Post
8021100	INTRO TO AG,FOOD,NR	Middle	Pre/Post Test - Teacher/Principal Selected	Pre / Post
8021300	FUND OF AG SYSTEMS	High	Pre/Post Test - Teacher/Principal Selected	Pre / Post
8100120	INTROD TO AGSCI	High	Pre/Post Test - Teacher/Principal Selected	Pre / Post
8100210	EX OF AGRISCI	High	Pre/Post Test - Teacher/Principal Selected	Pre / Post
8100310	ORIEN TO AGSCI	Middle	Pre/Post Test - Teacher/Principal Selected	Pre / Post
8106210	ANIM SCI & SERS 2	High	Pre/Post Test - Teacher/Principal Selected	Pre / Post
8106220	ANIM SCI & SERS 3	High	Pre/Post Test - Teacher/Principal Selected	Pre / Post
8106230	ANIM SCI & SERS 4	High	Pre/Post Test - Teacher/Principal Selected	Pre / Post
8106240	ANIM SCI & SERS 5	High	Pre/Post Test - Teacher/Principal Selected	Pre / Post
8106810	AGRISCI FOUND 1	High	Pre/Post Test - Teacher/Principal Selected	Pre / Post
8111510	VET ASSIST 1	High	Pre/Post Test - Teacher/Principal Selected	Pre / Post
8111520	VET ASSIST 4	High	Pre/Post Test - Teacher/Principal Selected	Pre / Post
8111530	VET ASSIST 5	High	Pre/Post Test - Teacher/Principal Selected	Pre / Post
8111540	VET ASSIST 2	High	Pre/Post Test - Teacher/Principal Selected	Pre / Post
8111550	VET ASSIST 3	High	Pre/Post Test - Teacher/Principal Selected	Pre / Post
8121510	INTROD HORT 2	High	Pre/Post Test - Teacher/Principal Selected	Pre / Post
8121520	HORT SCI 3	High	Pre/Post Test - Teacher/Principal Selected	Pre / Post
8129210	FOOD SCI APPL 2	High	Pre/Post Test - Teacher/Principal Selected	Pre / Post
8129220	FOOD SCI APPL 3	High	Pre/Post Test - Teacher/Principal Selected	Pre / Post
8200120	Business Leadership Skills	High	Pre/Post Test - Teacher/Principal Selected	Pre / Post

Course Number	Course Name	Level	Associated Exam	Evaluation
8200130	BUS KEY & CAR PLAN	High	Pre/Post Test - Teacher/Principal Selected	Pre / Post
8200210	CPTR APPL BUSINESS 2	High	Pre/Post Test - Teacher/Principal Selected	Pre / Post
8200211	CPTR APPL BUSINESS 3	High	Pre/Post Test - Teacher/Principal Selected	Pre / Post
8200212	CPTR APPL BUSINESS 4	Middle	Pre/Post Test - Teacher/Principal Selected	Pre / Post
8200220	CPTR APPL BUS 1 & CP	High	Pre/Post Test - Teacher/Principal Selected	Pre / Post
8200520	CPTR APPL BUS 1	High	Pre/Post Test - Teacher/Principal Selected	Pre / Post
8201210	DIG MEDIA/MM FOUND 1	High	Pre/Post Test - Teacher/Principal Selected	Pre / Post
8201220	DIG MEDIA/MM FOUND 2	High	Pre/Post Test - Teacher/Principal Selected	Pre / Post
8201230	DIG MEDIA/MM FOUND 3	High	Pre/Post Test - Teacher/Principal Selected	Pre / Post
8201250	DIG MEDIA/MM FOUND 5	High	Pre/Post Test - Teacher/Principal Selected	Pre / Post
8201260	DIG MEDIA/MM FOUND 6	High	Pre/Post Test - Teacher/Principal Selected	Pre / Post
8201410	DIGITAL VIDEO TECH 1	High	Pre/Post Test - Teacher/Principal Selected	Pre / Post
8201420	DIGITAL VIDEO TECH 2	High	Pre/Post Test - Teacher/Principal Selected	Pre / Post
8201430	DIGITAL VIDEO TECH 3	High	Pre/Post Test - Teacher/Principal Selected	Pre / Post
8201440	DIGITAL VIDEO TECH 4	High	Pre/Post Test - Teacher/Principal Selected	Pre / Post
8201610	Digital Media/Multimedia Web Production	High	Pre/Post Test - Teacher/Principal Selected	Pre / Post
8201620	Digital Media/Multimedia Motion Graphics Production	High	Pre/Post Test - Teacher/Principal Selected	Pre / Post
8203000	FDNS OF JOURNALISM	High	Pre/Post Test - Teacher/Principal Selected	Pre / Post
8203001	PHOTOJOURNALISM	High	Pre/Post Test - Teacher/Principal Selected	Pre / Post

Course Number	Course Name	Level	Associated Exam	Evaluation	
8203310	ACCT APPL 1	High	Pre/Post Test - Teacher/Principal Selected	Pre / Post	
8203320	ACCT APPL 2	High	Pre/Post Test - Teacher/Principal Selected	Pre / Post	
8203330	ACCT APPL 3	High	Pre/Post Test - Teacher/Principal Selected	Pre / Post	
8207310	Digital Information Technology	High	Pre/Post Test - Teacher/Principal Selected	Pre / Post	
8208110	GAME & SIM FOUND	High	Pre/Post Test - Teacher/Principal Selected	Pre / Post	
8208120	GAME & SIM DSN	High	Pre/Post Test - Teacher/Principal Selected	Pre / Post	
8208330	GAME & SIM PGM	High	Pre/Post Test - Teacher/Principal Selected	Pre / Post	
8208340	MULTI-USER GAME&SIM	High	Pre/Post Test - Teacher/Principal Selected	Pre / Post	
8208400	GAME/SIM/ANI ADV APP	High	Pre/Post Test - Teacher/Principal Selected	Pre / Post	
8209510	DIGITAL DESIGN 1	High	Pre/Post Test - Teacher/Principal Selected	Pre / Post	
8209520	DIGITAL DESIGN 2	High	Pre/Post Test - Teacher/Principal Selected	Pre / Post	
8209530	DIGITAL DESIGN 3	High	Pre/Post Test - Teacher/Principal Selected	Pre / Post	
8209540	DIGITAL DESIGN 4	High	Pre/Post Test - Teacher/Principal Selected	Pre / Post	
8209550	DIGITAL DESIGN 5	High	Pre/Post Test - Teacher/Principal Selected	Pre / Post	
8215120	BUSINESS ENTREP PRIN	High	Pre/Post Test - Teacher/Principal Selected	Pre / Post	
8217110	CUS PROMO LAYOUT DSN	High	Pre/Post Test - Teacher/Principal Selected	Pre / Post	
8217120	PROMO DSN MGMT	High	Pre/Post Test - Teacher/Principal Selected		
8217130	CUS PROMO S&D MGMT	High	Pre/Post Test - Teacher/Principal Selected	Pre / Post	
8300100	DIV ED DIR STUDY	High	Pre/Post Test - Teacher/Principal Selected	Pre / Post	
8300610	RES PROPERTY MGMT 1	High	Pre/Post Test - Teacher/Principal Selected	Pre / Post	
8300620	RES PROPERTY MGMT 2	High	Pre/Post Test - Teacher/Principal Selected	Pre / Post	

Course Number	Course Name	Level	Associated Exam	Evaluation	
	MANAGEMENT AND		Pre/Post Test -		
8301110	HUMAN RESOURCES	High	Teacher/Principal Selected	Pre / Post	
8301120	Business Analysis	High	Pre/Post Test - Teacher/Principal Selected	Pre / Post	
8301610	WORK EXP 1	High	Pre/Post Test - Teacher/Principal Selected	Pre / Post	
8400100	HSE DIR STUDY	High	Pre/Post Test - Teacher/Principal Selected	Pre / Post	
8400320	MEDICAL SKLS SERS	High	Pre/Post Test - Teacher/Principal Selected	Pre / Post	
8401110	APPLD ENG TECH I	High	Pre/Post Test - Teacher/Principal Selected	Pre / Post	
8401120	APPLD ENG TECH II	High	Pre/Post Test - Teacher/Principal Selected	Pre / Post	
8401130	APPLD ENG TECH III	High	Pre/Post Test - Teacher/Principal Selected	Pre / Post	
8405110	EARLY CHILD 1 NEW	High	Pre/Post Test - Teacher/Principal Selected	Pre / Post	
8405120	EARLY CHILD 2 NEW	High	Pre/Post Test - Teacher/Principal Selected	Pre / Post	
8405130	EARLY CHILD 3 NEW	High	Pre/Post Test - Teacher/Principal Selected	Pre / Post	
8405140	EARLY CHILD 4 NEW	High	Pre/Post Test - Teacher/Principal Selected	Pre / Post	
8417100	HEALTH SCIENCE A & P	High	Pre/Post Test - Teacher/Principal Selected	Pre / Post	
8417110	HEALTH SCI FOUND	High	Pre/Post Test - Teacher/Principal Selected Pre /		
8417131	ALLIED HEALTH ASSIS3	High	Pre/Post Test - Teacher/Principal Selected	Pre / Post	
8417201	MED LAB ASSIST 3	High	Pre/Post Test - Teacher/Principal Selected	Pre / Post	
8417202	MED LAB ASSIST 4	High	Pre/Post Test - Teacher/Principal Selected	Pre / Post	
8417211	NURSE AST 3	High	Pre/Post Test - Teacher/Principal Selected	Pre / Post	
8418210	PHARM TECH 1	High	Pre/Post Test - Teacher/Principal Selected	Pre / Post	
8418220	PHARM TECH 2	High	Pre/Post Test - Teacher/Principal Selected	Pre / Post	
8418230	PHARM TECH 3	High	Pre/Post Test - Teacher/Principal Selected	Pre / Post	

Course Number	Course Name	Level	Associated Exam	Evaluation	
8418240	PHARM TECH 4	High	Pre/Post Test - Teacher/Principal Selected	Pre / Post	
8418250	PHARM TECH 5	High	Pre/Post Test - Teacher/Principal Selected	Pre / Post	
8418260	PHARM TECH 6	High	Pre/Post Test - Teacher/Principal Selected	Pre / Post	
8418270	PHARM TECH 7	High	Pre/Post Test - Teacher/Principal Selected	Pre / Post	
8427130	Electrocardiograph Technician 3	High	Pre/Post Test - Teacher/Principal Selected	Pre / Post	
8500100	ED & TRAINING DS	High	Pre/Post Test - Teacher/Principal Selected	Pre / Post	
8500120	PERS & FAM FIN	High	Pre/Post Test - Teacher/Principal Selected	Pre / Post	
8500300	PARENT SKLS	High	Pre/Post Test - Teacher/Principal Selected	Pre / Post	
8500355	NUTRITION & WELLNESS	High	Pre/Post Test - Teacher/Principal Selected	Pre / Post	
8500390	PRIN FOOD PREPR	High	Pre/Post Test - Teacher/Principal Selected	Pre / Post	
8501000	FINANCE DIRECTED ST	High	Pre/Post Test - Teacher/Principal Selected	Pre / Post	
8600020	EXPLO TECH	High	Pre/Post Test - Teacher/Principal Selected	Pre / Post	
8600050	EXPLOR AEROSPACE TEC	High	Pre/Post Test - Teacher/Principal Selected	Pre / Post	
8600052	EX AERO TECH & CP	High	Pre/Post Test - Teacher/Principal Selected	Pre / Post	
8600060	EX ENGINEERING TECH	Middle	Pre/Post Test - Teacher/Principal Selected	Pre / Post	
8600062	EX ENGINEER TECH/CP	Middle	Pre/Post Test - Teacher/Principal Selected Pre / Po		
8600070	EX ROBOTICS TECH	High	Pre/Post Test - Teacher/Principal Selected	Pre / Post	
8600072	EX ROBOTICS TECH/CP	High	Pre/Post Test - Teacher/Principal Selected	Pre / Post	
8600082	EX TECH DSGN & CP	High	Pre/Post Test - Teacher/Principal Selected	Pre / Post	
8600090	EX TECH DSGN TECH	High	Pre/Post Test - Teacher/Principal Selected		
8600091	EX ELECTRONICS TECH	High	Pre/Post Test - Teacher/Principal Selected	Pre / Post	

Course Number	Course Name	Level	Associated Exam	Evaluation	
8600095	EX ELECTRONICS & CP	High	Pre/Post Test - Teacher/Principal Selected	Pre / Post	
8600220	EXPLO TECH & CAR PLA	High	Pre/Post Test - Teacher/Principal Selected	Pre / Post	
8600520	PRIN OF ENGR	High	Pre/Post Test - Teacher/Principal Selected	Pre / Post	
8600530	DIGTIAL ELECT	High	Pre/Post Test - Teacher/Principal Selected	Pre / Post	
8600550	INTROD ENGR DESIGN	High	Pre/Post Test - Teacher/Principal Selected	Pre / Post	
8600590	CIV ENGR & ARCH	High	Pre/Post Test - Teacher/Principal Selected	Pre / Post	
8600620	AERO ENGR	High	Pre/Post Test - Teacher/Principal Selected	Pre / Post	
8600650	ENGR DESIGN & DEV	High	Pre/Post Test - Teacher/Principal Selected	Pre / Post	
8600910	ELECTS TECH 1	High	Pre/Post Test - Teacher/Principal Selected	Pre / Post	
8601900	ADV TECH APPL	High	Pre/Post Test - Teacher/Principal Selected	Pre / Post	
8703110	TECH FOR HOSP & TOUR	High	Pre/Post Test - Teacher/Principal Selected	Pre / Post	
8703120	HOSP & TOUR MKT MGMT	High	Pre/Post Test - Teacher/Principal Selected	Pre / Post	
8703130	HOSP & TOUR ENTRE	High	Pre/Post Test - Teacher/Principal Selected	Pre / Post	
8708110	PRIN BIOMED SCIENCES	High	Pre/Post Test - Teacher/Principal Selected	Pre / Post	
8708120	HUMAN BODY SYSTEMS	High	Pre/Post Test - Teacher/Principal Selected	Pre / Post	
8708130	MED INTERVENTIONS	High	Pre/Post Test - Teacher/Principal Selected	Pre / Post	
8708140	BIOMED INNOVATION	High	Pre/Post Test - Teacher/Principal Selected	Pre / Post	
8715110	AVIATION MAINT GEN 1	High	Pre/Post Test - Teacher/Principal Selected	Pre / Post	
8715120	AVIATION MAINT GEN 2	High	Pre/Post Test - Teacher/Principal Selected	Pre / Post	
8715130	AVIATION MAINT GEN 3	High	Pre/Post Test - Teacher/Principal Selected	Pre / Post	
8720310	BLDG CONST TECH 1	High	Pre/Post Test - Teacher/Principal Selected	Pre / Post	

Course Number	Course Name	Level	Associated Exam	Evaluation	
8720320	BLDG CONST TECH 2	High	Pre/Post Test - Teacher/Principal Selected	Pre / Post	
8720330	BLDG CONST TECH 3	High	Pre/Post Test - Teacher/Principal Selected	Pre / Post	
8720340	BLDG CONST TECH 4	High	Pre/Post Test - Teacher/Principal Selected	Pre / Post	
8720350	BLDG CONST TECH 5	High	Pre/Post Test - Teacher/Principal Selected	Pre / Post	
8722610	MASONRY 1	High	Pre/Post Test - Teacher/Principal Selected	Pre / Post	
8722620	MASONRY 2	High	Pre/Post Test - Teacher/Principal Selected	Pre / Post	
8722630	MASONRY 3	High	Pre/Post Test - Teacher/Principal Selected	Pre / Post	
8722640	MASONRY 4	High	Pre/Post Test - Teacher/Principal Selected	Pre / Post	
8757210	GROOM & SAL SERS 1	High	Pre/Post Test - Teacher/Principal Selected	Pre / Post	
8757310	NAILS SPECT 2	High	Pre/Post Test - Teacher/Principal Selected	Pre / Post	
8757320	NAILS SPECT 3	High	Pre/Post Test - Teacher/Principal Selected	Pre / Post	
8771110	MEDIA PRODUCTION	High	Pre/Post Test - Teacher/Principal Selected	Pre / Post	
8772310	DIG AUD PROD 1	High	Pre/Post Test - Teacher/Principal Selected	Pre / Post	
8772320	DIG AUD PROD 2	High	Pre/Post Test - Teacher/Principal Selected	Pre / Post	
8772330	DIG AUD PROD 3	High	Pre/Post Test - Teacher/Principal Selected	Pre / Post	
8772340	DIG AUD PROD 4	High	Pre/Post Test - Teacher/Principal Selected	Pre / Post	
8800510	CULINARY ARTS 1	High	Pre/Post Test - Teacher/Principal Selected		
8800520	CULINARY ARTS 2	High	Pre/Post Test - Teacher/Principal Selected	Pre / Post	
8800530	CULINARY ARTS 3	High	Pre/Post Test - Teacher/Principal Selected	Pre / Post	
8800540	CULINARY ARTS 4	High	Pre/Post Test - Teacher/Principal Selected	l Pre / Post	
8809200	FUND OF CUL CAREERS	High	Pre/Post Test - Teacher/Principal Selected	Pre / Post	

Course Number	Course Name	Level	Associated Exam	Evaluation	
8809300	FUND OF CUL CAR & CP	High	Pre/Post Test - Teacher/Principal Selected	Pre / Post	
8812000	BUSINESS OWNERSHIP	High	Pre/Post Test - Teacher/Principal Selected	Pre / Post	
8812110	PRIN OF ENTREPRENEUR	High	Pre/Post Test - Teacher/Principal Selected	Pre / Post	
8812120	BUSINESS MGMT & LAW	High	Pre/Post Test - Teacher/Principal Selected	Pre / Post	
8815130	FINANCIAL INTERN	High	Pre/Post Test - Teacher/Principal Selected	Pre / Post	
8815150	BUS COMM & TECH	High	Pre/Post Test - Teacher/Principal Selected	Pre / Post	
8827110	MKT ESSENTIALS	High	Pre/Post Test - Teacher/Principal Selected	Pre / Post	
8827120	MKT APPLICATIONS	High	Pre/Post Test - Teacher/Principal Selected	Pre / Post	
8850110	INTROD TO HOS & TOUR	High	Pre/Post Test - Teacher/Principal Selected	Pre / Post	
8909010	Introduction to the Teaching Profession	High	Pre/Post Test - Teacher/Principal Selected	Pre / Post	
8909020	Human Growth and Development	High	Pre/Post Test - Teacher/Principal Selected	Pre / Post	
8909030	Foundations of Curriculum and Instruction	High	Pre/Post Test - Teacher/Principal Selected	Pre / Post	
8909040	TCHR ASSIST 4	High	Pre/Post Test - Teacher/Principal Selected Pre / I		
8918010	CRIMINAL JUST OPS 1	High	Pre/Post Test - Teacher/Principal Selected	Pre / Post	
8918020	CRIMINAL JUST OPS 2	High	Pre/Post Test - Teacher/Principal Selected Pre / P		
8918030	CRIMINAL JUST OPS 3	High	Pre/Post Test - Teacher/Principal Selected	Pre / Post	
8960350	INTRO HUMAN SERVICES	High	Pre/Post Test - Teacher/Principal Selected Pre / Pos		
8960360	INTRO HUMAN SER/CP	Middle	Pre/Post Test - Teacher/Principal Selected	cted Pre / Post	
8960370	EX FAM & CON SCI	High	Pre/Post Test - Teacher/Principal Selected		
9001100	WEB DEVELOPMENT	High	Pre/Post Test - Teacher/Principal Selected	Pre / Post	

Course Number	Course Name	Level	Associated Exam	Evaluation	
9001110	FOUND OF WEB DESIGN	High	Pre/Post Test - Teacher/Principal Selected	Pre / Post	
9001120	USER INTERFACE DSN	High	Pre/Post Test - Teacher/Principal Selected	Pre / Post	
9001130	WEB SCRIPT FUND	High	Pre/Post Test - Teacher/Principal Selected	Pre / Post	
9001310	IT FUNDAMENTALS	High	Pre/Post Test - Teacher/Principal Selected	Pre / Post	
9001320	CPT & NET SECURITY	High	Pre/Post Test - Teacher/Principal Selected	Pre / Post	
9001330	CYBERSECURITY ESSEN	High	Pre/Post Test - Teacher/Principal Selected	Pre / Post	
9001340	OPERATIONAL CYBERSEC	High	Pre/Post Test - Teacher/Principal Selected	Pre / Post	
9003450	PROG ESSENTIALS	High	Pre/Post Test - Teacher/Principal Selected	Pre / Post	
9007210	FOUND OF PROGRAMMING	High	Pre/Post Test - Teacher/Principal Selected	Pre / Post	
9007610	ADVANCED IT	High	Pre/Post Test - Teacher/Principal Selected	Pre / Post	
9009110	INFO & COMM TECH 1	High	Pre/Post Test - Teacher/Principal Selected	Pre / Post	
9009370	ICT & CAREER PLAN	High	Pre/Post Test - Teacher/Principal Selected	Pre / Post	
9101100	DISP: POL,FIRE, AMB	High	Pre/Post Test - Teacher/Principal Selected	Pre / Post	
9200210	ADV MFG TECH 1	High	Pre/Post Test - Teacher/Principal Selected	Pre / Post	
9410110	FOUND OF ROBOTICS	High	Pre/Post Test - Teacher/Principal Selected	Pre / Post	
9410120	ROBOTIC DESIGN ESS	High	Pre/Post Test - Teacher/Principal Selected Pre / Po		
9410130	ROBOTIC SYSTEMS	High	Pre/Post Test - Teacher/Principal Selected Pre / Pos		
9410140	ROBOTIC APPL CAP	High	Pre/Post Test - Teacher/Principal Selected	Pre / Post	
9504110	AUTO MAINT/LT RPR 1	High	Pre/Post Test - Teacher/Principal Selected	Pre / Post	
9504120	AUTO MAINT/LT RPR 2	High	Pre/Post Test - Teacher/Principal Selected	Pre / Post	
9504130	AUTO MAINT/LT RPR 3	High	Pre/Post Test - Teacher/Principal Selected	Pre / Post	

Course Number	Course Name	Level	Associated Exam	Evaluation
9504140	AUTO MAINT/LT RPR 4	High	Pre/Post Test - Teacher/Principal Selected	Pre / Post
9504150	AUTO MAINT/LT RPR 5	High	Pre/Post Test - Teacher/Principal Selected	Pre / Post

A) EOC Course, Liberal Arts Math, Math for College Readiness, Intensive Reading (11th & 12th), K-3 Math & ELA, and FSSA course teachers (Assessment: State EOC, PERT, FSSA, District EOY or SAT)

- 1) Identify all *non-charter* teachers within district who have a student growth tied to a district model. Utilize both semester- and year-long courses.
- 2) Identify students attached to teacher for survey 2 <u>or</u> survey 3 (union of both groups, not intersection) using the state roster verification file (students must be school-level survey 2/3 match).
- 3) Retrieve prior year and current year assessment scores.
- 4) Remove students without current year assessment scores.
- 5) Remove charter school students (except those from Bellalago, if applicable).
- 6) Calculate the average student scale score for each of the individual assessment and grade level if applicable. Combine courses (prior to calculating averages) if they share the same course description and assessment, e.g., Pre-IB Biology and Biology Honors
- 7) Calculate the standard deviation for each unique assessment.
- Based on the *prior year scores* deemed appropriate for the current course, separate students into five different groups (i.e., L1 students, L2 students, L3 students, L4 students, and L5 students). Students missing prior year scores should be assigned to groups based on other demographic variables (ESE, LY, gifted).
- 9) Calculate the average current year assessment score for each of the five groups.
- 10) Determine which group's average most closely matches the overall average. The corresponding column in the matrix will direct the next calculations.

Example: For U.S. History, the average EOC scale score was calculated to be 408. For the prior year L1 ELA group, the average U.S. History EOC scale score was calculated to be 399. For the prior year L2 ELA group, the average EOC score was 403. For the prior year L3 ELA group, the average EOC score was 407. For the prior year L4 ELA group, the average EOC score was 412. For the prior year L5 ELA group, the average EOC was 419. Because the prior year L3 group (with a score of 407) had the closest score to the overall average (of 408), the corresponding column would be the L3 column.

¹¹⁾ Calculate a predicted assessment score for each student using the rules in the identified column. The row identifies the prior year group to which the student was assigned.

PREDICTED SCORE MATRIX					
		Group N	earest to Cou	rse Mean	
Student's Prior Year Performance Level	Prior Year L1 Group	Prior Year L2 Group	Prior Year L3 Group	Prior Year L4 Group	Prior Year L5 Group
Level 1 Student (or ELL/SWD Student With No Score)	Course Mean	Course Mean - 0.5 S.D.	Course Mean - 1 S.D.	Course Mean -1.5 S.D.	Course Mean -1.5 S.D.
Level 2 Student	Course Mean + 0.5 S.D.	Course Mean	Course Mean - 0.5 S.D.	Course Mean - 1 S.D.	Course Mean -1.5 S.D.
Level 3 Student (or Student with No Score)	Course Mean + 1 S.D.	Course Mean + 0.5 S.D.	Course Mean	Course Mean - 0.5 S.D.	Course Mean - 1 S.D.
Level 4 Student	Course Mean + 1.5 S.D.	Course Mean + 1 S.D.	Course Mean + 0.5 S.D.	Course Mean	Course Mean - 0.5 S.D.
Level 5 Student (or Gifted Student with No Score)	Course Mean + 1.5 S.D.	Course Mean + 1.5 S.D.	Course Mean + 1 S.D.	Course Mean + 0.5 S.D.	Course Mean

12) Calculate the difference between each student's actual scale score and the predicted score.

13) Count the number of students whose actual score was equal to or higher than the predicted score. This is the teacher's numerator. Each student assigned to the teacher per the requirements above counts in the teacher's denominator.

14) Determine rating cut-scores for each course (or course combination). To do this, first calculate the growth percentage for each teacher based on the numerator and denominator determined in step 13 (exclude teachers with 5 or fewer students). Using the growth percentages, order

teachers from lowest to highest. Determine rating cut-scores and ranges for each course (or course combination) by matching this distribution as closely as possible:

U	10% of teachers
NI or U	20% of teachers (cumulatively)
E, NI, or U	85% of teachers (cumulatively)

C) AP Teachers (Assessment: Course AP Exam)

- 1) Identify all teachers in the district who teach AP Courses
- 2) Identify all students attached to each teacher who were on teacher's roster for Survey 3 <u>AND</u> whose marking period in FOCUS is listed as Semester 2 or Full Year. Also, identify all students attached to each teacher who were on teacher's roster for Survey 2 <u>AND</u> whose marking period in FOCUS is listed as Semester 1.
- 3) Obtain AP scores for each student.
- 4) Calculate the percentage of students attached to each teacher who scored a 2 or higher on the AP exam. The students identified in step 2 make up the teacher's denominator.
- 5) Assign each teacher a rating based on the following ranges:

Percent of Students Scoring a L2 or Above	Evaluation Rating
0% - 4%	Unsatisfactory
5% - 24%	Needs Improvement
25% - 64%	Effective
65% - 100%	Highly Effective

D) IB Teachers (Assessment: Course IB Exam)

1) Identify all teachers in the district who teach the following courses where the first 7 digits of the course code are as follows:

Course				F . I	
Number	Course Name	Level	Associated Exam	Evaluation	
114835	IB VISUAL ARTS 3	High	IB Visual Arts HL Exam	District	
300670	IB DANCE 3	High	IB Dance HL Exam	District	
400830	IB THEATRE 3	High	IB Theatre HL Exam	District	
701840	IB FRENCH 5-B	High	IB French SL Exam	District	
701865	IB FRENCH 6	High	IB French HL Exam	District	
708840	IB SPANISH 5-B	High	IB Spanish SL Exam	District	
708865	IB SPANISH 6	High	IB Spanish HL Exam	District	
1001830	IB ENGLISH 4	High	IB English HL Exam	District	
			IB MATH: ANLYS/APPR2 SL		
1201330	IB MATH: ANLYS/APPR2	High	Exam	District	
			IB Math: ANLYS/APPR2 HL		
1201335	IB MATH: ANLYS/APPR3	High	Exam	District	
			IB Math: APPPS/INT 2 SL		
1209305	IB MATH: APPS/INT 2	High	Exam	District	
1300818	IB Music 2	High	IB Music SL	District	
2000810	IB BIO 2	High	IB Bio SL Exam	District	
2000820	IB BIO 3	High	IB Bio HL Exam	District	
2001375	IB ENV SYS & SOC 2	High	IB Env. Syst SL Exam	District	
2003810	IB CHEM 2	High	IB Chem SL Exam	District	
2003820	IB CHEM 3	High	IB Chem HL Exam	District	
2003845	IB PHYSICS 2	High	IB Physics SL Exam	District	
2003850	IB PHYSICS 3	High	IB Physics HL Exam	District	
2102820	IB ECONOMICS 2	High	IB Economics SL Exam	District	
2102830	IB ECONOMICS 3	High	IB Economics HL Exam	District	
2105870	IB PHILOSOPHY 2	High	IB Philosophy SL Exam	District	
2105875	IB Philosophy 3	High	IB Philosophy HL Exam	District	
2106855	IB GLOBAL POLITICS 2	High	IB Global Politics SL Exam	District	
2106860	IB GLOBAL POLITICS 3	High	IB Global Politics Exam	District	
2109805	IB CONTEMP HISTORY 2	High	IB History HL Exam	District	

- Identify all students attached to each teacher who were on teacher's roster for Survey 3 <u>AND</u> Marking Period is listed as Semester 2 or Full Year. Also identify all students attached to each teacher who were on teacher's roster for Survey 2 <u>AND</u> Marking Period is listed as Semester 1.
- 3) Obtain IB scores for each student.
- 4) Calculate the percentage of students attached to each teacher who scored a 2 or higher on the IB exam. The students identified in step 2 make up the teacher's denominator.
- 5) Assign each teacher a rating based on the following ranges:

Percent Meet or Exceed Cut	Evaluation Score
Score	
0% - 4%	Unsatisfactory
5% - 24%	Needs Improvement
25% - 64%	Effective
65% - 100%	Highly Effective

Teacher Selected/Created Pre-Post, Principal Approved Pre-Post Test Details

At present, a classroom teacher who is assigned courses aligned with the Teacher selected/created, Principal approved performance measure, he or she may choose to create his or her own tests within the required criteria in the remainder of this section.

However, per Section 1012.34 (7), Florida Statute (Appendix I), as state and district assessments and student achievement measures become available, instructional employees shall be required to use different measures than those choices listed in this section.

Selecting a Valid and Reliable Pre-Test and Post-Test to Obtain the Student Learning Growth Measure

- The administrator and the classroom teacher who is assigned to a grade level or content area that is NOT assessed on a statewide or districtwide assessment shall agree upon an appropriate content area assessment to measure Student Learning Growth of the students assigned to the classroom teacher.
- School administrators and classroom teachers, as defined in the first paragraph of this subsection, may consult jointly with additional resource staff or peers for recommendations regarding appropriate assessments.

Required Criteria for Selected Assessments

- The selected assessment must:
 - be available for use at a minimum of twice per school year as a pre-test and a post-test, or
 - have student data available for at least two consecutive years.
- The selected assessment may be:
 - a test taken from the district-adopted textbook program materials;
 - a classroom teacher-created test using questions from an item bank from the districtadopted textbook program materials;
 - a classroom teacher-created test using questions from the teacher item bank (e.g., NOT the secure district item bank) from the Local Instructional Improvement System or similar technology.
 - an appropriate standardized test that
 - \checkmark can be administered more than once per school year or
 - ✓ for which student data is available for at least two consecutive years for the same student and content area (e.g., SAT-10, Career & Technical Education Industry Certification Exams, etc.).

- If an instructional employee chooses to create his or her own pre-test or post-test, the administration window of either test shall not exceed four (4) weeks.
- Instructional employees are responsible for their own data analysis of any selected test and should plan for at least two (2) weeks in order to complete data analysis of any selected test.
- The administrator and classroom teacher shall agree upon an appropriate content area assessment that must be a *valid*, *reliable*, and *academically rigorous* measure of student learning growth as defined below.
- The classroom teacher will provide school administration with the pre-test, answer key, student roster and scores within the first nine (9) weeks of school.
- For the final evaluation meeting with the principal, the classroom teacher shall bring:
 - The roster of student baseline/ pre-test and summative/ post-test scores;
 - All related student answer documents; **AND**
 - Copies of the baseline/ pre-test and summative/ post-test used (unless the test is a state or district secured document).
- A district computer program shall combine the Student Learning Growth Value, and other applicable metrics to compute the classroom teacher's final summative evaluation score.
- An opportunity for review, clarification, and if necessary, corrections shall occur no later than the time of the final evaluation meeting with the principal.
- a. Validity

Validity is the extent to which a test measures what it claims to measure. For Florida classroom teachers, content validity means the degree to which a test assesses the state academic standards. Detailed descriptions of the courses and associated standards can be found at the following link.

http://www.cpalms.org/Public/

Just as state assessments used for accountability purposes, all test items must be in multiplechoice format with four (4) answer choices unless a student is eligible for alternate assessments with more appropriate formats.

b. Reliability

Reliability means that a test yields consistent measures when given over time. Assessment research shows that longer tests produce more reliable results than very brief quizzes. The following ranges for the number of questions shall apply strictly to teacher-created tests; however, the ranges are flexible for district assessments, textbook publisher summative assessments, and standardized assessments.

Required Ranges for Number of Questions

\checkmark	Grades K-2,	10-20 questions
\checkmark	Grades 3-5,	25-40 questions
\checkmark	Grades 6-8,	35-50 questions
\checkmark	Grades 9-12,	35-50 questions

c. Academic Rigor

Academic rigor means that a test measures content, applied skills, and critical thinking skills at an appropriate level of difficulty that differentiates it from other content areas and/ or grade levels that precede it in an established curriculum sequence.

Other Criteria

- Best practices for test administration include:
- ✓ Unless there are extenuating circumstances that prevent it, both the pre-test and the post-test shall be administered in the same format (e.g., paper, online);
- ✓ Mixing of testing formats from pre-test to post-test shall be avoided;
- ✓ Unless there are extenuating circumstances that prevent it, the method for administration for both the pre-test and the post-test shall be the same;
- ✓ Students shall be given an opportunity to experience online testing before actual testing for evaluation purposes.
- If a valid and reliable subject area test is not available or is too difficult to develop, then the classroom teacher shall default to using the available district assessment that is most appropriate for their teaching assignment.
- If valid and reliable subject area test results are not available due to any circumstances beyond the classroom teacher's control, then the classroom teacher shall default to using the available results for his or her students of record on the district assessment that is most appropriate for his or her teaching assignment.
- If valid and reliable subject area test results are not available due to any testing irregularities or improprieties, due process shall be enacted. If the employees testing irregularities result in neglect or willful disregard, then the employee's student growth measure will result in a zero (0) and the final summative evaluation will not result in a score of Effective or Highly Effective.
- A default student growth score of a 3 may be applied to an instructor's final evaluation when otherwise no score would be generated (upon review and approval from district designee) for the following reasons:
 - a. The instructor was hired during the third quarter of the school year,
 - b. The instructor was on district approved leave for an extended period of time
 - c. The instructor was administratively assigned for an extended period of time
- The school district administration shall revise these procedures to reflect changes on at least an annual basis.as the Florida Department of Education provides technical assistance and calculation measures for statewide assessments (e.g., Progress Monitoring Assessments, and End of Course Exams).

Calculating the Teacher Selected/Created, Principal Approved Pre-Post Test Model

• The classroom teacher will administer the assessment and collect individual student **baseline scores** (e.g., pre-test).

- The classroom teacher will administer the assessment and collect individual student **summative scores** (e.g., post-test).
- To determine the **Student Growth Measure Denominator**, the classroom teacher will count the number of individual students who have <u>both</u> baseline/ pre-test <u>and</u> summative/ post-test scores.
 - If a student enrolls later or withdraws and misses either the pre-test or the post-test, then the classroom teacher will remove the student from the count in the denominator.
- To determine the **Student Growth Measure Numerator**, the classroom teacher will count the number of individual students whose summative scores are greater than their baseline scores.
 - If a student maintains the same score, then the classroom teacher will NOT count the student in the numerator.
 - \circ In the event the student receives a 100% on the baseline score, the teacher may count the student in the numerator given their post-test or summative score remains the same (100%).
- To compute the **Student Growth Measure Value**, the classroom teacher will divide the numerator in Step 5 by the denominator in Step 4 and multiply the quotient by 100 to convert it to a percentage. The classroom teacher will round up the resulting percentage to the next highest whole number (e.g., 55.45 = 56).
- A sample Student Growth Measure Value computation and points earned appears on the last page of this section.
- A district computer program shall compute the classroom teacher's points earned toward the Teacher selected/created, principal approved pre and post-test Student Learning Growth Value using the following scale:

75% to 100% increase in student scores (e.g., equal to or greater than three-quarters of the classroom teacher's students)	= 4 points
50% to 74% increase in student scores (e.g., equal to or greater than one-half, but less than three quarters, of the classroom teacher's students)	= 3 points
25% to 49% increase in student scores (e.g., equal to or greater than one-quarter, but less than one-half, of the classroom teacher's students)	= 2 points
1% to 24% increase in student scores (e.g., greater than none, but less than one-quarter, of the classroom teacher's students)	= 1 point
0% increase in student scores (e.g., none of the classroom teacher's students)	= 0 points

<u>San</u>	<u>ple Student Lea</u> Samp	rning Growth V le Classroom Te			arned	
Student	Baseline Score	Summative Score	Difference	Counts for Numerator?	Counts for Denominator?	
Student 1	90	100	10	YES	YES	
Student 2	75		N/A	N/A	N/A	
Student 3	20	50	30	YES	YES	
Student 4	80	90	10	YES	YES	
Student 5	75	80	5	YES	YES	
Student 6	70		N/A	N/A	N/A	
Student 7			5	YES	YES	
Student 8		70	N/A	N/A	N/A	
Student 9	95	90	-5	NO	YES	
Student 10	10	60	50	YES	YES	
Student 11		40	N/A	N/A	N/A	
Student 12	100	100	0	YES	YES	
Student 13		60	N/A	N/A	N/A	
Student 14	90	85	-5	NO	YES	
Student 15	35	75	40	YES	YES	
Student 16	55	50	-5	NO	YES	
Student 17	60	80	20	YES	YES	
Student 18	70	85	15	YES	YES	
Student 19	60	80	20	YES	YES	
Student 20	20	65	45	YES	YES	
Total Individual Students Who Increased Their Scores (e.g., "YES")					12	
Total Individual Students with Both Baseline and Summative Scores					15	
Student Learning Growth Value				80%		
Student Learning Growth Value Point(s) Earned					4	

- For any local assessment to be used for the employee evaluation purposes defined in this document, instructional employees shall follow basic test administration and security procedures.
- Instructional employees who administer any local assessments for the employee evaluation purposes defined in this document shall sign the Test Administration and Security Agreement form included in this section. Each district department or school administration shall be responsible for maintaining a record of this form for each employee as appropriate.
- The appropriate test security form to be used is on the following page.

The School District of Osceola County, Florida

Test Administration and Security Agreement for Assessments Used for Employee Evaluation Purposes

Per Florida State Board of Education Rule 6A-10.042, FAC, Sections 1008.22 and 1008.24, Florida Statutes, shall also apply to anyone involved in the administration of any student assessment used for employee evaluation purposes in The School District of Osceola County.

Florida law prohibits activities that may threaten the integrity of the test including, but not limited to, the following examples:

- Revealing or giving students access to tests, individual test items, or test answer keys prior to testing;
- Coaching students during testing or altering or interfering with students' responses during or after testing;
- Explaining or reading test items for students;
- Copying, reproducing, or using in any manner inconsistent with basic test security rules all or any portion of any test booklet;
- Failing to follow basic test security rules for distribution and return of tests as directed;
- Failing to account for all test materials before, during, and after testing;
- Causing student achievement to be inaccurately measured or reported;
- Failing to follow test administration directions;
- Participating in, directing, aiding, counseling, assisting in, or encouraging any of the acts prohibited in state law or district policy regarding testing or any additional activity which could result in the inaccurate measurement or reporting of the students'/ examinees' achievement; or
- Failing to report test administration violations, test security violations, or any additional activity which could result in the inaccurate measurement or reporting of the students'/ examinees' achievement.

If any of the above examples are allowable accommodations for students with current IEPs, Section 504 plans, or ELL plans, test administrators are permitted to provide the accommodation(s) per district procedures.

The security of all test materials must be maintained before, during, and after the test administration. After any administration, initial OR make-up, the teacher must place and secure test materials in locked storage.

Inappropriate actions by district or school employees will result in further investigation and possible loss of teaching certification.

I have received adequate training regarding the administration of the assessment to be used for employee evaluation purposes and have read the Florida Test Security Statute, State Board of Education Rule, and the essential information and instructions for the assessment. I agree to administer the assessment according to these procedures.

Further, I will not reveal or disclose any information about the test items or engage in any acts that would violate the security of the assessment to be used for employee evaluation purposes and/ or that would cause student achievement to be inaccurately represented.

Appendix D – Summative Evaluation Forms

Teacher	Т	valuator: est Admin	Evaluation Category: Category III		Pe Au 28	soonvallen		e Submitted: 10, 2019		
Learner UUID 0000001		uildings: est School	I							
			Fina	al Score:	2.63 - E	ffective				
Ir	nstructio	nal Prac	tice	65.0%	, 0	Student Growth	Modi	fied 35.0%		
		2.43				3.0				
	Needs	Improve	ment			Effecti	ve			
Observatior Manually	is used in Obs.	n this Ev	valuatio Finished		Form			Observer		
Added	Туре				-					
No	Standard	Formal	Oct 24, 2 AM	2018 9:30:18	Marzano F Model	ocused Teacher Evalua	Test Admin			
No	Standard	Focused	Dec 18, 2 PM	2018 1:35:26	Marzano F Model	ocused Teacher Evalua	Practice AP			
No	Standard	Focused	Mar 4, 2019		Marzano Focused Teacher Evaluation		Test Admin			
No	Standard	Formal	Mar 7, 20	Mar 7, 2019		Marzano Focused Teacher Evaluation Model		Test Admin		
No	Standard	Focused			Marzano Focused Teacher Evaluation Model		ation	Test Admin		
- inal Score	Scale	1	1		1			Range: 0.0 - 4.0		
Label Highly Effective		fective	Effective		Needs Improvement	U	nsatisfactory			
Details	;	3.5 - 4		2.0 - 3		1.5 - 1.99		0.0 - 1.49		
nstructiona			- Need	ds Improv	ement	Weigł	nt: 65.0%	6 Range: 0.0 - 4.0		
Label		Highly Ef			ctive	· · ·		Unsatisfactory		
	.	3.5 - 4.0 2.		2.5 - 3	· 3.49 1.5 - 2.49			0.0 - 1.49		
Details										

Growth Plan

Weight: 10.0%

 Target Elements
 Growth Score

 Helping Students Engage in Cognitively Complex Tasks
 1.0 - Unsatisfactory

Overall Evaluation Comments

Comments

Approval and Notifications

Signatures Needs Attention

This evaluation was finished by **Test Admin** on **May 10**, **2019 8:48:44 AM**. **Practice HS 1 Teacher** has not acknowledged this evaluation.

Additional Acknowledgment

Test Admin acknowledged the Instructional Practice rating on May 10, 2019 8:48:44 AM. Practice HS 1 Teacher has not yet acknowledged the Instructional Practice rating.

Test Admin acknowledged the Final Score rating on May 10, 2019 8:48:44 AM. Practice HS 1 Teacher has not yet acknowledged the Final Score rating.

Evaluator Signature:

Date:

Learner Signature:

Date:

Appendix E – Glossary of Key Instructional Employees' Evaluation System Terms

<u>Achievement Gap</u> - Any significant and persistent disparity in academic performance or educational attainment between different groups of students.

<u>Category 1 Teacher</u> – Annual instructional position hired within the first three years of employment as a teacher (which shall be counted from the most recent hire date) with the School District of Osceola County. (Contract Status PP, A0, A1, A201, 01, 02)

<u>Category 2A Teacher</u> – Annual instructional position with greater than three completed years of employment as a teacher (which shall be counted from the most recent hire date) with the School District of Osceola County. (Contract Status A3, A4, A5, A6, A7 03, etc.)

<u>**Category 2 Teacher**</u> – Employed instructional position with a contract status of Professional Service Contract (PSC) or Continuing Contract (CC) with the School District of Osceola County.

Desired Effect – The intended result of the teacher's instructional strategy upon student learning

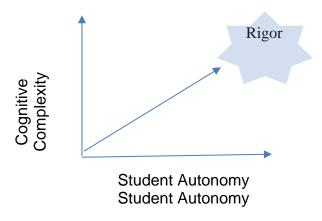
Essential Standards – Identified Florida State Standard that serves as a foundation of learning for which the students must master for that course.

Learning Goal – The Essential Standard written as a student friendly 'I can' statement.

Learning Target (s) – Necessary skills representing a progression of learning to reach needed mastery of the full intent of the Learning Goal (Essential Standard).

<u>Rigor</u> –

- 1. In general, the level of the academic skills and independent learning that a teacher's lesson requires from students
- 2. More specifically, the level of cognitive complexity and student autonomy that results from the teacher's instructional practice and its direct effect upon each student's engagement and learning.



- <u>Cognitive Complexity</u> The level of cognitive demand that is required of the student in order to master specific academic standards
- <u>Student Autonomy</u> The level in which the demands of a lesson require the student to be actively involved in his or her own learning while reliant on the teacher with regulated support as a resource and interventionist to encourage productive struggle

<u>Monitoring</u> – The method by which a teacher checks on an ongoing basis whether students have reached the desired effect of the instructional strategy and achieved progress towards the standards-based learning target in order to provide feedback and adjust instruction as needed.

<u>**Performance Scale**</u> – A continuum that articulates learning targets relative to a specific learning goal.